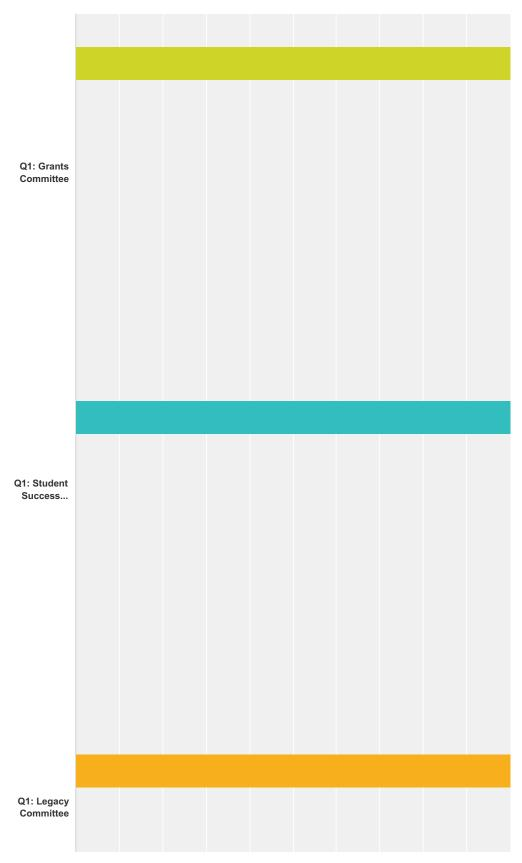
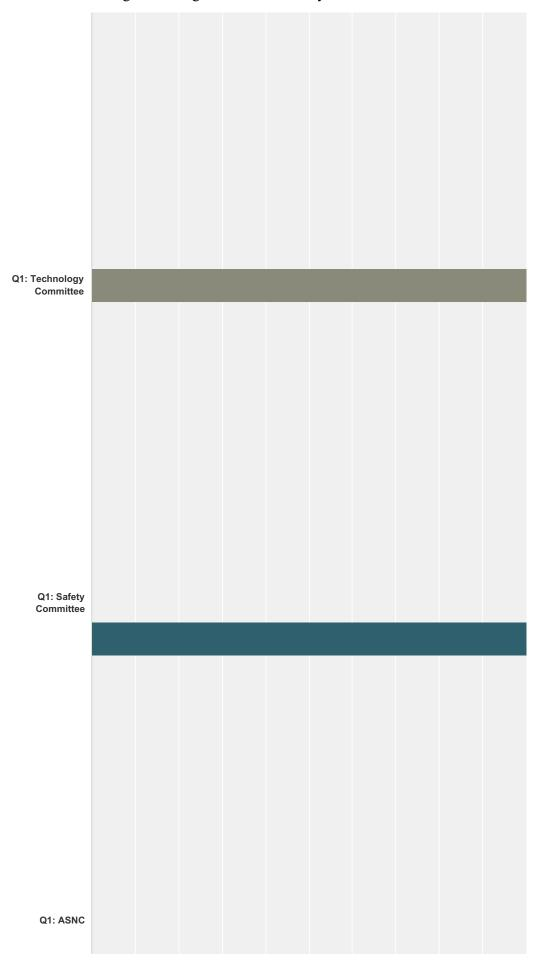
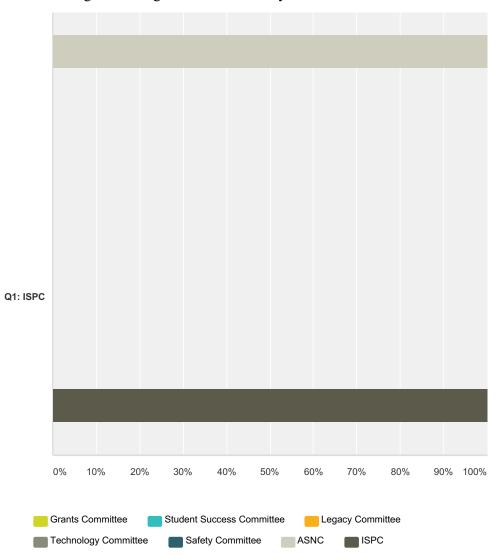
Q1 Which committee are you evaluating today using this survey?

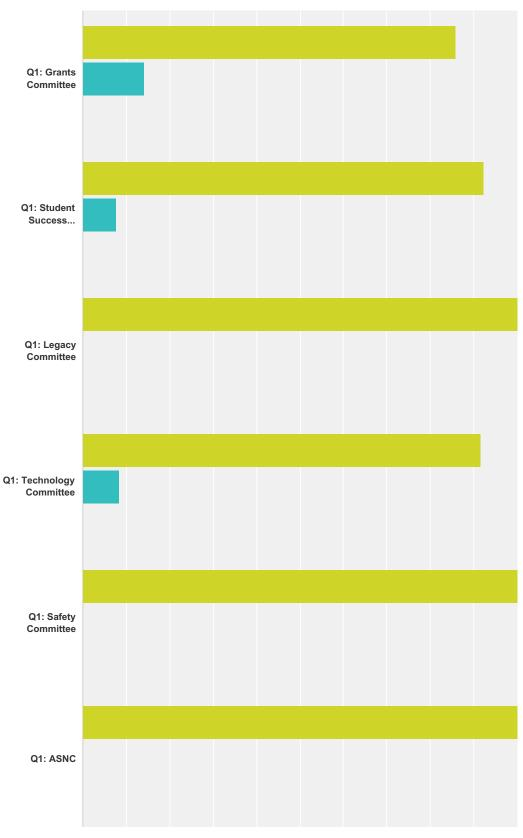


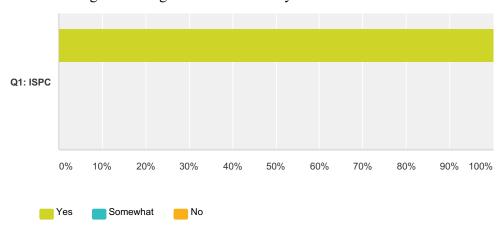




	Grants Committee	Student Success Committee	Legacy Committee	Technology Committee	Safety Committee	ASNC	ISPC	Total
Q1: Grants Committee	100.00%	0.00%	0.00%	0.00%	0.00%	0.00%	0.00%	9.59%
	7	0	0	0	0	0	0	7
Q1: Student Success	0.00%	100.00%	0.00%	0.00%	0.00%	0.00%	0.00%	17.81%
Committee	0	13	0	0	0	0	0	13
Q1: Legacy Committee	0.00%	0.00%	100.00%	0.00%	0.00%	0.00%	0.00%	15.07%
	0	0	11	0	0	0	0	11
Q1:	0.00%	0.00%	0.00%	100.00%	0.00%	0.00%	0.00%	16.44%
Technology Committee	0	0	0	12	0	0	0	1.
Q1: Safety Committee	0.00%	0.00%	0.00%	0.00%	100.00%	0.00%	0.00%	9.59%
	0	0	0	0	7	0	0	
Q1: ASNC	0.00%	0.00%	0.00%	0.00%	0.00%	100.00%	0.00%	12.33%
	0	0	0	0	0	9	0	!
Q1: ISPC	0.00%	0.00%	0.00%	0.00%	0.00%	0.00%	100.00%	19.18%
	0	0	0	0	0	0	14	1
Total Respondents	7	13	11	12	7	9	14	7

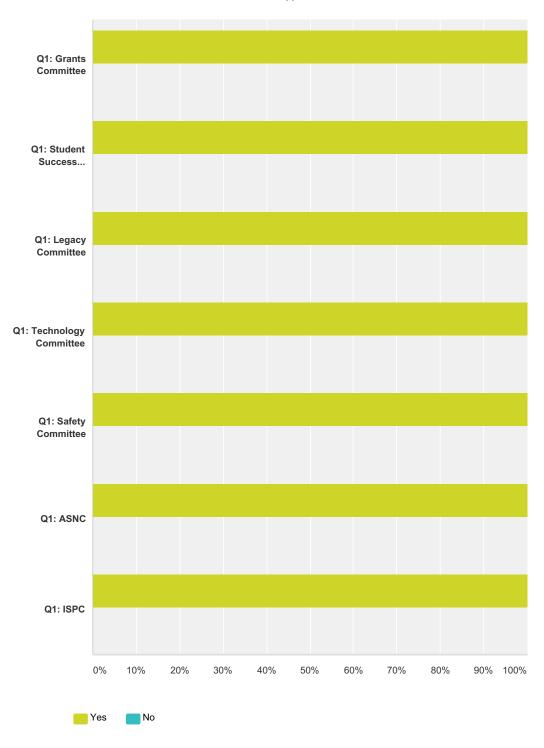
Q2 Do you feel you have a clear understanding of the structure and purpose of this committee?





	Yes		Somewhat	No	Total
Q1: Grants Committee		85.71%	14.29%	0.00%	9.59%
		6	1	0	7
Q1: Student Success Committee		92.31%	7.69%	0.00%	17.81%
		12	1	0	13
Q1: Legacy Committee		100.00%	0.00%	0.00%	15.07%
		11	0	0	11
Q1: Technology Committee		91.67% 11	8.33%	0.00%	16.44%
Q1: Safety Committee		100.00% 7	0.00%	0.00%	9.59%
04 4000					
Q1: ASNC		100.00% 9	0.00%	0.00%	12.33% 9
Q1: ISPC		100.00%	0.00%	0.00%	19.18%
41.161.6		14	0.0070	0.00%	14
Total Respondents	70		3	0	73
		Additional Co	omments		Total
Q1: Grants Committee				0	0
Q1: Student Success Committee				0	0
Q1: Legacy Committee				1	1
Q1: Technology Committee				0	0
Q1: Safety Committee				0	0
Q1: ASNC				0	0
Q1: ISPC				0	0

Q3 Are agendas and minutes provided electronically prior to the committee meetings?

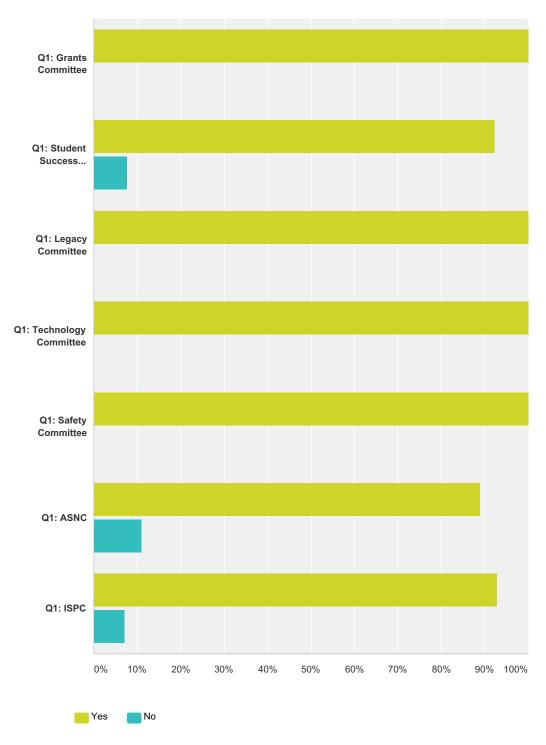


	Yes	No	Total
Q1: Grants Committee	100.00%	0.00%	9.59%
	7	0	7

Q1: Student Success Committee	100.00%	0.00%	17.8
	13	0	
Q1: Legacy Committee	100.00%	0.00%	15.0
	11	0	
Q1: Technology Committee	100.00%	0.00%	16.4
	12	0	
Q1: Safety Committee	100.00%	0.00%	9.5
	7	0	
Q1: ASNC	100.00%	0.00%	12.3
	9	0	
Q1: ISPC	100.00%	0.00%	19.1
	14	0	
Total Respondents	73	0	

Q4 Are the agenda items usually completed within the meeting time?



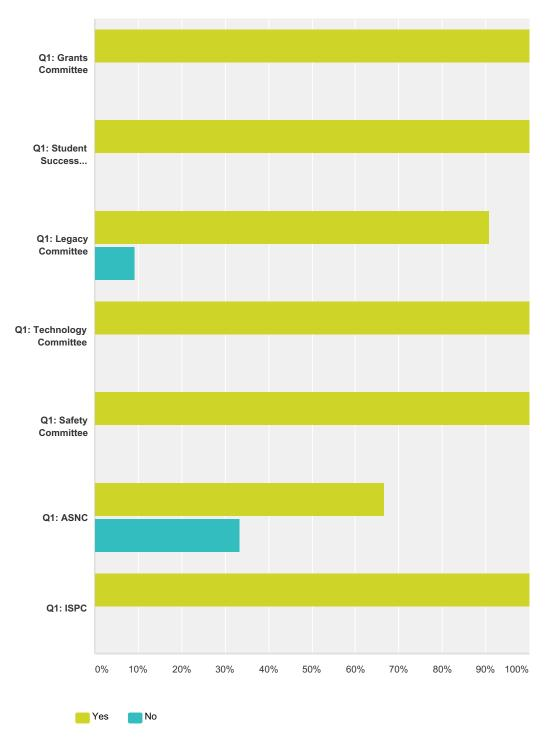


	Yes	No	Total
Q1: Grants Committee	100.00%	0.00%	9.72%
	7	0	7

Q1: Student Success Committee	92.31%	7.69%	18.00
	12	1	
Q1: Legacy Committee	100.00%	0.00%	15.2
	11	0	
Q1: Technology Committee	100.00%	0.00%	16.6
	12	0	
Q1: Safety Committee	100.00%	0.00%	8.3
	6	0	
Q1: ASNC	88.89%	11.11%	12.5
	8	1	
Q1: ISPC	92.86%	7.14%	19.4
	13	1	
Total Respondents	69	3	

Q5 Are committee members given adequate information to make informed recommendations and decisions?

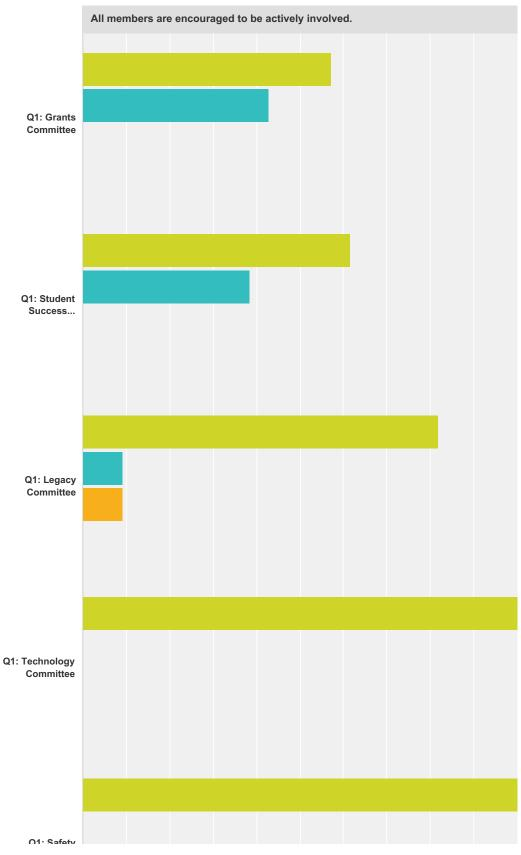


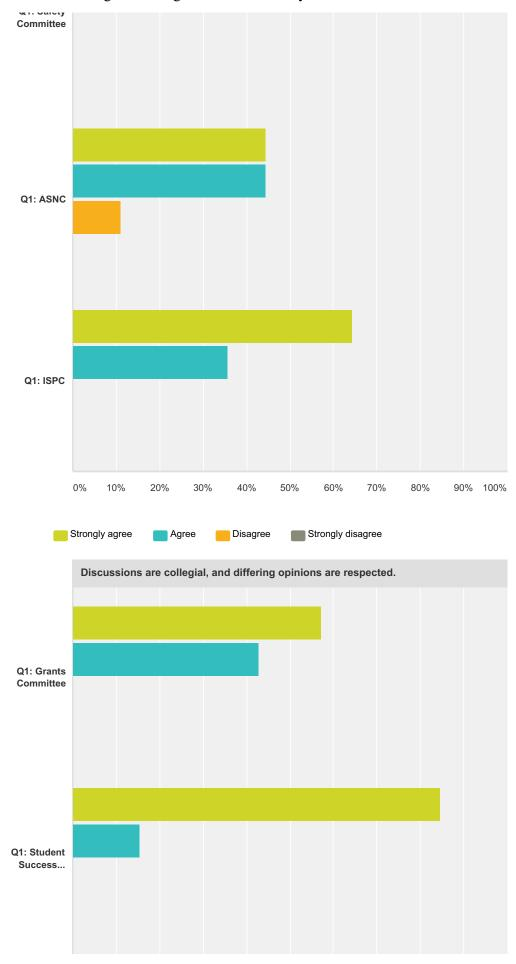


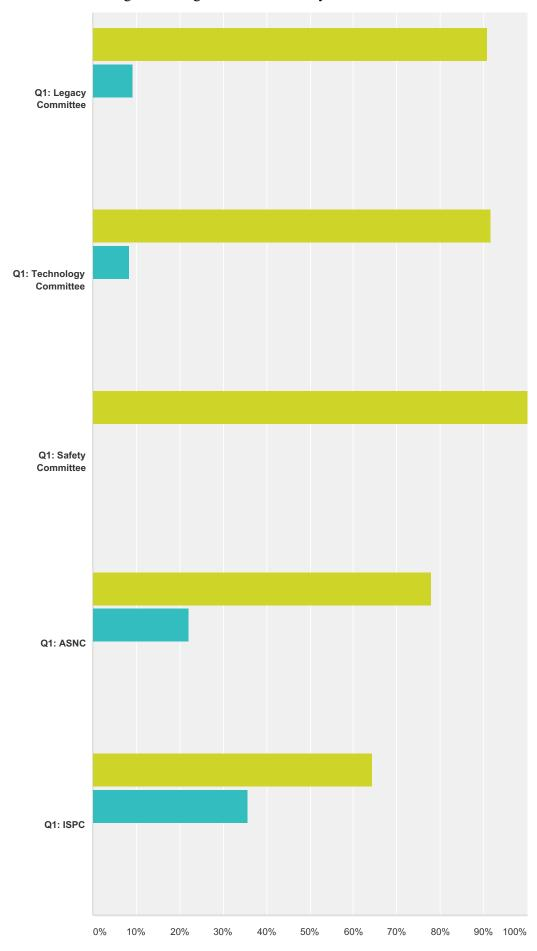
	Yes	No	Total
Q1: Grants Committee	100.00%	0.00%	9.59%
	7	0	7

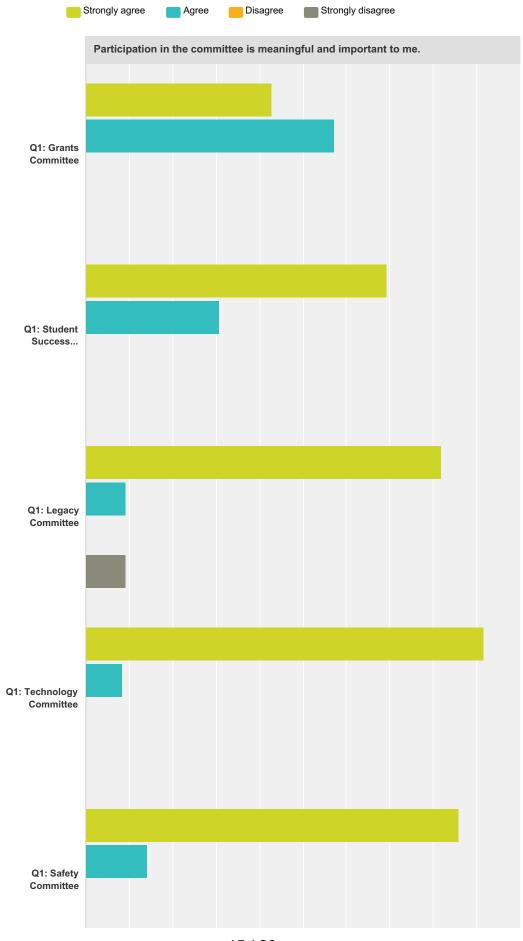
Q1: Student Success Committee	100.00%	0.00%	17.8
	13	0	
Q1: Legacy Committee	90.91%	9.09%	15.0
	10	1	
Q1: Technology Committee	100.00%	0.00%	16.4
	12	0	
Q1: Safety Committee	100.00%	0.00%	9.
	7	0	
Q1: ASNC	66.67%	33.33%	12.:
	6	3	
Q1: ISPC	100.00%	0.00%	19.
	14	0	
Total Respondents	69	4	

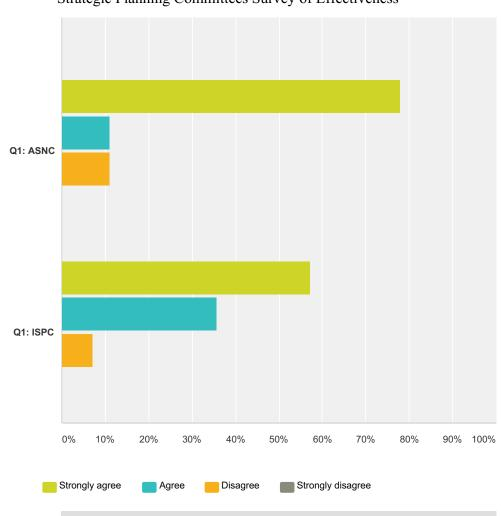
Q6 Please rate your level of agreement with the following statements:

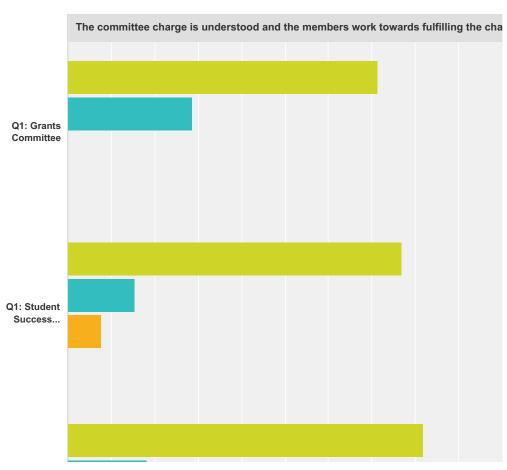


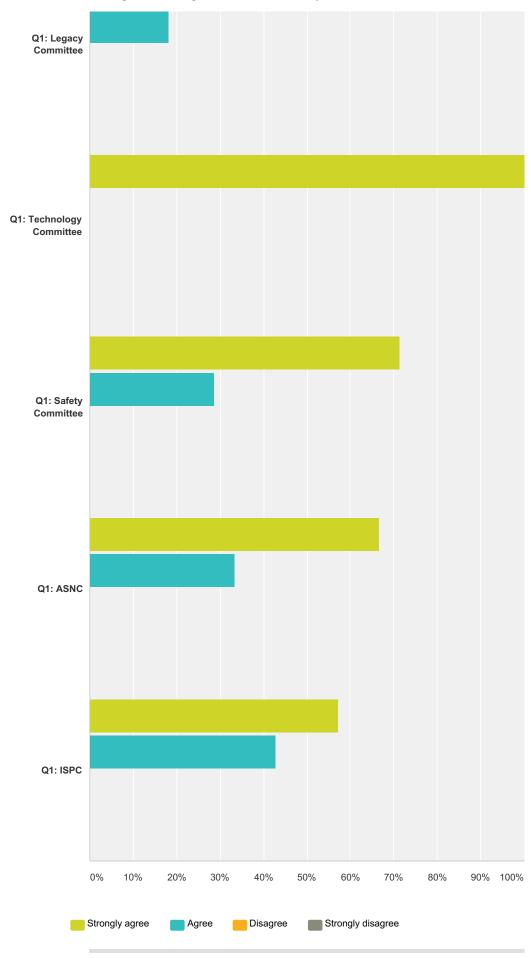


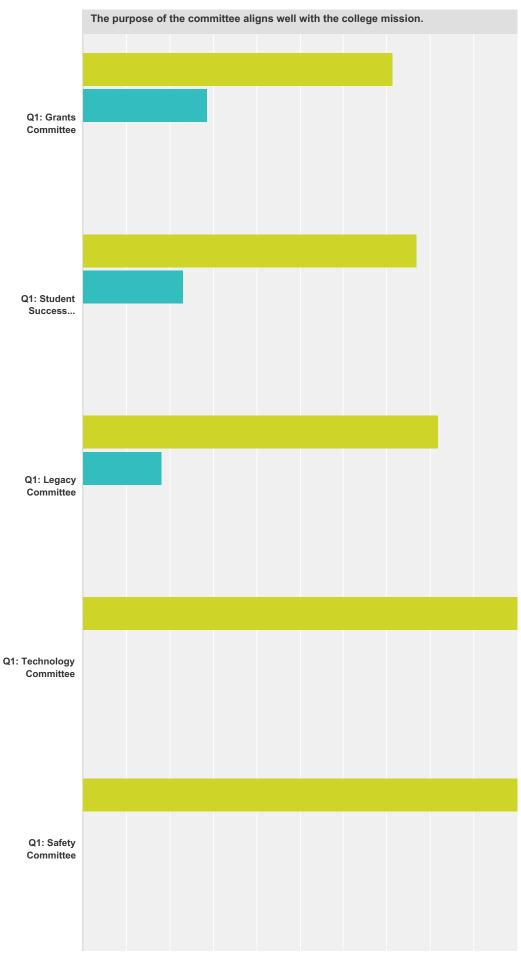


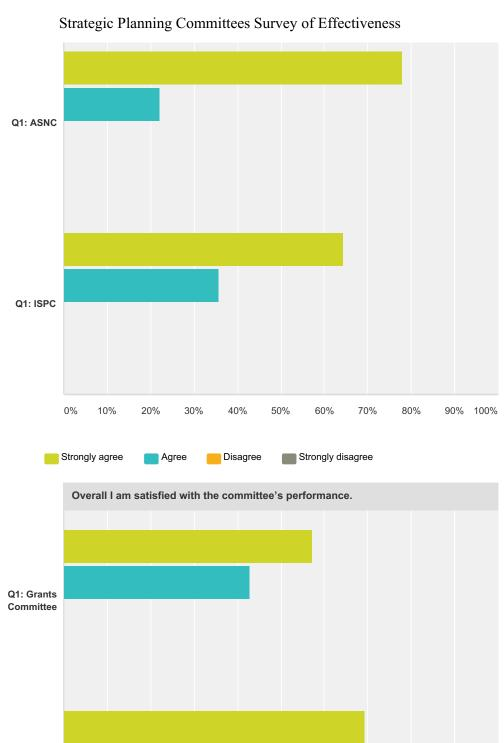


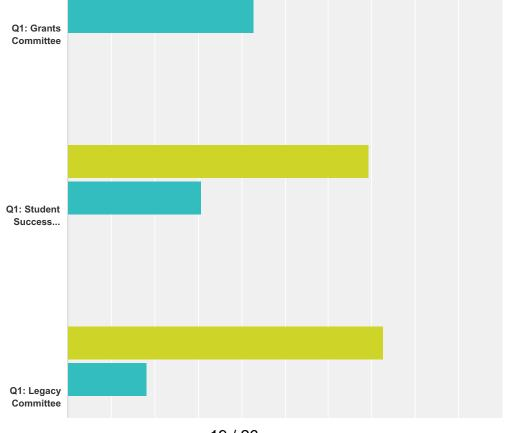


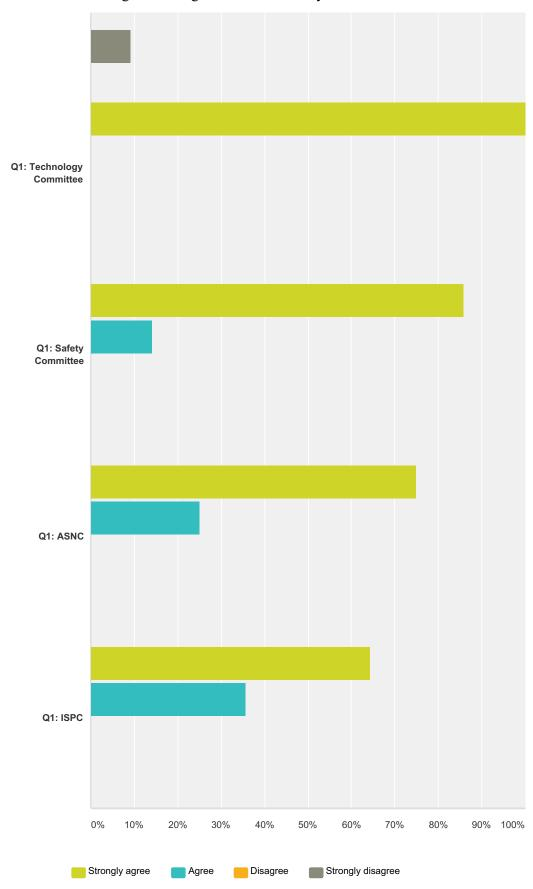










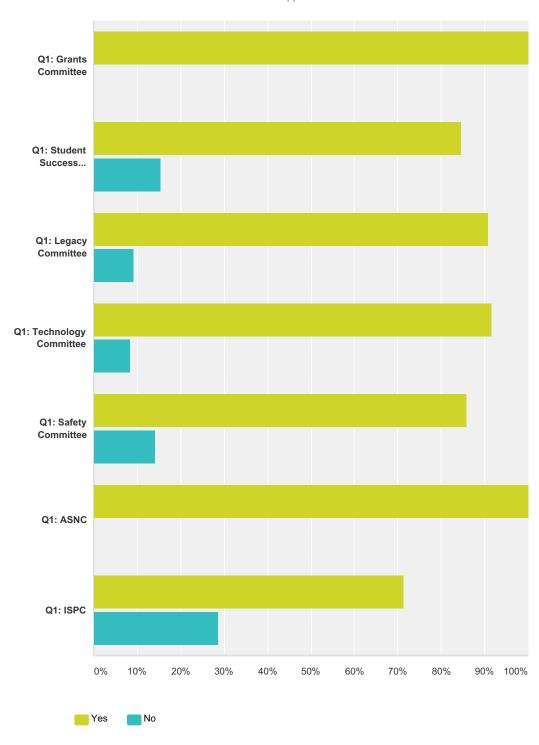


members are encouraged to be actively inv	volved.				
	Strongly agree	Agree	Disagree	Strongly disagree	Total
Q1: Grants Committee	57.14%	42.86%	0.00%	0.00% O	9.5
Q1: Student Success Committee	61.54% 8	38.46% 5	0.00% 0	0.00% O	17.8
Q1: Legacy Committee	81.82% 9	9.09%	9.09%	0.00% O	15.0
Q1: Technology Committee	100.00%	0.00%	0.00%	0.00%	16.4
Q1: Safety Committee	100.00%	0.00%	0.00%	0.00%	9.
Q1: ASNC	44.44%	44.44%	11.11%	0.00%	12.
Q1: ISPC	64.29%	35.71%	0.00%	0.00%	19.
cussions are collegial, and differing opinio					
	Strongly agree	Agree	Disagree	Strongly disagree	Total
Q1: Grants Committee	57.14%	42.86%	0.00%	0.00% 0	9.
Q1: Student Success Committee	84.62%	15.38%	0.00%	0.00% 0	17.
Q1: Legacy Committee	90.91%	9.09%	0.00%	0.00% O	15.
Q1: Technology Committee	91.67%	8.33%	0.00%	0.00%	16.
Q1: Safety Committee	100.00%	0.00%	0.00%	0.00%	9.
Q1: ASNC	77.78%	22.22%	0.00%	0.00%	12.
Q1: ISPC	64.29% 9	35.71%	0.00%	0.00%	19.
rticipation in the committee is meaningful a					
	Strongly agree	Agree	Disagree	Strongly disagree	Total
Q1: Grants Committee	42.86% 3	57.14%	0.00% 0	0.00%	9.
Q1: Student Success Committee	69.23% 9	30.77%	0.00%	0.00%	17.
Q1: Legacy Committee	81.82% 9	9.09%	0.00%	9.09%	15.
Q1: Technology Committee	91.67%	8.33%	0.00%	0.00% O	16.
Q1: Safety Committee	85.71% 6	14.29%	0.00%	0.00% 0	9.
Q1: ASNC	77.78%	11.11%	11.11%	0.00% O	12.
Q1: ISPC	57.14%	35.71% 5	7.14%	0.00%	19.

	Strongly agree	Agree	Disagree	Strongly disagree	Total
Q1: Grants Committee	71.43% 5	28.57%	0.00% 0	0.00%	9
Q1: Student Success Committee	76.92%	15.38%	7.69%	0.00%	17
Q1: Legacy Committee	81.82% 9	18.18%	0.00% 0	0.00% O	15
Q1: Technology Committee	100.00%	0.00% O	0.00% 0	0.00%	16
Q1: Safety Committee	71.43% 5	28.57%	0.00% 0	0.00%	9
Q1: ASNC	66.67%	33.33%	0.00% 0	0.00%	12
Q1: ISPC	57.14% 8	42.86% 6	0.00% 0	0.00%	19
purpose of the committee aligns well with	n the college mission.		ı	I	
	Strongly agree	Agree	Disagree	Strongly disagree	Total
Q1: Grants Committee	71.43% 5	28.57%	0.00% 0	0.00% O	9
Q1: Student Success Committee	76.92% 10	23.08%	0.00% 0	0.00% 0	17
Q1: Legacy Committee	81.82% 9	18.18% 2	0.00% O	0.00% O	15
Q1: Technology Committee	100.00% 12	0.00%	0.00% O	0.00%	16
Q1: Safety Committee	100.00% 7	0.00%	0.00% O	0.00%	Ş
Q1: ASNC	77.78%	22.22%	0.00% O	0.00%	12
Q1: ISPC	64.29% 9	35.71% 5	0.00% O	0.00%	19
rall I am satisfied with the committee's pe	rformance.	'	ı		1
	Strongly agree	Agree	Disagree	Strongly disagree	Total
Q1: Grants Committee	57.14% 4	42.86%	0.00% O	0.00% 0	g
Q1: Student Success Committee	69.23% 9	30.77% 4	0.00% O	0.00% O	17
Q1: Legacy Committee	72.73% 8	18.18% 2	0.00% O	9.09% 1	15
Q1: Technology Committee	100.00% 12	0.00% 0	0.00% 0	0.00% 0	16
Q1: Safety Committee	85.71% 6	14.29%	0.00% 0	0.00% 0	g
Q1: ASNC	75.00% 6	25.00%	0.00% 0	0.00% O	10
Q1: ISPC	64.29 %	35.71% 5	0.00%	0.00%	19

Q7 Do you regularly communicate with the members of the constituent group you represent regarding key items discussed and actions taken during committee meetings?





Yes	No	Total

Q1: Grants Committee	100.00%	0.00%	9.599
	7	0	
Q1: Student Success Committee	84.62%	15.38%	17.81
	11	2	
Q1: Legacy Committee	90.91%	9.09%	15.07
	10	1	
Q1: Technology Committee	91.67%	8.33%	16.44
	11	1	
Q1: Safety Committee	85.71%	14.29%	9.59
	6	1	
Q1: ASNC	100.00%	0.00%	12.33
	9	0	
Q1: ISPC	71.43%	28.57%	19.18
	10	4	
Total Respondents	64	9	

Q8 Is there something that you would recommend to help the committee function more effectively?

	Is there something that you would recommend to help the committee function more effectively?	Total
Q1: Grants Committee	100.00% 2	10.53%
Q1: Student Success Committee	100.00% 4	21.05% 4
Q1: Legacy Committee	100.00% 4	21.05% 4
Q1: Technology Committee	100.00% 2	10.53%
Q1: Safety Committee	100.00% 2	10.53%
Q1: ASNC	100.00% 3	15.79%
Q1: ISPC	100.00% 2	10.53% 2
Total Respondents	19	19

Q9 Please make suggestions on how this evaluation (survey) could be improved:

	Please make suggestions on how this evaluation (survey) could be improved:	Total
Q1: Grants Committee	100.00% 1	9.09 %
Q1: Student Success Committee	100.00% 1	9.09 %
Q1: Legacy Committee	100.00% 3	27.27%
Q1: Technology Committee	100.00% 3	27.27 %
Q1: Safety Committee	0.00% 0	0.00%
Q1: ASNC	100.00% 1	9.09%
Q1: ISPC	100.00%	18.18%
Total Respondents	11	1