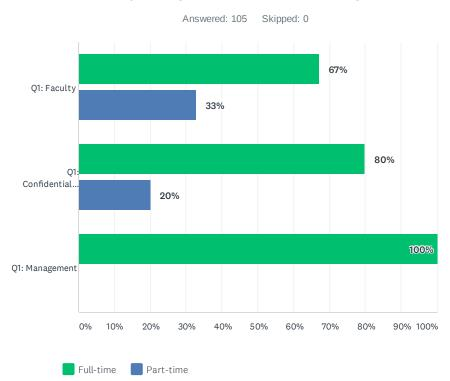
## Q1 Please identify your classification as a Norco College employee:



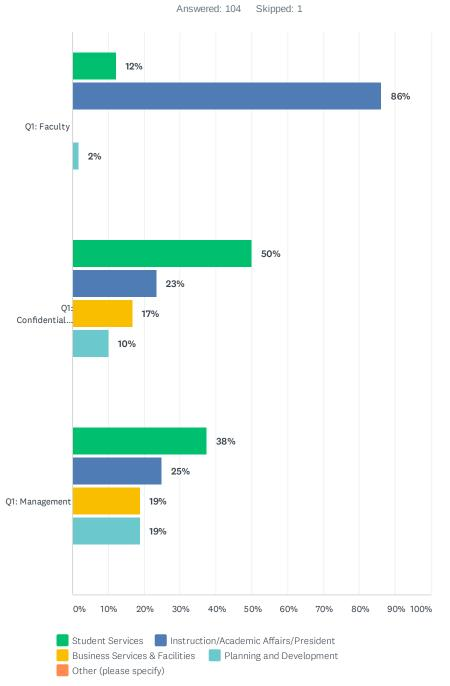
	Q1: FACULTY	Q1: CONFIDENTIALI CLASSIFIED PROFESSIONAL	Q1: MANAGEMENT	TOTAL
Faculty	100%	0%	0%	55%
	58	0	0	58
Confidential/ Classified Professional	0%	100%	0%	29%
	0	30	0	30
Management	0%	0%	100%	16%
	0	0	17	17
Other (please specify)	0% 0	0% 0	0% 0	0%
Total Respondents	58	30	17	105

## Q2 My assignment at Norco College is:



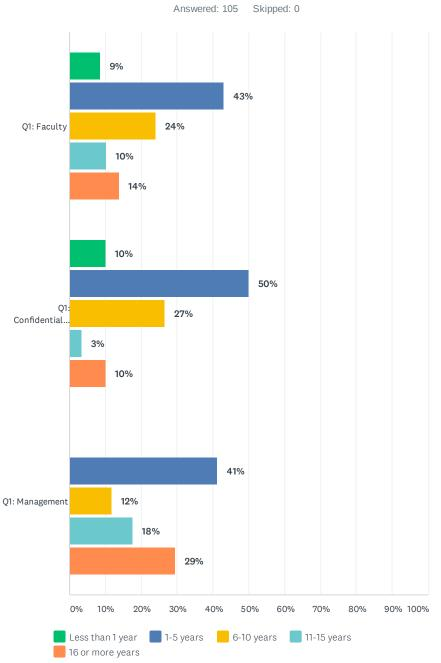
	FULL-TIME	PART-TIME	TOTAL
Q1: Faculty	67% 39	33% 19	55% 58
Q1: Confidential/ Classified Professional	80% 24	20% 6	29% 30
Q1: Management	100% 17	0%	16% 17
Total Respondents	80	25	105

## Q3 The following is my primary responsibility:



	STUDENT SERVICES	INSTRUCTION/ACADEMIC AFFAIRS/PRESIDENT	BUSINESS SERVICES & FACILITIES	PLANNING AND DEVELOPMENT	OTHER (PLEASE SPECIFY)	TOTAL
Q1: Faculty	12%	86%	0%	2%	0%	56%
	7	50	0	1	0	58
Q1: Confidential/	50%	23%	17%	10%	0%	29%
Classified Professional	15	7	5		0	30
Q1: Management	38%	25%	19%	19%	0%	15%
	6	4	3	3	0	16
Total Respondents	28	61	8	7	0	104

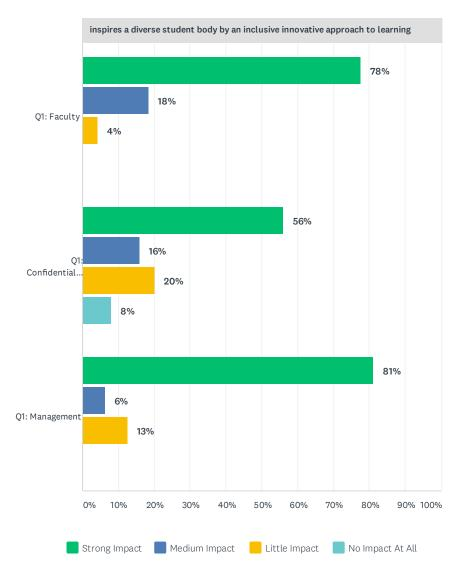
## Q4 How long have you been employed at Norco College?

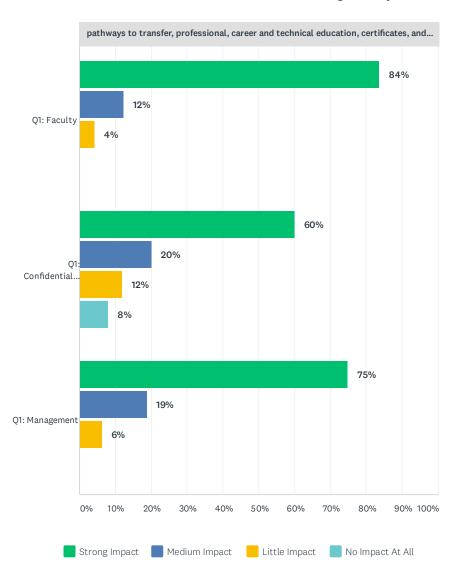


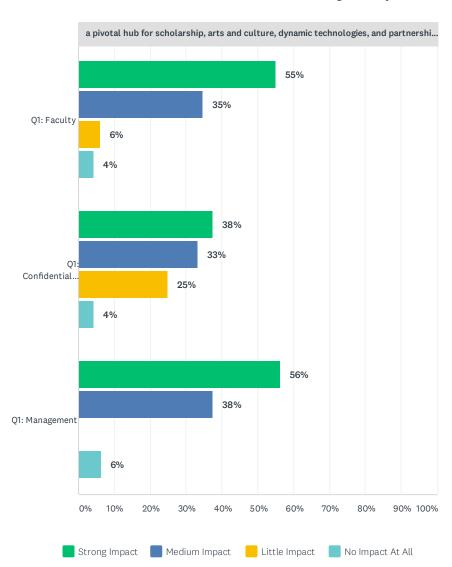
	LESS THAN 1 YEAR	1-5 YEARS	6-10 YEARS	11-15 YEARS	16 OR MORE YEARS	TOTAL
Q1: Faculty	9% 5	43% 25	24% 14	10% 6	14% 8	55% 58
Q1: Confidential/ Classified Professional	10% 3	50% 15	27% 8	3% 1	10%	29% 30
Q1: Management	0% 0	41% 7	12% 2	18%	29% 5	16% 17
Total Respondents	8	47	24	10	16	105

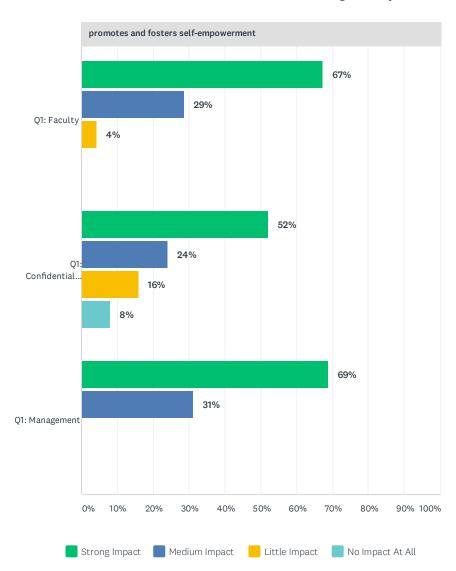
## Q5 Please select the level of impact on the following parts of the college mission made by the program/service in which you work

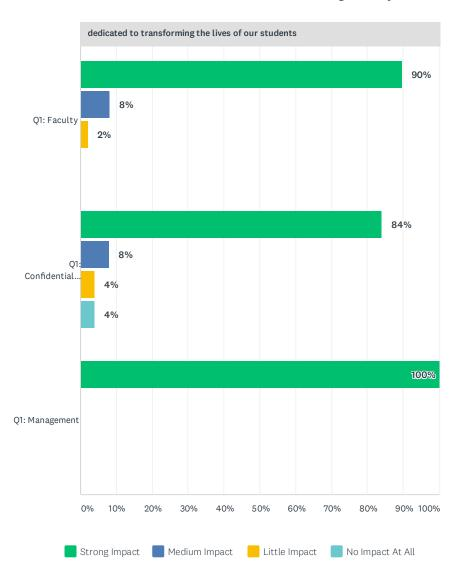


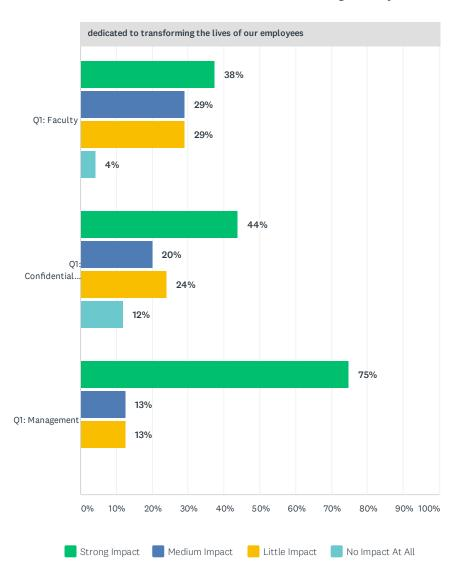


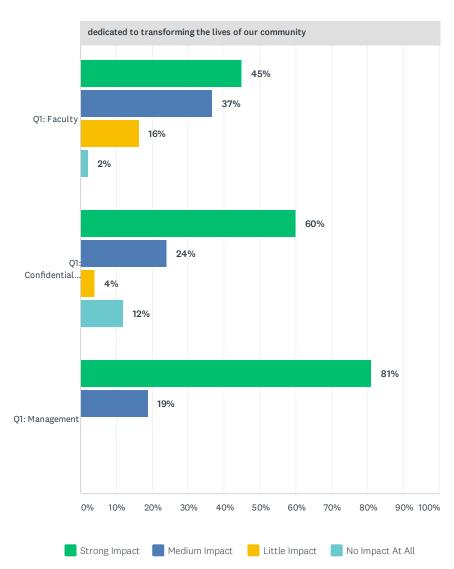












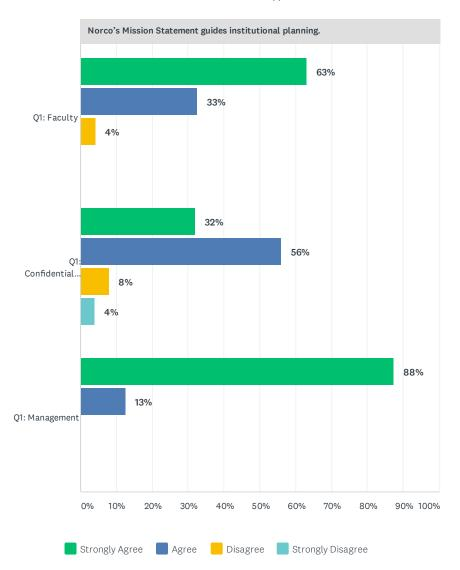
inspires a diverse student body by an	inclusive innovative appro	each to learning				
	STRONG IMPACT	MEDIUM IMPACT	LITTLE IMPACT	NO IMPACT AT ALL	TOTAL	WEIGHTED AVERAGE
Q1: Faculty	78% 38	18% 9	4% 2	0% 0	54% 49	2.73
Q1: Confidential/ Classified Professional	56% 14	16% 4	20% 5	8% 2	28% 25	2.20
Q1: Management	81% 13	6% 1	13%	0%	18% 16	2.69

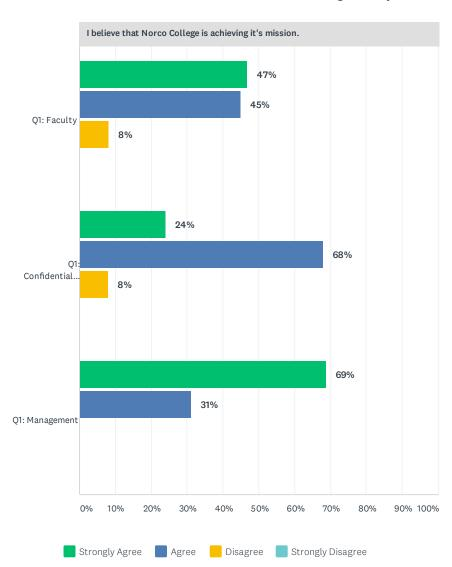
pathways to transfer, professional,	career and technical education	on, certificates, and de	egrees			
	STRONG IMPACT	MEDIUM IMPACT	LITTLE IMPACT	NO IMPACT AT ALL	TOTAL	WEIGHTED AVERAGE
Q1: Faculty	84% 41	12% 6	4% 2	0% 0	54% 49	2.80
Q1: Confidential/ Classified Professional	60% 15	20% 5	12% 3	8% 2	28% 25	2.33
Q1: Management	75% 12	19% 3	6% 1	0% 0	18% 16	2.69

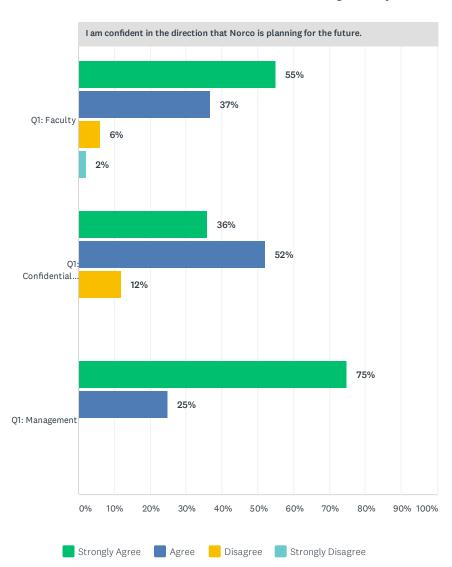
	STRONG IMPACT	MEDIUM IMPACT	LITTLE IMPACT	NO IMPACT AT ALL	TOTAL	WEIGHTED AVERAG
Q1: Faculty	55% 27	35% 17	6% 3	4% 2	54% 49	2.4
Q1: Confidential/ Classified Professional	38%	33%	25% 6	4%	27% 24	2.0
Q1: Management	56%	38%	0%	6%	18% 16	2.4
promotes and fosters self-empowerme	ent					
	STRONG IMPACT	MEDIUM IMPACT	LITTLE IMPACT	NO IMPACT AT ALL	TOTAL	WEIGHTED AVERAG
Q1: Faculty	67% 33	29% 14	4% 2	0% 0	54% 49	2.6
Q1: Confidential/ Classified Professional	52% 13	24% 6	16% 4	8% 2	28% 25	2.2
Q1: Management	69% 11	31% 5	0% 0	0% 0	18% 16	2.6
dedicated to transforming the lives of	our students					
	STRONG IMPACT	MEDIUM IMPACT	LITTLE IMPACT	NO IMPACT AT ALL	TOTAL	WEIGHTED AVERAG
Q1: Faculty	90% 44	8% 4	2% 1	0% 0	54% 49	2.8
Q1: Confidential/ Classified Professional	84% 21	8% 2	4% 1	4% 1	28% 25	2.7
Q1: Management	100% 16	0%	0%	0%	18% 16	3.0
dedicated to transforming the lives of	our employees					
	STRONG IMPACT	MEDIUM IMPACT	LITTLE IMPACT	NO IMPACT AT ALL	TOTAL	WEIGHTED AVERAG
Q1: Faculty	38% 18	29% 14	29% 14	4% 2	53% 48	2.0
Q1: Confidential/ Classified Professional	44% 11	20% 5	24% 6	12% 3	28% 25	1.9
Q1: Management	75% 12	13% 2	13% 2	0% 0	18% 16	2.6
dedicated to transforming the lives of	our community					
	STRONG IMPACT	MEDIUM IMPACT	LITTLE IMPACT	NO IMPACT AT ALL	TOTAL	WEIGHTED AVERAG
Q1: Faculty	45% 22	37% 18	16% 8	2% 1	54% 49	2.2
Q1: Confidential/ Classified Professional	60% 15	24% 6	4% 1	12% 3	28% 25	2.
Q1: Management	81%	19%	0%	0%	18%	

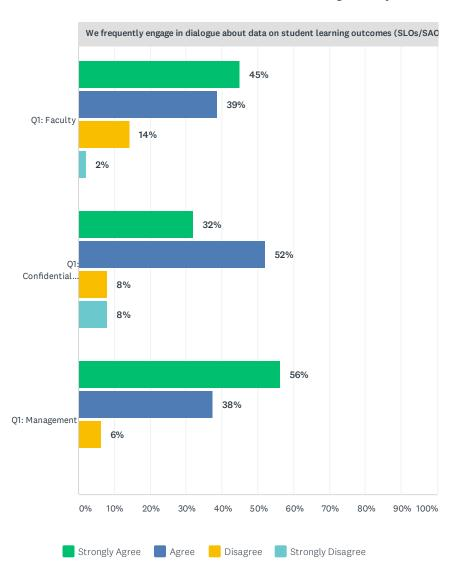
## Q6 Please select your level of agreement with the following statements

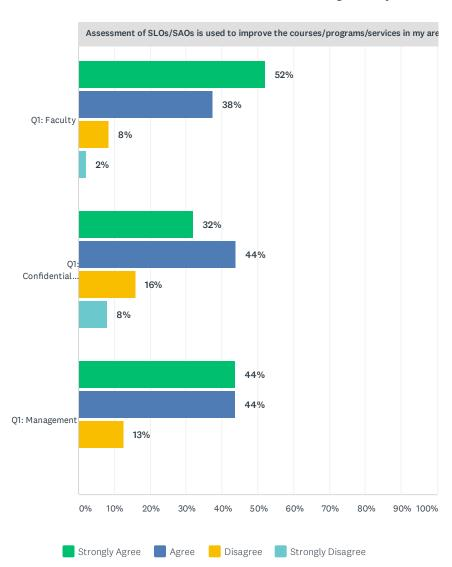
Answered: 90 Skipped: 15

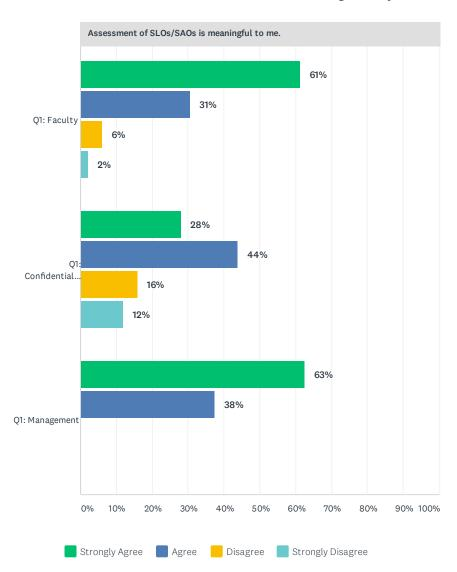


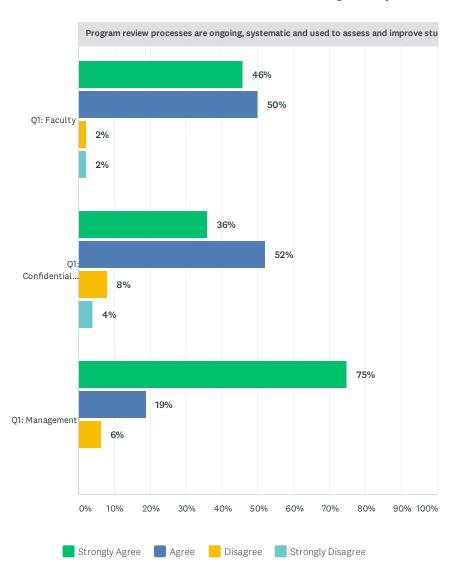


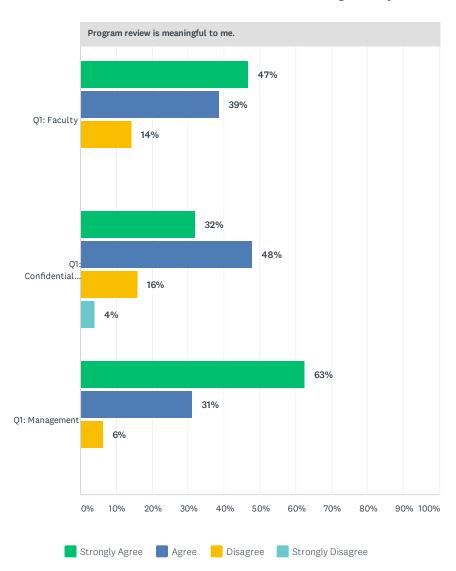


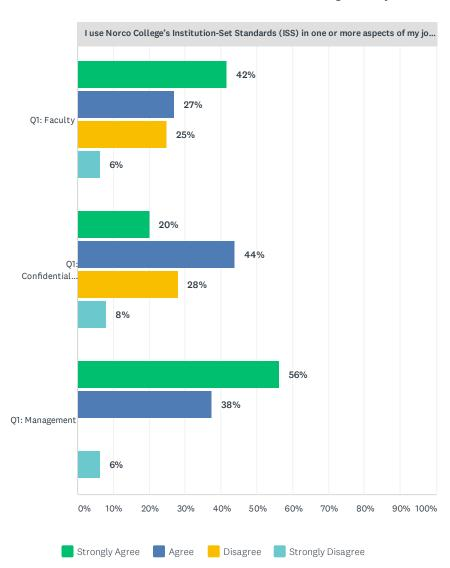


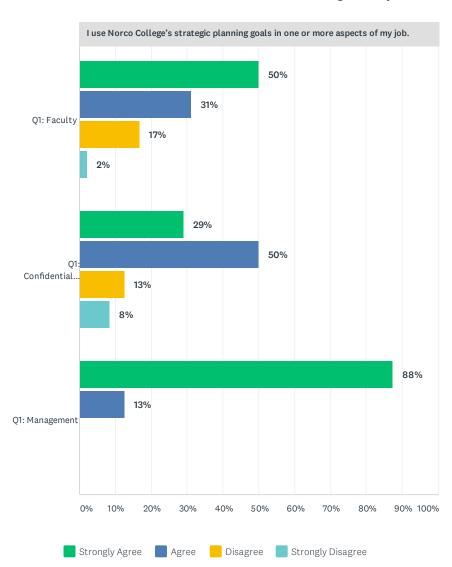


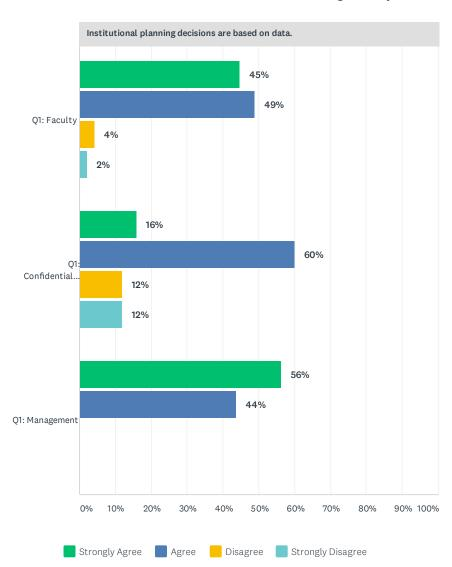


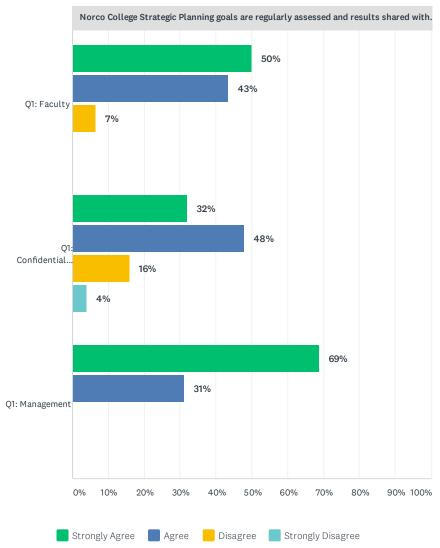










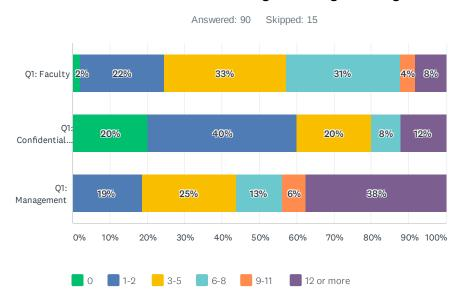


· ·	nal planning.					
	STRONGLY AGREE	AGREE	DISAGREE	STRONGLY DISAGREE	TOTAL	WEIGHTED AVERAGE
Q1: Faculty	63% 31	33% 16	4% 2	0%	54% 49	3.59
Q1: Confidential/ Classified Professional	32%	56%	8%	4%	28%	
	8	14	2	1	25	3.16
Q1: Management	88% 14	13% 2	0%	0%	18% 16	3.88
I believe that Norco College is achieving it's	mission.					
	STRONGLY AGREE	AGREE	DISAGREE	STRONGLY DISAGREE	TOTAL	WEIGHTED AVERAGE
Q1: Faculty	47%	45%	8%	0%	54%	
	23	22	4	0	49	3.39
Q1: Confidential/ Classified Professional	24% 6	68% 17	8% 2	0% 0	28% 25	3.10
Q1: Management	69%	31%	0%	0%	18%	
	11	5	0	0	16	3.6

	STRONGLY AGREE	AGREE	DISAGREE	STRONGLY DISAGREE	TOTAL	WEIGHTED AVERAGE
Q1: Faculty	55%	37%	6%	2%	54%	
	27	18	3	1	49	3.4
Q1: Confidential/ Classified Professional	36% 9	52% 13	12% 3	0% 0	28% 25	3.2
21: Management	75% 12	25% 4	0% 0	0%	18% 16	3.
We frequently engage in dialogue about data	a on student learning outco	mes (SLOs/	'SAOs) in my are			
	STRONGLY AGREE	AGREE	DISAGREE	STRONGLY DISAGREE	TOTAL	WEIGHTED AVERAGE
Q1: Faculty	45% 22	39% 19	14% 7	2% 1	54% 49	3.
Q1: Confidential/ Classified Professional	32%	52%	8%	8%	28%	
	8	13	2	2	25	3.
Q1: Management	56%	38%	6%	0%	18%	2
	9	6	1	0	16	3.
Assessment of SLOs/SAOs is used to impr			,			
	STRONGLY AGREE	AGREE	DISAGREE	STRONGLY DISAGREE	TOTAL	WEIGHTED AVERAGE
Q1: Faculty	52% 25	38% 18	8% 4	2% 1	53% 48	3.
21: Confidential/ Classified Professional	32%	44% 11	16%	8%	28% 25	3
Q1: Management	44% 7	44% 7	13% 2	0% 0	18% 16	3
Assessment of SLOs/SAOs is meaningful t	o me.					
	STRONGLY AGREE	AGREE	DISAGREE	STRONGLY DISAGREE	TOTAL	WEIGHTED AVERAGE
Q1: Faculty	61%	31%	6%	2%	54%	
	30	15	3	1	49	3.
Q1: Confidential/ Classified Professional	28% 7	44% 11	16% 4	12% 3	28% 25	2.
Q1: Management	63%	38%	0%	0%	18%	
	10	6	0	0	16	3.
Program review processes are ongoing, sys	stematic and used to asses	s and impro	ve student learn	ing and achievement.		
	STRONGLY AGREE	AGREE	DISAGREE	STRONGLY DISAGREE	TOTAL	WEIGHTED AVERAGE
Q1: Faculty	46% 22	50% 24	2% 1	2% 1	53% 48	3.
Q1: Confidential/ Classified Professional	36%	52%	8%	4%	28%	
<b>C</b>	9	13	2	1	25	3.
Q1: Management	75% 12	19% 3	6% 1	0%	18% 16	3.
Program review is meaningful to me.						
	STRONGLY AGREE	AGREE	DISAGREE	STRONGLY DISAGREE	TOTAL	WEIGHTED AVERAGE
Q1: Faculty	47% 23	39% 19	14% 7	0%	54% 49	3.
Q1: Confidential/ Classified Professional	32%	48%	16%	4%	28% 25	2
	8	12	4	1	25	3.
Q1: Management	63%	31%	6%	0%	18%	

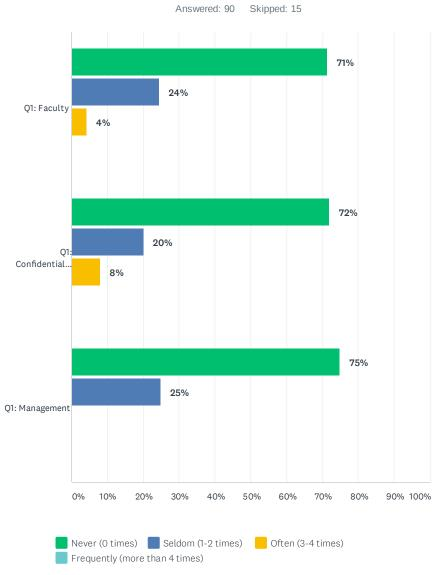
	STRONGLY AGREE	AGREE	DISAGREE	STRONGLY DISAGREE	TOTAL	WEIGHTED AVERAGE
Q1: Faculty	42%	27%	25%	6%	53%	
	20	13	12	3	48	3.04
Q1: Confidential/ Classified Professional	20%	44%	28%	8%	28%	
	5	11	7	2	25	2.7
Q1: Management	56%	38%	0%	6%	18%	
	9	6	0	1	16	3.4
I use Norco College's strategic planning go	als in one or more aspects	of my job.				
	STRONGLY AGREE	AGREE	DISAGREE	STRONGLY DISAGREE	TOTAL	WEIGHTED AVERAGE
Q1: Faculty	50%	31%	17%	2%	53%	
	24	15	8	1	48	3.29
Q1: Confidential/ Classified Professional	29%	50%	13%	8%	27%	
	7	12	3	2	24	3.0
Q1: Management	88%	13%	0%	0%	18%	
	14	2	0		16	3.8
Institutional planning decisions are based of	n data.					
	STRONGLY AGREE	AGREE	DISAGREE	STRONGLY DISAGREE	TOTAL	WEIGHTED AVERAGE
Q1: Faculty	45%	49%	4%	2%	52%	
	21	23	2	1	47	3.3
Q1: Confidential/ Classified Professional	16%	60%	12%	12%	28%	
	4	15	3	3	25	2.8
Q1: Management	56%	44%	0%	0%	18%	
	9	7	0	0	16	3.5
Norco College Strategic Planning goals are	regularly assessed and res	sults shared	with campus cor	nstituencies.		
	STRONGLY AGREE	AGREE	DISAGREE	STRONGLY DISAGREE	TOTAL	WEIGHTED AVERAGE
Q1: Faculty	50%	43%	7%	0%	51%	
	23	20	3	0	46	3.4
Q1: Confidential/ Classified Professional	32%	48%	16%	4%	28%	
	8	12	4	1	25	3.0
Q1: Management	69%	31% 5	0% 0	0%	18%	

# Q7 On average, I spend \_\_\_\_ hour(s) per week on shared governance activities (reading minutes, memos, newsletters, attending meetings, hiring committees, etc.)



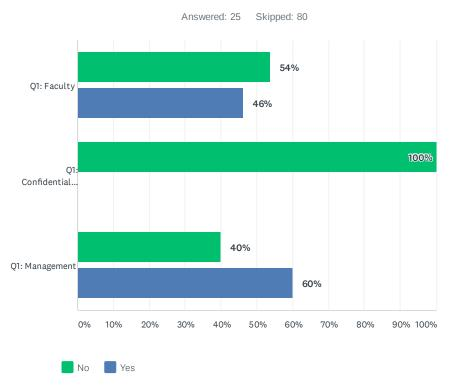
	0	1-2	3-5	6-8	9-11	12 OR MORE	TOTAL
Q1: Faculty	2%	22%	33%	31%	4%	8%	54%
	1	11	16	15	2	4	49
Q1: Confidential/ Classified Professional	20%	40%	20%	8%	0%	12%	28%
	5	10	5	2	0	3	25
Q1: Management	0%	19%	25%	13%	6%	38%	18%
	0	3	4	2	1	6	16
Total Respondents	6	24	25	19	3	13	90

# Q8 Since the beginning of the current school year, I have experienced unfair treatment at the college.



	NEVER (0 TIMES)	SELDOM (1-2 TIMES)	OFTEN (3-4 TIMES)	FREQUENTLY (MORE THAN 4 TIMES)	TOTAL
Q1: Faculty	71%	24%	4%	0%	54%
	35	12	2	0	49
Q1: Confidential/ Classified	72%	20%	8%	0%	28%
Professional	18	5	2	0	25
Q1: Management	75%	25%	0%	0%	18%
	12	4	0	0	16
Total Respondents	65	21	4	0	90

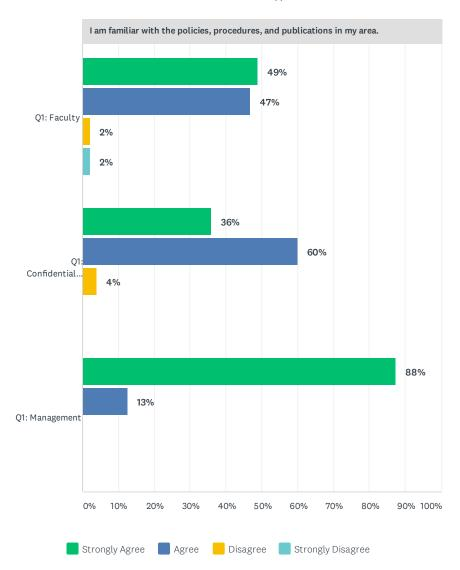
## Q9 You indicated that you experienced some level of unfair treatment. Do you feel any of that treatment was due to diversity-related characteristics?

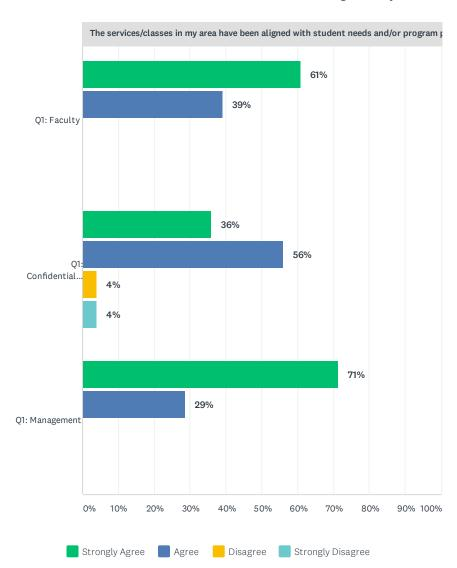


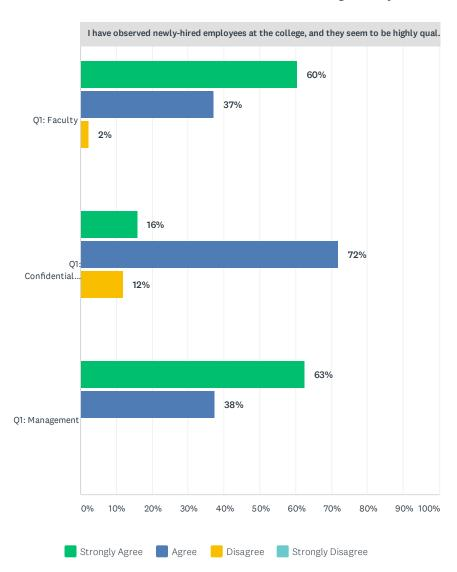
	NO	YES	TOTAL
Q1: Faculty	54% 7	46% 6	52% 13
Q1: Confidential/ Classified Professional	100% 7	0% 0	28% 7
Q1: Management	40%	60%	20% 5
Total Respondents	16	9	25

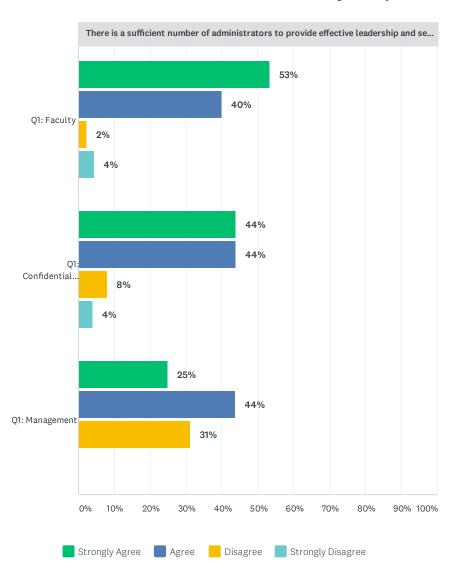
## Q10 Please rate your level of agreement with the following statements:

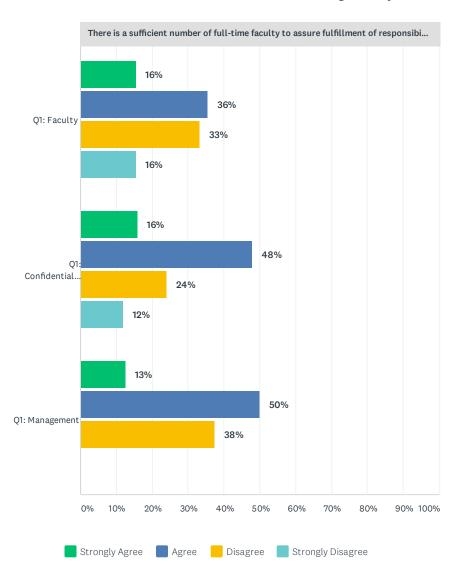
Answered: 88 Skipped: 17

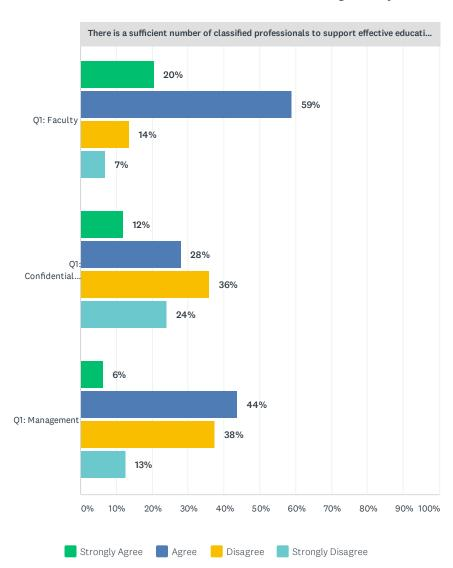


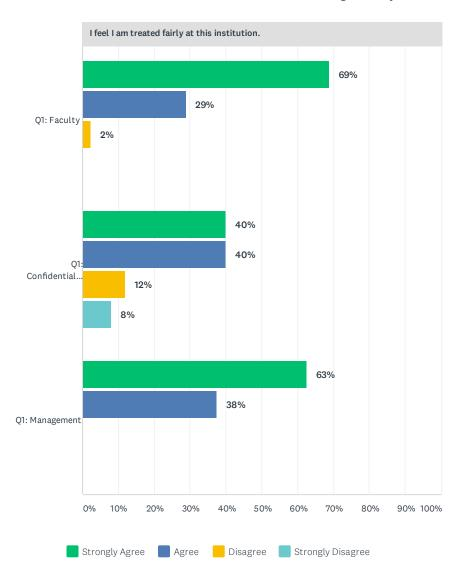


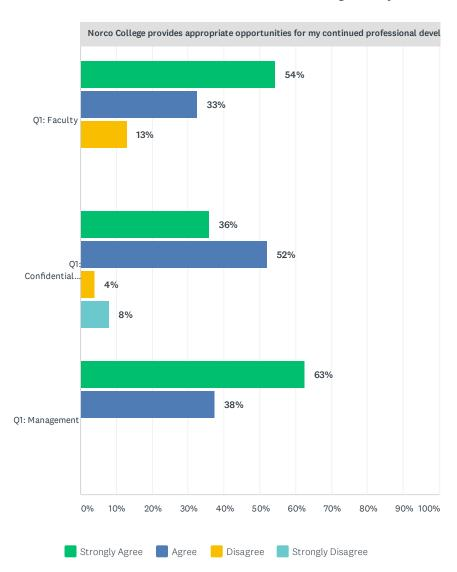


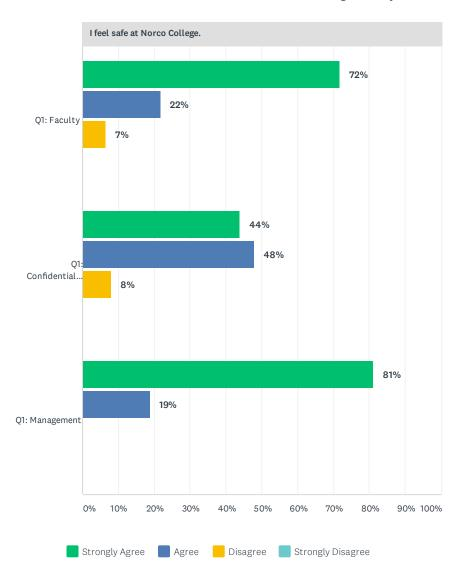


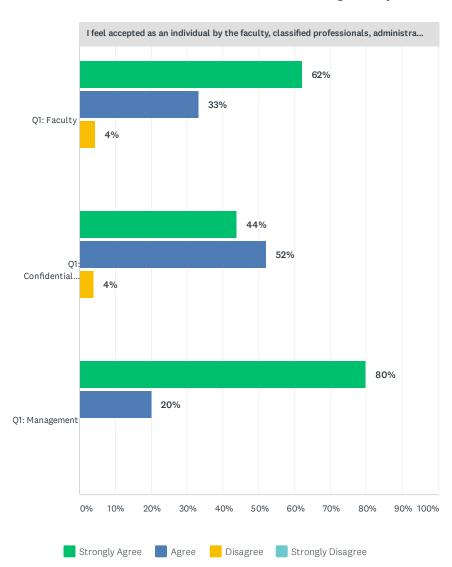


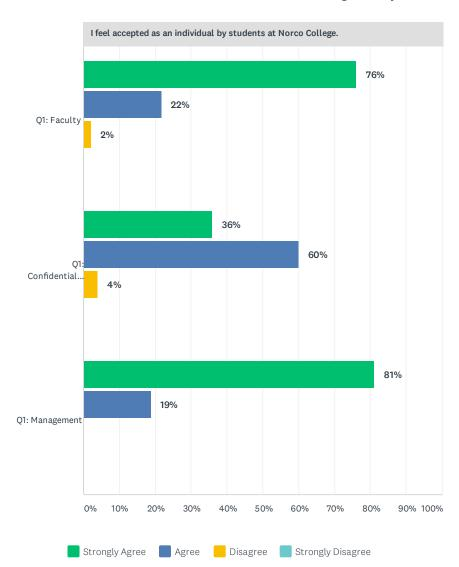


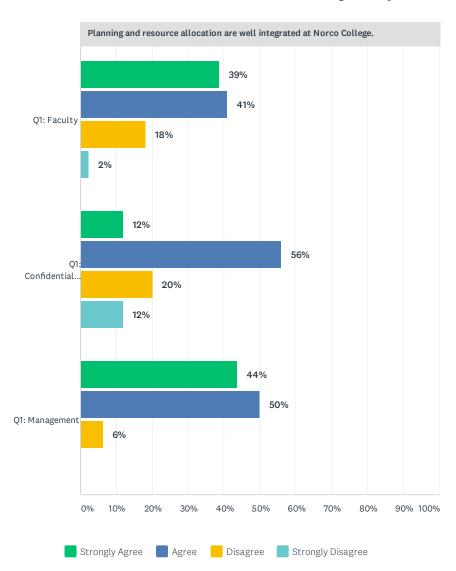


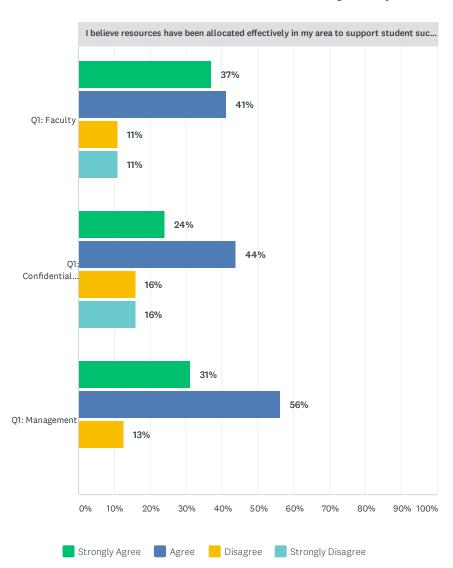


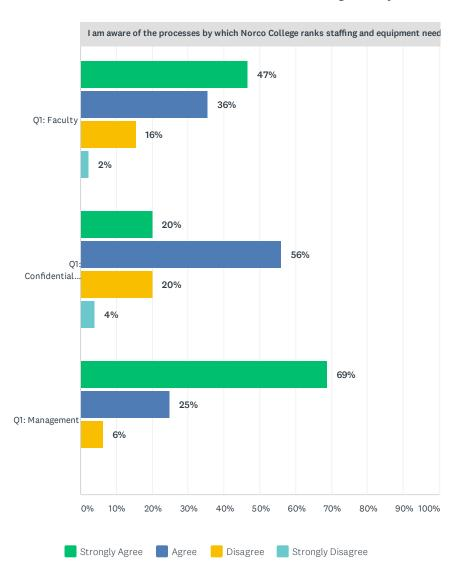


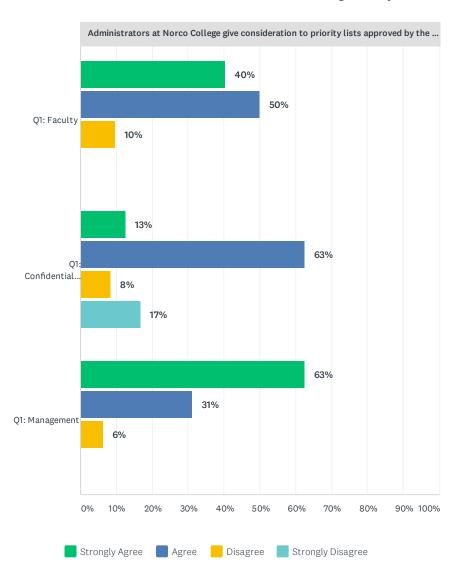


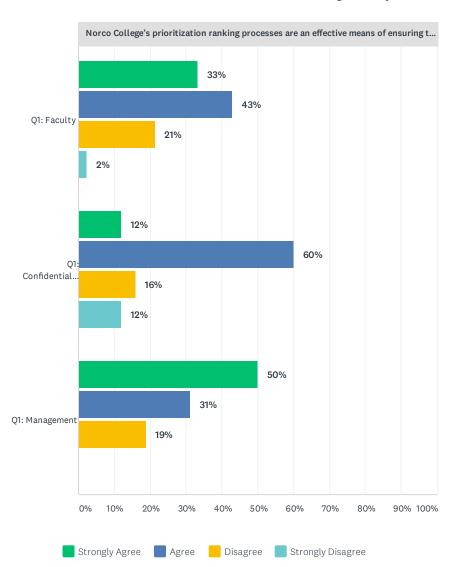


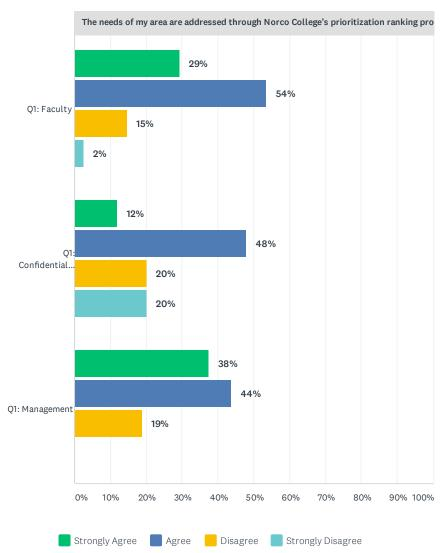












	STRONGLY AGREE	AGREE	DISAGREE	STRONGLY DISAGREE	TOTAL	WEIGHTED AVERAGE
Q1: Faculty	49%	47%	2%	2%	53%	
	23	22	1	1	47	3.43
Q1: Confidential/ Classified Professional	36%	60%	4%	0%	28%	
	9	15	1	0	25	3.3
Q1: Management	88%	13%	0%	0%	18%	
	14	2	0	0	16	3.8
The services/classes in my area have been	aligned with student needs	s and/or pro	gram pathways.			
	STRONGLY AGREE	AGREE	DISAGREE	STRONGLY DISAGREE	TOTAL	WEIGHTED AVERAGE
Q1: Faculty	61%	39%	0%	0%	52%	
	28	18	0	0	46	3.6
Q1: Confidential/ Classified Professional	36%	56%	4%	4%	28%	
	9	14	1	1	25	3.2
Q1: Management	71%	29%	0%	0%	16%	
	10		0	0	14	3.7

	STRONGLY AGREE	AGREE	DISAGREE	STRONGLY DISAGREE	TOTAL	WEIGHTED AVERAGE
Q1: Faculty	60%	37%	2%	0%	49%	
Q1. I douby	26	16	1	0	43	3.5
Q1: Confidential/ Classified Professional	16%	72%	12%	0%	28%	
	4	18	3	0	25	3.0
Q1: Management	63%	38%	0%	0%	18%	
	10	6	0	0	16	3.6
There is a sufficient number of administrate	ors to provide effective lead	ership and s	ervices that sup	port the institution's mission a	and purpose	S.
	STRONGLY AGREE	AGREE	DISAGREE	STRONGLY DISAGREE	TOTAL	WEIGHTED AVERAGE
Q1: Faculty	53%	40%	2%	4%	51%	
	24	18	1	2	45	3.4
Q1: Confidential/ Classified Professional	44%	44%	8%	4%	28%	
	11	11	2	1	25	3.2
Q1: Management	25%	44%	31%	0%	18%	2.9
	4	7	5		16	
There is a sufficient number of full-time facinstitutional mission and purposes	ulty to assure fulfillment of	responsibilit	ies essential to	the quality of educational prog	rams and s	ervices that support the
	STRONGLY AGREE	AGREE	DISAGREE	STRONGLY DISAGREE	TOTAL	WEIGHTED AVERAGE
Q1: Faculty	16%	36%	33%	16%	51%	
q uodity	7	16	15	7	45	2.
Q1: Confidential/ Classified Professional	16%	48%	24%	12%	28%	
	4	12	6	3	25	2.
Q1: Management	13%	50%	38%	0%	18%	
	2					
		8	6		16	2.
There is a sufficient number of classified pr						
There is a sufficient number of classified pr						ns of the institution.
	ofessionals to support effe STRONGLY AGREE 20%	AGREE 59%	DISAGREE 14%	cal, physical, and administration STRONGLY DISAGREE 7%	TOTAL 50%	ns of the institution.  WEIGHTED AVERAGE
	ofessionals to support effe	ctive educat	ional, technologi	cal, physical, and administration	ive operation	ns of the institution.  WEIGHTED AVERAGE
Q1: Faculty	ofessionals to support effe STRONGLY AGREE  20% 9  12%	AGREE 59% 26	DISAGREE  14% 6 36%	cal, physical, and administration STRONGLY DISAGREE  7% 3  24%	TOTAL 50% 44	weighted average
Q1: Faculty Q1: Confidential/ Classified Professional	STRONGLY AGREE  20% 9  12% 3	AGREE 59% 26 28% 7	DISAGREE  14% 6  36% 9	cal, physical, and administration of the strongly disagree 7% 3 24% 6	TOTAL 50% 44 28% 25	ns of the institution.  WEIGHTED AVERAGE
Q1: Faculty Q1: Confidential/ Classified Professional	STRONGLY AGREE  20% 9  12% 3 6%	AGREE 59% 26 28% 7 44%	DISAGREE  14% 6  36% 9  38%	cal, physical, and administration of the strength of the stren	TOTAL 50% 44 28% 25 18%	ns of the institution.  WEIGHTED AVERAGE  2.9
Q1: Faculty Q1: Confidential/ Classified Professional Q1: Management	STRONGLY AGREE  20% 9  12% 3	AGREE 59% 26 28% 7	DISAGREE  14% 6  36% 9	cal, physical, and administration of the strongly disagree 7% 3 24% 6	TOTAL 50% 44 28% 25	weighted average
Q1: Faculty Q1: Confidential/ Classified Professional Q1: Management	ofessionals to support effe STRONGLY AGREE  20% 9  12% 3  6% 1	28% 7 44%	DISAGREE  14% 6 36% 9 38% 6	cal, physical, and administration STRONGLY DISAGREE  7% 3  24% 6  13% 2	TOTAL 50% 44 28% 25 18% 16	weighted average  2.9  2.0
Q1: Faculty Q1: Confidential/ Classified Professional Q1: Management I feel I am treated fairly at this institution.	ofessionals to support effe STRONGLY AGREE  20% 9  12% 3  6% 1	AGREE 59% 26 28% 7 44% 7	DISAGREE  14% 6 36% 9 38% 6	cal, physical, and administration of the strongly disagree To the stron	TOTAL 50% 44 28% 25 18% 16	weighted average  2.  2.
Q1: Faculty Q1: Confidential/ Classified Professional Q1: Management I feel I am treated fairly at this institution.	ofessionals to support effe STRONGLY AGREE  20% 9  12% 3  6% 1  STRONGLY AGREE  69%	AGREE 59% 26 28% 7 44% 7 AGREE 29%	DISAGREE  14% 6 36% 9 38% 6  DISAGREE	cal, physical, and administration STRONGLY DISAGREE  7% 3  24% 6  13% 2  STRONGLY DISAGREE	TOTAL 50% 44 28% 25 18% 16  TOTAL 51%	weighted average  2.  2.  Weighted average
Q1: Faculty Q1: Confidential/ Classified Professional Q1: Management I feel I am treated fairly at this institution. Q1: Faculty	ofessionals to support efferometric STRONGLY AGREE  20% 9 12% 3 6% 1  STRONGLY AGREE 69% 31	AGREE 59% 26 28% 7 44% 7 AGREE 29% 13	DISAGREE  14% 6 36% 9 38% 6  DISAGREE	cal, physical, and administration STRONGLY DISAGREE  7% 3  24% 6  13% 2  STRONGLY DISAGREE  0% 0	TOTAL 50% 44 28% 25 18% 16  TOTAL 51% 45	weighted average  2.  2.  Weighted average  2.  Weighted average
Q1: Faculty Q1: Confidential/ Classified Professional Q1: Management I feel I am treated fairly at this institution. Q1: Faculty	ofessionals to support efferometric STRONGLY AGREE  20% 9 12% 3 6% 1  STRONGLY AGREE 69% 31 40%	AGREE 59% 7 44% 7 AGREE 29% 13 40%	DISAGREE  14% 6 36% 9 38% 6  DISAGREE	cal, physical, and administration STRONGLY DISAGREE  7% 3  24% 6  13% 2  STRONGLY DISAGREE  0% 0  8%	TOTAL 50% 44 28% 25 18% 16  TOTAL 51% 45 28%	weighted average  2.  weighted average  2.  weighted average  3.
There is a sufficient number of classified property of the sufficient number of classified property of the sufficient number of classified property of the sufficient number of classified professional Q1: Faculty of the sufficient number of classified professional of the sufficient number of classified number of classified professional of the sufficient number of classified number o	STRONGLY AGREE  20% 9  12% 3  6% 1  STRONGLY AGREE  69% 31  40% 10	AGREE 29% 13 40% 10	DISAGREE  14% 6 36% 9 38% 6  DISAGREE 2% 1 12% 3	cal, physical, and administration STRONGLY DISAGREE  7% 3 24% 6 13% 2 STRONGLY DISAGREE  0% 0 0 8% 2	TOTAL 50% 44 28% 25 18% 16  TOTAL 51% 45 28% 25	weighted average  2.  weighted average  2.  weighted average  3.
Q1: Faculty Q1: Confidential/ Classified Professional Q1: Management I feel I am treated fairly at this institution. Q1: Faculty Q1: Confidential/ Classified Professional	ofessionals to support efferometric STRONGLY AGREE  20% 9 12% 3 6% 1  STRONGLY AGREE 69% 31 40%	AGREE 59% 7 44% 7 AGREE 29% 13 40%	DISAGREE  14% 6 36% 9 38% 6  DISAGREE 2% 1 12%	cal, physical, and administration STRONGLY DISAGREE  7% 3  24% 6  13% 2  STRONGLY DISAGREE  0% 0  8%	TOTAL 50% 44 28% 25 18% 16  TOTAL 51% 45 28%	WEIGHTED AVERAGE  2.4  WEIGHTED AVERAGE  3.4  3.6
Q1: Faculty Q1: Confidential/ Classified Professional Q1: Management feel I am treated fairly at this institution. Q1: Faculty Q1: Confidential/ Classified Professional Q1: Management	STRONGLY AGREE  20% 9  12% 3 6% 1  STRONGLY AGREE 69% 31 40% 10 63% 10	AGREE 59% 26 28% 7 44% 7 AGREE 29% 13 40% 10 38% 6	DISAGREE  14% 6 36% 9 38% 6  DISAGREE 2% 1 12% 3 0% 0	strongly disagree  7% 3  24% 6  13% 2  STRONGLY DISAGREE  0% 0  8% 2  0%	TOTAL 50% 44 28% 25 18% 16  TOTAL 51% 45 28% 25 18%	ns of the institution.  WEIGHTED AVERAGE  2.9
Q1: Faculty Q1: Confidential/ Classified Professional Q1: Management feel I am treated fairly at this institution. Q1: Faculty Q1: Confidential/ Classified Professional Q1: Management	STRONGLY AGREE  20% 9  12% 3 6% 1  STRONGLY AGREE  69% 31 40% 10  63% 10  nities for my continued prof	AGREE 59% 7 44% 7 AGREE 29% 13 40% 10 38% 6	DISAGREE  14% 6 36% 9 38% 6  DISAGREE 2% 1 12% 3 0% 0 velopment.	strongly disagree  7% 3  24% 6  13% 2  STRONGLY DISAGREE  0% 0  8% 2  0% 0  0% 0	TOTAL 50% 44 28% 25 18% 16  TOTAL 51% 45 28% 25 18% 16	WEIGHTED AVERAGE  2.  2.  WEIGHTED AVERAGE  3.  3.
Q1: Faculty Q1: Confidential/ Classified Professional Q1: Management I feel I am treated fairly at this institution. Q1: Faculty Q1: Confidential/ Classified Professional Q1: Management Norco College provides appropriate opportu	STRONGLY AGREE  20% 9 12% 3 6% 1  STRONGLY AGREE 69% 31 40% 10 63% 10 nities for my continued prof	AGREE 59% 26 28% 7 44% 7  AGREE 29% 13 40% 10 38% 6  Gessional de	DISAGREE  14% 6 36% 9 38% 6  DISAGREE 2% 1 12% 3 0% 0  velopment.  DISAGREE	STRONGLY DISAGREE  7% 3 24% 6 13% 2 STRONGLY DISAGREE  0% 0 8% 2  0% 0 STRONGLY DISAGREE	TOTAL 50% 44 28% 25 18% 16  TOTAL 51% 45 28% 25 18% 16  TOTAL 51% 16  TOTAL	WEIGHTED AVERAGE  2.  2.  WEIGHTED AVERAGE  3.  3.
Q1: Faculty Q1: Confidential/ Classified Professional Q1: Management I feel I am treated fairly at this institution. Q1: Faculty Q1: Confidential/ Classified Professional Q1: Management Norco College provides appropriate opportu	STRONGLY AGREE  20% 9  12% 3 6% 1  STRONGLY AGREE  69% 31 40% 10  63% 10  nities for my continued prof	AGREE 59% 7 44% 7 AGREE 29% 13 40% 10 38% 6	DISAGREE  14% 6 36% 9 38% 6  DISAGREE 2% 1 12% 3 0% 0 velopment.	strongly disagree  7% 3  24% 6  13% 2  STRONGLY DISAGREE  0% 0  8% 2  0% 0  0% 0	TOTAL 50% 44 28% 25 18% 16  TOTAL 51% 45 28% 25 18% 16	WEIGHTED AVERAGE  2.  WEIGHTED AVERAGE  3.  WEIGHTED AVERAGE  3.  WEIGHTED AVERAGE
Q1: Faculty Q1: Confidential/ Classified Professional Q1: Management I feel I am treated fairly at this institution. Q1: Faculty Q1: Confidential/ Classified Professional Q1: Management Norco College provides appropriate opportu Q1: Faculty	STRONGLY AGREE  20% 9 12% 3 6% 1  STRONGLY AGREE 69% 31 40% 10 63% 10 nities for my continued prof STRONGLY AGREE 54% 25	AGREE 59% 26 28% 7 44% 7 44% 10 38% 6 6 essional de AGREE 33% 15	DISAGREE  14% 6 36% 9 38% 6  DISAGREE 2% 1 12% 3 0% 0 velopment.  DISAGREE 13% 6	STRONGLY DISAGREE  7% 3  24% 6  13% 2  STRONGLY DISAGREE  0% 0  8% 2  STRONGLY DISAGREE  0% 0  8% 2  STRONGLY DISAGREE  0% 0  0% 0	TOTAL 50% 44 28% 25 18% 16  TOTAL 51% 45 28% 25 18% 6 16  TOTAL 52% 46	WEIGHTED AVERAGE  2.  WEIGHTED AVERAGE  3.  3.  WEIGHTED AVERAGE
Q1: Faculty Q1: Confidential/ Classified Professional Q1: Management I feel I am treated fairly at this institution. Q1: Faculty Q1: Confidential/ Classified Professional Q1: Management	STRONGLY AGREE  20% 9  12% 3  6% 1  STRONGLY AGREE  69% 31  40% 10  63% 10  nities for my continued prof	AGREE  59% 26 28% 7 44% 7  AGREE 29% 13 40% 10 38% 6  Gessional det AGREE 33%	DISAGREE  14% 6 36% 9 38% 6  DISAGREE 2% 1 12% 3 0% 0 velopment.  DISAGREE 13%	STRONGLY DISAGREE  7% 3  24% 6  13% 2  STRONGLY DISAGREE  0% 0  8% 2  STRONGLY DISAGREE  0% 0  8% 2	TOTAL 50% 44 28% 25 18% 16  TOTAL 51% 45 28% 16  TOTAL 52%	WEIGHTED AVERAGE  2.4  WEIGHTED AVERAGE  3.4  3.6
Q1: Faculty Q1: Confidential/ Classified Professional Q1: Management I feel I am treated fairly at this institution. Q1: Faculty Q1: Confidential/ Classified Professional Q1: Management Norco College provides appropriate opportu Q1: Faculty	STRONGLY AGREE  20% 9 12% 3 6% 1  STRONGLY AGREE 69% 31 40% 10 63% 10 nities for my continued prof STRONGLY AGREE 54% 25 36%	AGREE 59% 26 28% 7 44% 7 44% 10 38% 6 6 6 6 6 6 6 6 6 52% 52%	DISAGREE  14% 6 36% 9 38% 6  DISAGREE 2% 1 12% 3 0% 0 velopment.  DISAGREE 13% 6 4%	cal, physical, and administration STRONGLY DISAGREE  7% 3 24% 6 13% 2 STRONGLY DISAGREE  0% 0 8% 2  STRONGLY DISAGREE  0% 0 8% 2  STRONGLY DISAGREE  0% 0 88% 2	TOTAL 50% 44 28% 25 18% 16  TOTAL 51% 45 28% 25  18% 6 16  TOTAL 52% 46 28%	WEIGHTED AVERAGE  2.  WEIGHTED AVERAGE  3.  WEIGHTED AVERAGE  3.  WEIGHTED AVERAGE  3.

	STRONGLY AGREE	AGREE	DISAGREE	STRONGLY DISAGREE	TOTAL	WEIGHTED AVERAGE
Q1: Faculty	72%	22%	7%	0%	52%	
<b>4</b>	33	10	3	0	46	3.65
Q1: Confidential/ Classified Professional	44%	48%	8%	0%	28%	
	11	12	2	0	25	3.36
Q1: Management	81% 13	19% 3	0% 0	0%	18% 16	3.81
I feel accepted as an individual by the facult	ry, classified professionals	, administra	tors and other en	nployees at Norco College.		
	STRONGLY AGREE	AGREE	DISAGREE	STRONGLY DISAGREE	TOTAL	WEIGHTED AVERAGE
Q1: Faculty	62%	33%	4%	0%	51%	
	28	15	2	0	45	3.58
Q1: Confidential/ Classified Professional	44% 11	52% 13	4% 1	0% 0	28% 25	3.40
Od. Maria maria mt						3.40
Q1: Management	80% 12	20% 3	0% 0	0%	17% 15	3.80
I feel accepted as an individual by students	at Norco College.					
	STRONGLY AGREE	AGREE	DISAGREE	STRONGLY DISAGREE	TOTAL	WEIGHTED AVERAGE
Q1: Faculty	76%	22%	2%	0%	52%	
	35	10	1	0	46	3.74
Q1: Confidential/ Classified Professional	36%	60%	4%	0%	28%	2.00
	9	15	1	0	25	3.32
Q1: Management	81% 13	19% 3	0% 0	0%	18% 16	3.81
Planning and resource allocation are well into	egrated at Norco College.					
J	STRONGLY AGREE	AGREE	DISAGREE	STRONGLY DISAGREE	TOTAL	WEIGHTED AVERAGE
Q1: Faculty	39%	41%	18%	2%	50%	
<u></u>	17	18	8	1	44	3.16
Q1: Confidential/ Classified Professional	12%	56%	20%	12%	28%	
	3	14	5	3	25	2.68
Q1: Management	44%	50% 8	6% 1	0%	18% 16	3.38
I believe resources have been allocated effe						0.00
T believe resources have been allocated ene	STRONGLY AGREE	AGREE	DISAGREE	STRONGLY DISAGREE	TOTAL	WEIGHTED AVERAGE
Q1: Faculty	37%	41%	11%	11%	52%	WEIGHTED AVERAGE
Q1. I deality	17	19	5	5	46	3.04
Q1: Confidential/ Classified Professional	24%	44%	16%	16%	28%	
	6	11	4	4	25	2.76
Q1: Management	31% 5	56% 9	13% 2	0% 0	18% 16	3.19
I am aware of the processes by which Norco						
i alli awale of the processes by which noice					TOTAL	WEIGHTED AVERAGE
	STRONGLY AGREE	AGREE	DISAGREE	STRONGLY DISAGREE 2%	TOTAL	WEIGHTED AVERAGE
O1: Eaculty	470/	2607		20/0	51%	
Q1: Faculty	47% 21	36% 16	16% 7	1	45	3.2
Q1: Faculty Q1: Confidential/ Classified Professional					45 28%	3.27
	21	16	7	1		2.92

	STRONGLY AGREE	AGREE	DISAGREE	STRONGLY DISAGREE	TOTAL	WEIGHTED AVERAGE
Q1: Faculty	40%	50%	10%	0%	48%	
	17	21	4	0	42	3.31
Q1: Confidential/ Classified Professional	13%	63%	8%	17%	27%	
	3	15	2	4	24	2.71
Q1: Management	63%	31%	6%	0%	18%	
	10	5	1	0	16	3.56
Norco College's prioritization ranking proces program reviews.	sses are an effective mean	s of ensurin	g that resource a	Illocation decisions are based	on docume	nted needs identified in
	STRONGLY AGREE	AGREE	DISAGREE	STRONGLY DISAGREE	TOTAL	WEIGHTED AVERAGE
Q1: Faculty	33%	43%	21%	2%	48%	
	14	18	9	1	42	3.07
Q1: Confidential/ Classified Professional	12%	60%	16%	12%	28%	
	3	15	4	3	25	2.72
Q1: Management	50%	31%	19%	0%	18%	
	8	5	3	0	16	3.31
The needs of my area are addressed throug	gh Norco College's prioritiza	ation ranking	processes.			
	STRONGLY AGREE	AGREE	DISAGREE	STRONGLY DISAGREE	TOTAL	WEIGHTED AVERAGE
Q1: Faculty	29%	54%	15%	2%	47%	
	12	22	6	1	41	3.10
Q1: Confidential/ Classified Professional	12%	48%	20%	20%	28%	
	3	12	5	5	25	2.52
Q1: Management	38%	44%	19%	0%	18%	