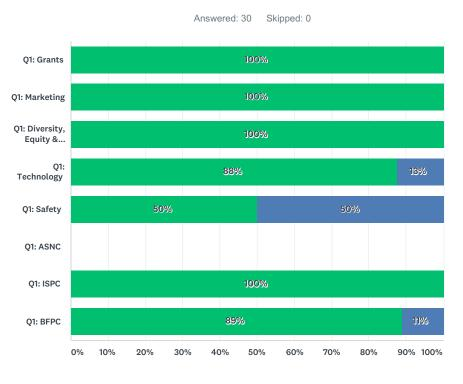
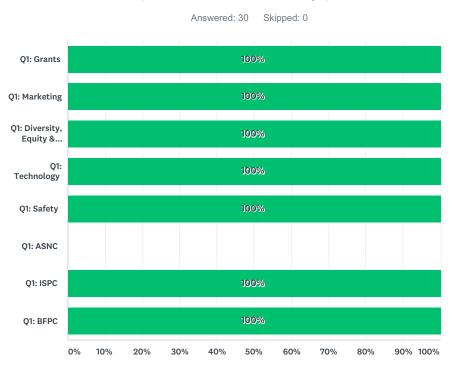
## Q2 Do you feel you have a clear understanding of the structure and purpose of this committee?





	YES	SOMEWHAT	NO	TOTAL
Q1: Grants	100%	0%	0%	3%
	1	0	0	1
Q1: Marketing	100% 3	0% 0	0% 0	10% 3
Q1: Diversity, Equity & Inclusion (formerly Legacy)	100%	0%	0%	20%
	6	0	0	6
Q1: Technology	88%	13%	0%	27%
	7	1	0	8
Q1: Safety	50%	50%	0%	7%
	1	1	0	2
Q1: ASNC	0%	0%	0%	0%
	0	0	0	0
Q1: ISPC	100% 1	0% 0	0% 0	3% 1
Q1: BFPC	89%	11%	0%	30%
	8	1	0	9
Total Respondents	27	3	0	30
	ADDITIONA	L COMMENTS		TOTAL
Q1: Grants			0	0
Q1: Marketing			0	0
Q1: Diversity, Equity & Inclusion (formerly Legacy)			0	0
Q1: Technology			0	0
Q1: Safety			0	0
Q1: ASNC			0	0
Q1: ISPC			0	0
Q1: BFPC			0	0

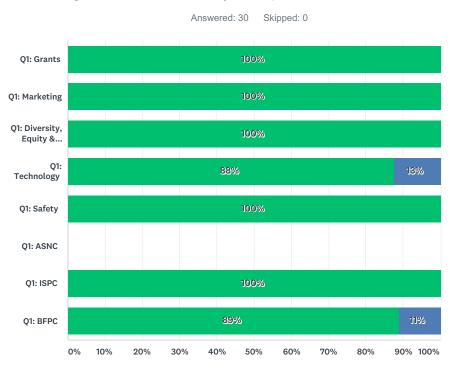
## Q3 Are agendas and minutes provided electronically prior to the committee meetings?



Yes		No
-----	--	----

	YES	NO	TOTAL
Q1: Grants	100%	0%	3%
	1	0	1
Q1: Marketing	100% 3	0% 0	10% 3
Q1: Diversity, Equity & Inclusion (formerly Legacy)	100%	0%	20%
an Division, Equity a molasion (ionitory Eogaby)	6	0	6
Q1: Technology	100%	0%	27%
	8	0	8
Q1: Safety	100%	0%	7%
	2	0	2
Q1: ASNC	0%	0%	0%
	0	0	0
Q1: ISPC	100%	0%	3%
	1	0	1
Q1: BFPC	100%	0%	30%
	9	0	9
Total Respondents	30	0	30

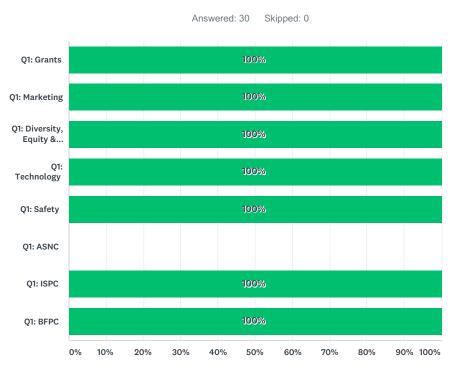
## Q4 Are the agenda items usually completed within the meeting time?



Yes		No
-----	--	----

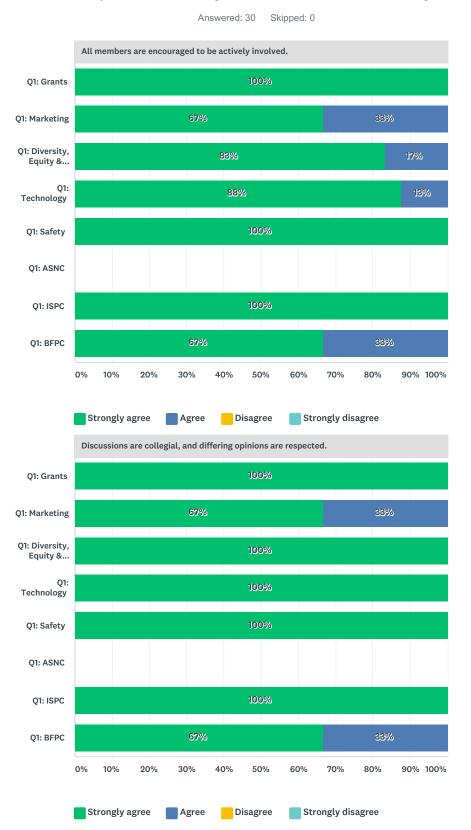
	YES	NO	TOTAL
Q1: Grants	100%	0%	3%
	1	0	1
Q1: Marketing	100%	0%	10%
	3	0	3
Q1: Diversity, Equity & Inclusion (formerly Legacy)	100%	0%	20%
	6	0	6
Q1: Technology	88%	13%	27%
	7	1	8
Q1: Safety	100%	0%	7%
	2	0	2
Q1: ASNC	0%	0%	0%
	0	0	0
Q1: ISPC	100%	0%	3%
	1	0	1
Q1: BFPC	89%	11%	30%
	8	1	9
Total Respondents	28	2	30

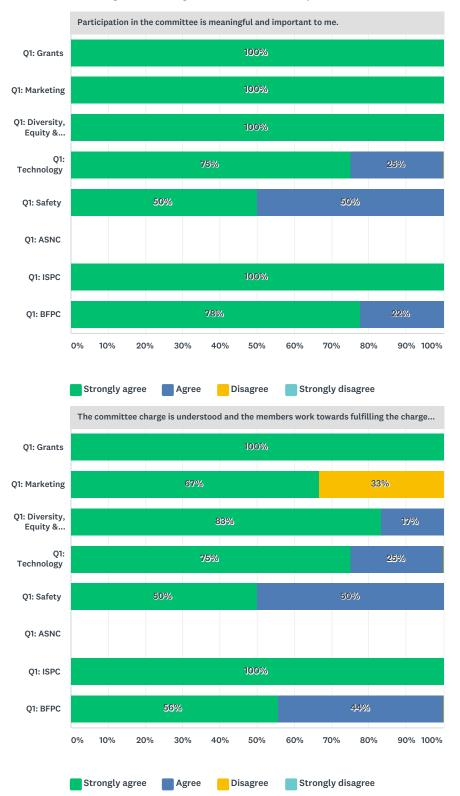
## Q5 Are committee members given adequate information to make informed recommendations and decisions?



	YES	NO	TOTAL
Q1: Grants	100%	0%	3%
	1	0	1
Q1: Marketing	100%	0%	10%
	3	0	3
Q1: Diversity, Equity & Inclusion (formerly Legacy)	100%	0%	20%
	6	0	6
Q1: Technology	100%	0%	27%
	8	0	8
Q1: Safety	100%	0%	7%
	2	0	2
Q1: ASNC	0%	0%	0%
	0	0	0
Q1: ISPC	100%	0%	3%
	1	0	1
Q1: BFPC	100%	0%	30%
	9	0	9
Total Respondents	30	0	30

### Q6 Please rate your level of agreement with the following statements:







Strongly agree 🛛 Agree

Disagree Strongly disagree

All members are encouraged to be actively involved.	
---	--

	STRONGLY AGREE	AGREE	DISAGREE	STRONGLY DISAGREE	TOTAL
Q1: Grants	100%	0%	0%	0%	3%
	1	0	0	0	1
Q1: Marketing	67%	33%	0%	0%	10%
	2	1	0	0	3
Q1: Diversity, Equity & Inclusion (formerly Legacy)	83%	17%	0%	0%	20%
	5	1	0	0	6

Q1: Technology	88%	13%	0%	0%	27%
	7	1	0	0	8
Q1: Safety	100%	0%	0%	0%	7%
	2	0	0	0	2
Q1: ASNC	0%	0%	0%	0%	0%
	0	0	0	0	0
Q1: ISPC	100%	0%	0%	0%	3%
	1	0	0	0	1
Q1: BFPC	67%	33%	0%	0%	30%
	6	3	0	0	9

Discussions are collegial, and differing opinions are respected.

	STRONGLY AGREE	AGREE	DISAGREE	STRONGLY DISAGREE	TOTAL
Q1: Grants	100%	0%	0%	0%	3%
	1	0	0	0	1
Q1: Marketing	67%	33%	0%	0%	10%
	2	1	0	0	3
Q1: Diversity, Equity & Inclusion (formerly Legacy)	100%	0%	0%	0%	20%
	6	0	0	0	6
Q1: Technology	100%	0%	0%	0%	27%
	8	0	0	0	8
Q1: Safety	100%	0%	0%	0%	7%
	2	0	0	0	2
Q1: ASNC	0%	0%	0%	0%	0%
	0	0	0	0	0
Q1: ISPC	100%	0%	0%	0%	3%
	1	0	0	0	1
Q1: BFPC	67%	33%	0%	0%	30%
	6	3	0	0	9

Participation in the committee is meaningful and important to me.

	STRONGLY AGREE	AGREE	DISAGREE	STRONGLY DISAGREE	TOTAL
Q1: Grants	100%	0%	0%	0%	3%
	1	0	0	0	1
Q1: Marketing	100%	0%	0%	0%	10%
	3	0	0	0	3
Q1: Diversity, Equity & Inclusion (formerly Legacy)	100%	0%	0%	0%	20%
	6	0	0	0	6
Q1: Technology	75%	25%	0%	0%	27%
	6	2	0	0	8
Q1: Safety	50%	50%	0%	0%	7%
	1	1	0	0	2
Q1: ASNC	0%	0%	0%	0%	0%
	0	0	0	0	0
Q1: ISPC	100%	0%	0%	0%	3%
	1	0	0	0	1
Q1: BFPC	78%	22%	0%	0%	30%
	7	2	0	0	9

The committee charge is understood and the members work towards fulfilling the charge.

	<b>0 0</b>				
	STRONGLY AGREE	AGREE	DISAGREE	STRONGLY DISAGREE	TOTAL
Q1: Grants	100%	0%	0%	0%	3%
	1	0	0	0	1
Q1: Marketing	67%	0%	33%	0%	10%
	2	0	1	0	3
Q1: Diversity, Equity & Inclusion (formerly Legacy)	83%	17%	0%	0%	20%
	5	1	0	0	6
Q1: Technology	75%	25%	0%	0%	27%
	6	2	0	0	8
Q1: Safety	50%	50%	0%	0%	7%
	1	1	0	0	2

Q1: ASNC	0%	0%	0%	0%	0%
	0	0	0	0	0
Q1: ISPC	100%	0%	0%	0%	3%
	1	0	0	0	1
Q1: BFPC	56%	44%	0%	0%	30%
	5	4	0	0	9

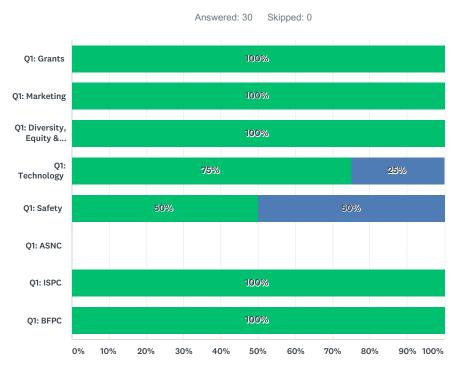
The purpose of the committee aligns well with the college mission.

Overall I am satisfied with the committee's performance.

	STRONGLY AGREE	AGREE	DISAGREE	STRONGLY DISAGREE	TOTAL
Q1: Grants	100%	0%	0%	0%	3%
	1	0	0	0	1
Q1: Marketing	100%	0%	0%	0%	10%
	3	0	0	0	3
Q1: Diversity, Equity & Inclusion (formerly Legacy)	100%	0%	0%	0%	20%
	6	0	0	0	6
Q1: Technology	88%	13%	0%	0%	27%
	7	1	0	0	8
Q1: Safety	50%	50%	0%	0%	7%
	1	1	0	0	2
Q1: ASNC	0%	0%	0%	0%	0%
	0	0	0	0	0
Q1: ISPC	100%	0%	0%	0%	3%
	1	0	0	0	1
Q1: BFPC	67%	33%	0%	0%	30%
	6	3	0	0	9

	STRONGLY AGREE	AGREE	DISAGREE	STRONGLY DISAGREE	TOTAL
Q1: Grants	100%	0%	0%	0%	3%
	1	0	0	0	1
Q1: Marketing	67%	33%	0%	0%	10%
	2	1	0	0	3
Q1: Diversity, Equity & Inclusion (formerly Legacy)	83%	17%	0%	0%	20%
	5	1	0	0	6
Q1: Technology	88%	13%	0%	0%	27%
	7	1	0	0	8
Q1: Safety	50%	50%	0%	0%	7%
	1	1	0	0	2
Q1: ASNC	0%	0%	0%	0%	0%
	0	0	0	0	0
Q1: ISPC	100%	0%	0%	0%	3%
	1	0	0	0	1
Q1: BFPC	56%	44%	0%	0%	30%
	5	4	0	0	9

## Q7 Do you regularly communicate with the members of the constituent group you represent regarding key items discussed and actions taken during committee meetings?



Yes	No
-----	----

	YES	NO	TOTAL
Q1: Grants	100%	0%	3%
	1	0	1
Q1: Marketing	100%	0%	10%
	3	0	3
Q1: Diversity, Equity & Inclusion (formerly Legacy)	100%	0%	20%
	6	0	6
Q1: Technology	75%	25%	27%
	6	2	8
Q1: Safety	50%	50%	7%
	1	1	2
Q1: ASNC	0%	0%	0%
	0	0	0
Q1: ISPC	100%	0%	3%
	1	0	1
Q1: BFPC	100%	0%	30%
	9	0	9
Total Respondents	27	3	30

# Q8 Is there something that you would recommend to help the committee function more effectively?

Answered: 13 Skipped: 17

	IS THERE SOMETHING THAT YOU WOULD RECOMMEND TO HELP THE COMMITTEE FUNCTION MORE EFFECTIVELY?	TOTAL
Q1: Grants	0% 0	0% 0
Q1: Marketing	100% 1	8% 1
Q1: Diversity, Equity & Inclusion (formerly Legacy)	100% 3	23% 3
Q1: Technology	100% 4	31% 4
Q1: Safety	100% 1	8% 1
Q1: ASNC	0% 0	0% 0
Q1: ISPC	0% 0	0% 0
Q1: BFPC	100% 4	31% 4
Total Respondents	13	13

## Q9 Please make suggestions on how this evaluation (survey) could be improved:

Answered: 4 Skipped: 26

	PLEASE MAKE SUGGESTIONS ON HOW THIS EVALUATION (SURVEY) COULD BE IMPROVED:	TOTAL
Q1: Grants	0% 0	0% 0
Q1: Marketing	100% 1	25% 1
Q1: Diversity, Equity & Inclusion (formerly Legacy)	0% 0	0% 0
Q1: Technology	100% 2	50% 2
Q1: Safety	100% 1	25% 1
Q1: ASNC	0% 0	0% 0
Q1: ISPC	0% 0	0% 0
Q1: BFPC	0% 0	0% 0
Total Respondents	4	4