

\*\*Extraordinary Assumptions: There are a lot of different data sources in this report not all of them match but aid to provide an overall picture of the current situation. COVID-19 Data Source Comparison - https://covid-19.splunkforgood.com/covid 19 datasource comparison

## Daily Situation Summary Wednesday, January 6, 2021 As of 10:00 AM

**COVID-19 by the Numbers** 

1/6/2021	Riverside	Imperial	Kern	Los Angeles*	Orange	San Bernardino	San Diego	San Luis Obispo	Santa Barbara	Ventura	Mono*	Inyo	So-Cal Region	California	United States	Global
Total Cases	200,439	23,165	68,257	823,783	174,869	212,522	172,845	12,027	19,063	46,456	895	627	1,686,691	2,482,226	20,960,096	84,780,171
New Cases	3,630	130	839	10,761	2,411	1,654	1,814	82	328	1,442	2	4	22,258	29,892	227,692	303,579
Total Cases Per Capita	8,121	12,087	7,361	8,031	5,416	9,584	5,128	2,635	4,296	5,448	6,411	3,398	7,172	6,186	6,336	10,958
New Cases Per Capita	147.07	67.83	90.48	104.91	74.68	74.59	53.82	17.97	73.92	169.10	14.33	21.68	820	74.49	68.83	39.24
Recovered	<u>132,254</u>	20,921	<u>20,841</u>	Not Reported	100,658	<u>190,129</u>	<u>130,444</u>	<u>9,011</u>	<u>16,741</u>	<u>37,730</u>	Not Reported	<u>518</u>	638,406 +	<u>1,058,076</u>	12,890,608	<u>62,859,001</u>
Total Deaths	2,098	434	518	11,071	1,926	1,450	1,654	90	173	297	4	22	19,219	27,462	356,005	1,853,525
New Deaths	2	14	0	221	0	1	56	2	7	8	0	0	311	459	3,541	4,788
Deaths Per Capita	85.00	226.46	55.86	107.93	59.66	65.39	49.07	19.72	38.99	34.83	28.65	119.22	81.72	68.43	107.62	239.58
Presumptive active cases	66,087	1,810	46,898		72,285	20,943	40,747	2,926	2,149	8,429	_	87	215,463 +	1,396,688	7,713,483	20,067,645
% of State's Cases	8.07%	0.93%	2.75%	33.19%	7.04%	8.56%	6.96%	0.48%	0.77%	1.87%	0.04%	0.03%	67.95%	11.84%	24.72%	
Currently in Hospitals	1,731	173	422	8,422	2,291	1,862	1,646	66	173	432	0	0	16,796	22,820		
Total Hospital Beds	3,657	265	1,165	20,495	6,076	4,107	6,746	460	598	1,220	17	29	43,670	68,974		
Total Adult ICU Beds**	378	28	155	2,005	552	387	544	48	79	123	2	4	4,150	7,011		
Currently in ICU	343	64	86	1,663	485	352	383	16	55	85	0	2	3,448	4,636		
ICU Beds Available	23	4	14	313	85	53	218	13	17	22	2	2	752	1,304		
% of Adult ICU Available***	6.1%	14.3%	9.0%	15.6%	15.4%	13.7%	40.1%	27.1%	21.5%	17.9%	100.0%	50.0%	18.1%	18.6%		
Case Fatality Rate	1.047%	1.874%	0.759%	1.344%	1.101%	0.682%	0.957%	0.748%	0.908%	0.639%	0.447%	3.509%	1.139%	1.106%	1.698%	2.186%
Population*	2,468,145	191,649	927,251	10,257,557	3,228,519	2,217,398	3,370,418	456,373	443,738	852,747	13,961	18,453	23,518,958	40,129,160	330,792,000	7,734,669,700
% of Population	6.15%	0.48%	2.31%	25.56%	8.05%	5.53%	8.40%	1.14%	1.11%	2.13%	0.03%	0.05%	58.61%	0.75%	2.7092%	

Sources: CDPH, WHO, CDC, Local County Data

The date for which case statistics and hospital data were reported. Hospital COVID data are self-reported through a portal managed by the California Hospital Association and pulled at 2pm. COVID case statistics are reported by local health departments to CalREDIE and are pulled at 2pm. Hospital data and case statistics are integrated by the California Department of Technology and made available through the Open Data Portal the following morning. CA Open Data Portal is at least 24 Hours behind although a backlog of new case reports at the State level has ostensibly been cleared, some County dashboards still contain notes that indicate data are missing. \*California Demographics from State Database Blueprint Data Chart 12-15-20 & census.gov . Presumptive active cases - A calculation (Total Cases - Recovered - Dead) (\* LA and Mono County does not report recovery rates)

More detail on page 5

(((TESTING \*\* (HEALTH\_FAC\_BEDS\_202012091 State database (Bed Capacity Type = INTENSIVE CARE )-"children\*"= Total Adult ICU Beds. \*\*\* Calculation (ICU beds available/Total ICU Beds)=% of adult ICU Available))) Differences from the state calculations and the ICU information above are because of different filters. The State data filters out specialty care hospitals that don't contribute significantly to COVID care, and I am not sure which ones they are at this time.

News

More detail on page 2

Americas' Regional Data

**US Data** 

**State Data** 

More detail on page 9

**Riverside County Data** 

Weather

More detail on page 17

More detail on page 4

More detail on page 13

Prepared by Justin Czerniak justin.czerniak@norcocollege.edu

Page 1 of 17

**News** – The collection of news articles is related to COVID-19. The inclusion or order of articles is not intended to reflect their importance, nor is it intended to endorse the political viewpoints or affiliations included in news coverage.

# States call in National Guard and train volunteers to help boost vaccination pace as US hits a Covid-19 daily death toll record

- As numbers climb, governors are now taking new measures to get the distributed vaccines into arms faster, including mobilizing National Guard members and training more volunteers to administer vaccines.
- The federal government's Operation Warp Speed said it distributed more than 3 million vaccines on Tuesday -- bringing the US total of distributed vaccines to more than 19 million. Earlier Tuesday, Centers for Disease Control and Prevention data showed 17 million doses had been distributed and more than 4.8 million had been administered.
- That means only about 28% of the distributed doses have been administered. https://www.cnn.com/2021/01/06/health/us-coronavirus-wednesday/index.html

# After a freezer filled with Covid-19 vaccines broke, a California hospital scrambled to administer more than 800 doses in about 2 hours

- When a freezer that was used to store the Moderna Covid-19 vaccine at a Northern California hospital broke, officials soon realized they only had about two hours to administer the more than 800 doses that were inside.
- The executive team at Mendocino County's Adventist Health Ukiah Valley Medical Center was notified during a safety inspection Monday morning that a freezer was found to be at room temperature, Judson Howe, of Adventist Health, told CNN. And the alarm that was supposed to alert staff of the temperature change had also malfunctioned.
- Hospital officials contacted Moderna but did not hear back. So, the hospital decided to race the clock and administer the vaccines.
- "It was our main focus to make sure that we got every single vaccine into every arm. We reached out to the county public health officer and informed them of the situation and with a collaborative approach, we were able to administer all 830 vaccines in a matter of two hours," Howe said.

https://www.cnn.com/2021/01/06/us/california-broken-freezer-vaccines-trnd/index.html

#### Pharmacist Arrested, Accused Of Destroying More Than 500 Moderna Vaccine Doses

- A Milwaukee pharmacist was arrested accused of "tampering with and causing the destruction" of more than 550 doses of the Moderna vaccine against the coronavirus.
- In a statement, Grafton Police Department officials said the pharmacist now fired from the Advocate Aurora Health hospital system — was arrested on recommended charges of first-degree recklessly endangering safety, adulterating a prescription drug and criminal damage to property.

https://www.npr.org/2020/12/31/952536531/pharmacist-arrested-accused-of-destroying-more-than-500-moderna-vaccine-doses

**RELATED** 

#### US pharmacist destroyed 500 doses of Moderna vaccine believing they change human DNA

https://www.indiatoday.in/coronavirus-outbreak/story/moderna-vaccine-doses-destroyed-by-us-pharmacist-fearing-dna-change-1756403-2021-01-06

#### Six cases of new UK COVID-19 variant confirmed in Southern California

• Gov. Gavin Newsom on Monday said there are now six confirmed cases of the new strain of the coronavirus in Southern California, including two in San Bernardino County.

https://www.foxla.com/news/six-new-cases-of-covid-19-variant-confirmed-in-southern-california

#### Your dentist may be able to give you a COVID-19 vaccine shot soon

- California Governor Gavin Newsom announced on Monday that the state is working aggressively to accelerate the pace of the vaccine shots in California.
- To help speed up the pace, the governor will not only increase the number of distribution sites, but also expand the list of those who can distribute the vaccine.
- Health workers like pharmacy techs, clinicians, and even dentists will start administering the vaccine, a move some say is necessary.
- "All hands on deck the more we can administer this vaccine, the better," says Dr. Judee Tippett-Whyte, the president of the California Dental Association.Before being able to vaccinate, dentists would need to complete a 3-4 hour online CDC training on the COVID-19 shot.

https://abc30.com/dentist-covid-vaccine-california-coronavirus-where-to-get/9365827/

#### Riverside County officials warn of new COVID scam targeting SoCal Edison customers

- Riverside County District Attorney's Office shared a photo of a postcard, which the agency says
  fraudulently advertises a program to help cut electricity bills for people who have been working from
  home during the pandemic.
- If you receive a phone call from someone claiming to be from the utility, officials say you should not call that number back.
- Officials stressed that people should only call SoCal Edison's customer service center number or the number that appears on your bill.

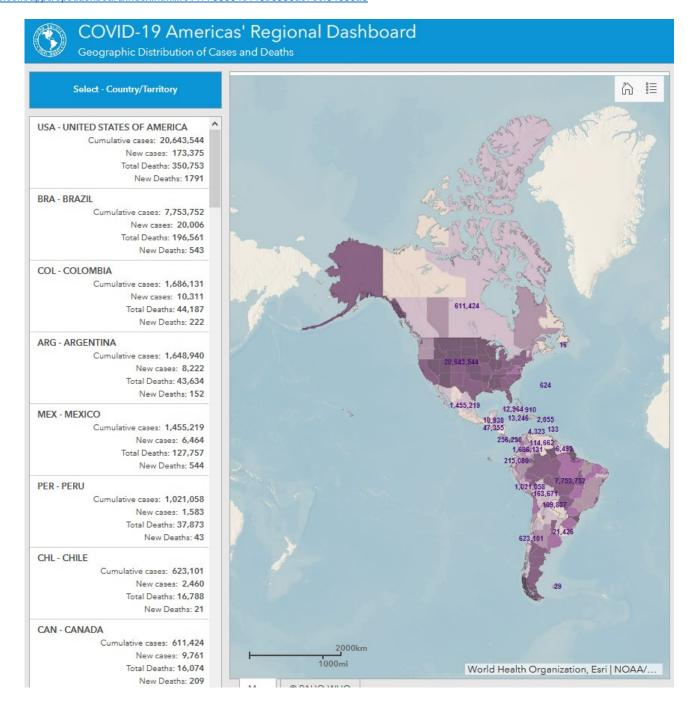
https://abc7.com/riverside-county-officials-warn-of-new-scam-targeting-sce-customers/9377683/



#### Corona-Norco USD Halts Reopening Of K-6 Classes

- With the pandemic raging, the Corona-Norco Unified School District has voted to postpone the return of its elementary school students to campuses based on new requirements from the state.
- Last week, the CNUSD board voted 3-2 to hold off on reopening to ensure the district's School Reopening and Safety Plan is in alignment with the new guidance from the state, CNUSD Superintendent Dr. Sam Buenrostro said in a January 2 letter to district families.

https://patch.com/california/lakeelsinore-wildomar/corona-norco-usd-halts-reopening-k-6-classes?utm\_term=article-slot-2&utm\_source=newsletter\_daily&utm\_medium=email&utm\_campaign=newsletter\_





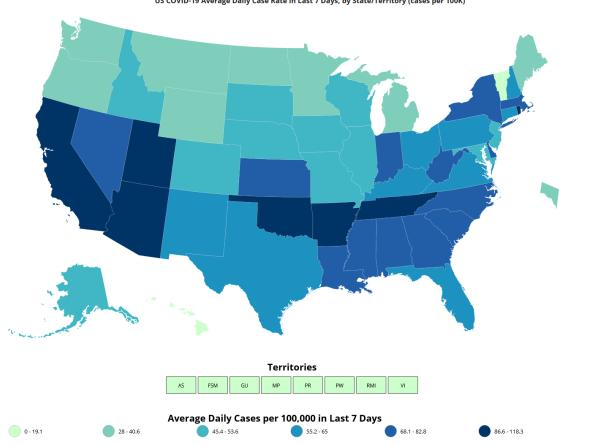
#### United States COVID-19 Cases and Deaths by State

Reported to the CDC since January 21, 2020



View: Time period: Metric: Cases Last 7 Days ○ Count O Deaths O Since Jan 21, 2020 Rate per 100,000

US COVID-19 Average Daily Case Rate in Last 7 Days, by State/Territory (cases per 100K)





#### **CDC Whats New**

https://www.cdc.gov/coronavirus/2019-ncov/whats-new-all.html

- EARLY RELEASE: Allergic Reactions Including Anaphylaxis After Receipt of the First Dose of Pfizer-BioNTech COVID-19 Vaccine United States, December 14-23, 2020 Wednesday, January 06, 2021
- CDC Media Telebriefing: Update on COVID-19 Wednesday, January 06, 2021
- Returning to Work Wednesday, January 06, 2021
- Guidance for Administrators in Parks and Recreational Facilities Wednesday, January 06, 2021
- Interim Laboratory Biosafety Guidelines for Handling and Processing Specimens Associated with Coronavirus Disease 2019 (COVID-19) Wednesday, January 06, 2021
- Interim Guidelines for Collecting, Handling, and Testing Clinical Specimens for COVID-19 Wednesday, January 06, 2021
- Cases in the U.S. Tuesday, January 05, 2021
- Workplaces and Businesses Tuesday, January 05, 2021
- Things to Know about the COVID-19 Pandemic Tuesday, January 05, 2021
- 8 Things to Know about Vaccine Planning Tuesday, January 05, 2021
- Considerations for Owners and Operators of Multifamily Housing Including Populations at Increased Risk for Complications from COVID-19 Tuesday, January 05, 2021
- Contact Tracing Tuesday, January 05, 2021
- Reopening Guidance for Cleaning and Disinfecting Public Spaces, Workplaces, Businesses, Schools, and Homes Tuesday, January 05, 2021
- Cases in the U.S. Monday, January 04, 2021
- Federal Register Notice: Temporary Halt in Residential Evictions to Prevent the Further Spread of COVID-19 Monday, January 04, 2021
- Strategies for Protecting K-12 School Staff from COVID-19 Monday, January 04, 2021
- COVID-19 Employer Information for Rail Transit Operators Monday, January 04, 2021
- COVID-19 Travel Recommendations by Country Monday, January 04, 2021
- After You Travel Monday, January 04, 2021
- Considerations for Election Polling Locations and Voters Monday, January 04, 2021
- Clinical Questions about COVID-19: Questions and Answers Monday, January 04, 2021
- <u>Interim Guidance for Businesses and Employers Responding to Coronavirus Disease 2019 (COVID-19), May 2020</u> Monday, January 04, 2021
- Emerging SARS-CoV-2 Variants Sunday, January 03, 2021
- New Variant of Virus that Causes COVID-19 Detected Sunday, January 03, 2021
- Staffing Resources Saturday, January 02, 2021
- Information about the Moderna COVID-19 Vaccine Friday, January 01, 2021
- Information about the Pfizer-BioNTech COVID-19 Vaccine Friday, January 01, 2021
- Impact of COVID-19 Pandemic on Global Poliovirus Surveillance Thursday, December 31, 2020

#### **CDC** Guidance

https://www.cdc.gov/coronavirus/2019-ncov/communication/guidance-list.html?Sort=Date%3A%3Adesc

#### Interim Guidelines for Collecting, Handling, and Testing Clinical Specimens for COVID-19

Interim guidelines for healthcare providers and local and state health departments on collecting, handling, and testing clinical specimens for coronavirus disease 2019 (COVID-19). Date: 1/5/21

Audience: Laboratories, Nurses, Physician assistants

#### Interim Laboratory Biosafety Guidelines for Handling and Processing Specimens Associated with Coronavirus Disease 2019 (COVID-19)

General and specific biosafety guidelines for handling SARS-CoV-2 specimens. Date: 1/5/21

Audience: <u>Laboratories</u>

#### Guidance for Cleaning and Disinfecting Public Spaces, Workplaces, Businesses, Schools, and Homes

Guidance for cleaning and disinfecting public spaces, workplaces, businesses, schools, and homes. Date: 1/4/21

Audience: General Public

#### Interim Guidelines for Collecting, Handling, and Testing Clinical Specimens for COVID-19

Interim guidelines for healthcare providers and local and state health departments on collecting, handling, and testing clinical specimens for coronavirus disease 2019 (COVID-19). Date: 1/4/21

Audience: Laboratories, Nurses, Physician assistants

#### Interim Laboratory Biosafety Guidelines for Handling and Processing Specimens Associated with Coronavirus Disease 2019 (COVID-19)

General and specific biosafety guidelines for handling SARS-CoV-2 specimens. Date: 1/4/21

Audience: <u>Laboratories</u>

#### Prioritizing Case Investigations and Contact Tracing for COVID-19 in High Burden Jurisdictions

The page provides guidance to health departments regarding prioritization recommendations for contact tracing and case investigation.

Date: 1/3/21 Audience:

#### Strategies for Protecting K-12 School Staff from COVID-19

Learn strategies for protecting K-12 school staff from COVID-19 as schools reopen. Date: 1/3/21 Audience: Educators & School Administrators, Employers, Business Owners & Community Leaders

#### Operating schools during COVID-19: CDC's Considerations

Learn how schools can protect health during COVID-19. Date: 1/3/21

Audience: Educators & School Administrators

COVID-19 By the Numbers
<a href="https://www.cdc.gov/coronavirus/2019-ncov/cdcresponse/by-the-numbers.html">https://www.cdc.gov/coronavirus/2019-ncov/cdcresponse/by-the-numbers.html</a>



# **COVID-19 RESPONSE BY THE NUMBERS**

As of January 4, 2021

Accessible: www.cdc.gov/coronavirus/2019-ncov/cdcresponse/by-the-numbers.html

	8,106	CDC personnel supporting the outbreak response	000	39.5+ million	Times people have used CDC's online Coronavirus Self-Checker
	1,494	CDC deployers who have conducted  2,830 deployments to 253 cities across the United  States and abroad	å	698,000+	Calls and emails to CDC-INFO
<b>(i)</b>	179	COVID-19 studies published in CDC's Morbidity and Mortality Weekly Report (MMWR)		2.2+ billion	Times people have looked for information on CDC websites
	4,465	Documents providing information and guidance for government agencies, businesses, and the public		2.9+ billion	Social media impressions on <b>8,717</b> CDC response-related posts
6	249+ million	COVID-19 tests conducted by public and private laboratories in the United States	<b>-</b>	46,000+	Inquiries from doctors, nurses, or other clinical staff and health departments received by CDC



cdc.gov/coronavirus

CS316565-A

# California Takes Action to Combat COVID-19 https://www.gov.ca.gov/california-takes-action-to-combat-covid-19/



https://covid19.ca.gov/https://update.covid19.ca.gov/#tophttps://www.cdph.ca.gov/Programs/CID/DCDC/Pages/Immunization/ncov2019.aspx#

#### "Safer Economy Blueprint"

https://covid19.ca.gov/safer-economy

#### Blueprint for a Safer Economy - COVID-19 and Equity

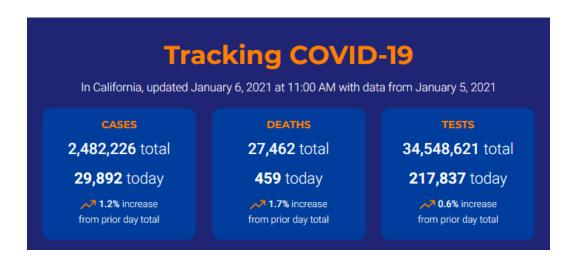
https://www.cdph.ca.gov/Programs/CID/DCDC/Pages/COVID-19/CaliforniaHealthEquityMetric.aspx https://covid19.healthyplacesindex.org/ https://map.healthyplacesindex.org/

#### Statewide industry guidance to reduce risk

https://covid19.ca.gov/industry-guidance/#top https://www.cdph.ca.gov/Programs/CID/DCDC/Pages/Guidance.aspx

#### **Data models**

https://covid19.ca.gov/data-and-tools/





covid19.ca.gov

Press Releases, Executive Orders, Media Advisories, Proclamations, and "On the Record" Column <a href="https://www.gov.ca.gov/newsroom/">https://www.gov.ca.gov/newsroom/</a>

#### California COVID-19 By the Numbers

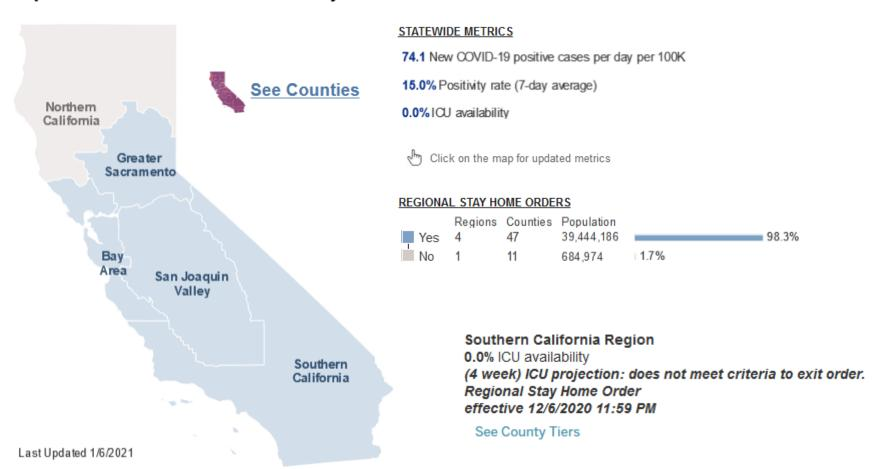


#### **Regions**

The state released a map of the five regions being measured. When a region first falls below 15% ICU bed availability, the Regional Stay Home Order goes into effect there the next evening at 11:59 PM.

- Northern California: Del Norte, Glenn, Humboldt, Lake, Lassen, Mendocino, Modoc, Shasta, Siskiyou, Tehama, Trinity
- Bay Area: Alameda, Contra Costa, Marin, Monterey, Napa, San Francisco, San Mateo, Santa Clara, Santa Cruz, Solano, Sonoma
- Greater Sacramento: Alpine, Amador, Butte, Colusa, El Dorado, Nevada, Placer, Plumas, Sacramento, Sierra, Sutter, Yolo, Yuba
- San Joaquin Valley: Calaveras, Fresno, Kern, Kings, Madera, Mariposa, Merced, San Benito, San Joaquin, Stanislaus, Tulare, Tuolumne
- Southern California: Imperial, Inyo, Los Angeles, Mono, Orange, Riverside, San Bernardino, San Diego, San Luis Obispo, Santa Barbara, Ventura

#### map to see current ICU bed availability:



#### of Community Disease Transmission Widespread Minimal Substantial **Moderate** Tier 2 Tier 3 Tier 4 Tier 1 Measure\* **Adjusted Case Rate** >7 4-7 1-3.9 <1 for Tier Assignment\*\* (Rate per 100,000 excluding prison cases, 7 day average with 7 day lag) Testing Positivity\*\*\* >8% 5-8% 2.4.9% <2% (Excluding prison cases, 7 day average with 7 day lag)

Higher Risk →

Lower Risk

Last Updated 1/5/2021



#### Guidance Documents: Coronavirus Disease 2019 (COVID-19) CDPH News Releases 2020

https://www.cdph.ca.gov/Programs/CID/DCDC/Pages/Guidance.aspx

- Order of the State Public Health Officer Hospital Surge 1/5/2021
  - o Amendment to Order of the State Public Health Officer - Hospital Surge 1/6/2021
- Blueprint for a Safer Economy 01/05/2021
  - o Proyecto para una economía más segura 12/13/2020
- Safe Schools for All Plan: Summary 12/30/2020
  - Safe Schools for All Plan: Rationale 12/30/2020
  - Safe Schools for All Plan: Science 12/30/2020
- COVID-19 Preventative Care Guidelines 12/21/2020
- Outdoor and Indoor Youth and Recreational Adult Sports 12/14/2020
- COVID-19 Ouarantine Guidance 12/14/2020
- AB 685 COVID-19 Workplace Outbreak Reporting Requirements for Local Public Health Departments 12/10/2020
- Health Alert for Individuals with Chronic Conditions in California Disproportionately Impacted by COVID-19 12/11/2020
- Allocation and Distribution Strategy for Monoclonal Antibodies 12/9/2020
- Regional Stay At Home Order 12/03/2020
  - Supplement to Regional Stay At Home Order 12/06/2020
- Limited Stay At Home Order 11/19/2020
  - o Supplement to Limited Stay At Home Order 12/22/20
  - Limited Stay At Home Order FAQ 11/19/2020
- Guidance for the Prevention of COVID-19 Transmission for Gatherings 11/13/2020

https://www.cdph.ca.gov/Programs/OPA/Pages/New-Release-2020.aspx

**State Officials Announce Latest COVID-19 Facts** 

December 31, 2020 - Today the California Department of Public Health (CDPH) announced the most recent statistics on COVID-19, including data on intensive care unit (ICU) capacity across the state.

**State Officials Announce Latest COVID-19 Facts** 

December 30, 2020 - The California Department of Public Health (CDPH) today announced the most recent statistics on COVID-19, including data on intensive care unit (ICU) capacity across the state. **State Officials Announce Latest COVID-19 Facts** 

December 29, 2020 - The California Department of Public Health (CDPH) today announced the most recent statistics on COVID-19, including data on intensive care unit (ICU) capacity across the state. **State Officials Announce Latest COVID-19 Facts** 

December 28, 2020 - The California Department of Public Health (CDPH) today announced the most recent statistics on COVID-19, including data on intensive care unit (ICU) capacity across the state. **State Officials Announce Latest COVID-19 Facts** 

December 27, 2020 - The California Department of Public Health (CDPH) today announced the most recent statistics on COVID-19, including data on intensive care unit (ICU) capacity across the state. **State Officials Announce Latest COVID-19 Facts** 

December 26, 2020 - The California Department of Public Health (CDPH) today announced the most recent statistics on COVID-19, including data on intensive care unit (ICU) capacity across the state.

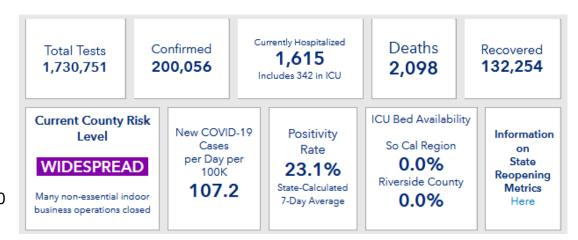
Prepared by Justin Czemier para reuniones privadas 11/13/2020 justin.czerniak@norcocollege.edu

Page 12 of 17



#### **RUHS Public Health News:**

- Remembering the COVID-19 victims December 31, 2020
- Data glitch prevents reporting of coronavirus cases for cities and zip codes on RUHS-Public Health website English / Spanish- December 15, 2020
- Updated chart provides a closer look at significant programs to help our residents, workers and businesses during the pandemic <a href="English">English</a> / <a href="Spanish">Spanish</a>- December 11, 2020



Get tested for #COVID19 with or without medical insurance at no cost to you! Make an appointment here <a href="https://gettested.ruhealth.org">https://gettested.ruhealth.org</a> #RivCoNOW #RUHealth

### **COVID-19 Vaccine**

https://www.ruhealth.org/covid-19-vaccine

#### **RUHS Public Health:**

- Riverside County health officials anticipate first shipment of COVID-19 vaccine Dec. 18 English / Spanish- December 14, 2020
- COVID-19 Vaccine Information English / Spanish December 14, 2020
- COVID-19 Vaccination Plan by Phases English / Spanish December 16, 2020

#### Resources

#### **California Covid-19 Vaccination Program Enrollment:**

- https://eziz.org/covid/enrollment/
- For more information: <a href="mailto:covidcallcenter@cdph.ca.gov">covidcallcenter@cdph.ca.gov</a> or call (833) 502-1245 <a href="mailto:cDC:Vaccine Resources">CDC: Vaccine Resources</a> December 18, 2020



Riverside County, CA - COVID 19 Vaccine Dashboard (Data as of January 3, 2021)

Vaccine Doses Allocated to Riverside County

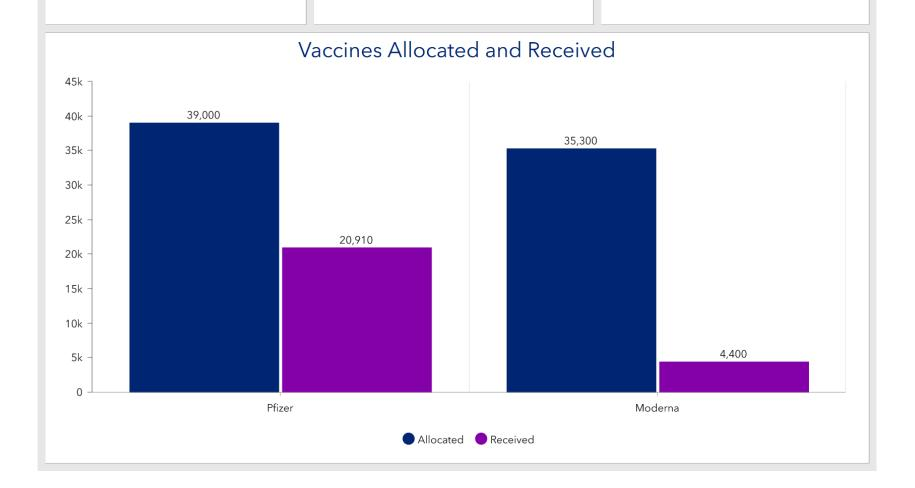
74,300

Vaccine Doses Received

25,310

Riverside County Residents Vaccinated

17,294





#### **COVID-19 Vaccine Schedule**

Together we can end the pandemic

# PHASE 1a Persons at risk of exposure to SARS-CoV-2 through their work In any role in direct health care of long-term care settings

# Vaccinating NOW Tier\* 1 N Acute Care Skilled Nursing Facilities and Assisted Living Facilities (medically vulnerable individuals) First Responders (paramedic/EMTs) Correctional Hospitals N Behavior Health (psychiatric) Dialysis Centers (staff) Pharmacies\*\*(vaccinating public) \*\*\*Assisting the county in vaccination efforts

Tier* 2  ☐ Intermediate Care Facilities ☐ Home Health and IHSS	
Home Health and IHSS	
LI FIOTHE FIGARITI AND IL 100	
☐ Public Health (field)/DPSS	
☐ Community Health Workers	
☐ Primary Care & Community Clinics	
☐ Urgent Cares (stand-alone)	

Vaccinating SOON
Tier* 3
Specialty Clinics
☐ Laboratory Workers
☐ Dental/Oral Health Clinics
<ul> <li>Pharmacy Staff (not working in setting at higher tiers)</li> </ul>
☐ Mortuary Services Industries

PHASE 1b
Persons age 75 years and older
⊢ Healthcare Personnel not included in 1-A
$\square$ Law Enforcement Personnel (firefighters, police officers, correctional officers)
Food Packing & Distribution Centers
Agriculture, Manufacturing & Grocery Workers
_ Teachers, School Staff & Childcare Providers
The High Risk for Severe Illness with Underlying Conditions
U.S. Postal Services Workers
☐ Public Transit Workers

PHASE 1c
☐ Persons 65 - 74 years
$\square$ Persons aged 16 - 64 years with Medical Conditions that Increase the Risk for Severe COVID-19
All Other Essential Workers:
☐ Transportation & Logistics
☐ Water & Waste
☐ Food Service, Shelter and Housing (e.g., Construction)
☐ Finance (e.g., Banker Tellers)
☐ Information Technology, Communications, Energy, Legal, Media & Public Safety (e.g., Engineers)
☐ Public Health Workers

Currently there are limited supplies of vaccine. This information will be updated when supplies improve

\*Phases/Tiers are determined by the ACIP (Advisory Committee on Immunization Practices/CDC) and the CDPH (California Department of Public Health – Immunization Program)

https://www.ruhealth.org/covid-19-vaccine

Revised 12/31/2020



# COVID-19 VACCINES COMING SOON

#### VACCINES AVAILABLE FOR EMPLOYEES WHO WORK IN

- Acute Care
- Skilled Nursing Facilities and Assisted Living Facilities (medically vulnerable individuals)
- First Responders (paramedic/EMTs)
- Correctional Hospitals
- Behavior Health (psychiatric)
- Dialysis Centers (staff)
- Pharmacist & Pharmacy Staff
- Intermediate Care Facilities

- Home Health and IHSS
- Public Health (field)/DPSS
- · Community Health Workers
- Primary Care & Community Clinics
- Urgent Cares (stand-alone)
- Specialty Clinics
- Laboratory Workers
- Dental/Oral Health Clinics
- Mortuary Services Industries

Vaccines are available at this time only for those individuals who work in the above settings located within Riverside County. If you work outside of the county, then please coordinate with that local health department.

#### LOCATIONS & REGISTRATION INFORMATION

Wednesday, January 6, 2021 9:00 AM – 3:00 PM Ben Clark Training Center 16902 Bundy Avenue – Room G1 & G2 Riverside, CA 92518



Thursday, January 7, 2021 9:00 AM – 3:00 PM Roy Wilson Training Center 72564 Ramon Road Thousand Palms, CA, 92276

https://cw.calvax.org/clinic/private\_registration/K7tYOi

https://cw.calvax.org/clinic/private\_registration/NBLcnW

Starting January 5, 2021, appointments for vaccines will be phased over the course of the week for those groups in Phase 1a: Including Tier 1, Tier 2 & Tier 3. More information on scheduling and prioritization will be posted with links to the Riverside University Health System Vaccine website:

https://www.ruhealth.org/covid-19-vaccine

Need Food Access - Click here

https://www.ruhealth.org/

Need Peer Support - Click here

https://www.ruhealth.org/

**Need Prescriptions Delivered - Click here** 

https://www.ruhealth.org/

Dashboard -Click here for more detailed city/community data and reports

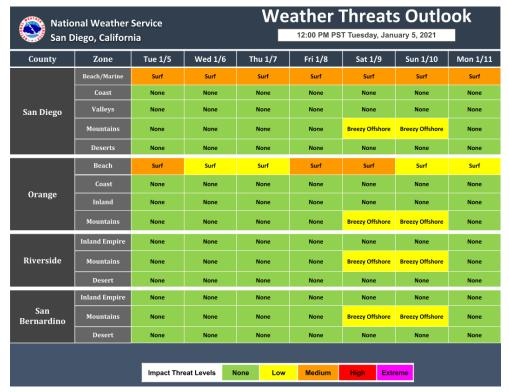
https://www.rivcoph.org/coronavirus

Daily Epidemiology Summary updated 1-5-2020 https://www.rivcoph.org/Portals/0/Documents/CoronaVirus/Jan2021/Dashboard/1/Public%20Daily COVID-19 Updates%201.5.21.pdf?ver=2021-01-05-141610-553&timestamp=1609884987187

Licensed Hospital/ICU Beds Utilization Trends updated 1-5-2020

https://www.rivcoph.org/Portals/0/Documents/CoronaVirus/Jan2021/Dashboard/1/EMD COVID-19 Metrics Public Dashboard 01-05-2021.pdf?ver=2021-01-05-155651-787&timestamp=1609891039275

#### Weather



Latest hazard threat table:

https://www.wrh.noaa.gov/sgx/event/dsstable.php

https://www.weather.gov/forecastpoints#