# NORCO COLLEGE ANNUAL INSTRUCTIONAL PROGRAM REVIEW

Discipline/Unit: Sociology

(If applicable) .	Progra	ım or	Cerunca	ate		

Please give the full title of the discipline or department. You may submit as a discipline or department as is easiest for your unit

Contact Person: Khalil Andacheh Due: April 20, 2017

Please send an electronic copy in a word document to: programreview@norcocollege.edu



Form Last Revised: February 2017

Norco College

Web Resources: <a href="http://www.rccd.edu/administration/educationalservices/ieffectiveness/Pages/ProgramReview.aspx">http://www.rccd.edu/administration/educationalservices/ieffectiveness/Pages/ProgramReview.aspx</a>

# Annual Instructional Program Review Update

# Instructions

\*Please retain this information for your discipline's/department's use (or forward to your chair).

The Annual Self-Study is conducted by each unit on each college and consists of an analysis of changes within the unit as well as significant new resource needs for staff, resources, facilities, and equipment. It should be **submitted by April 20** or the first working day following the 20<sup>th</sup> in anticipation of budget planning for the fiscal year, which begins July 1 of the *following* calendar year.

#### For Program Review data, please go to the following link:

http://www.norcocollege.edu/about/president/strategic-planning/programreview/Pages/index.aspx

The questions on the subsequent pages are intended to assist you in planning for your unit.

The forms that follow are separated into pages for ease of distribution to relevant subcommittees. **Please keep the pages separated** if possible (though part of the same electronic file), **with the headers as they appear**, and be sure to include your unit, contact person (this may change from topic to topic) and date on each page submitted. Don't let formatting concerns slow you down. If you have difficulty with formatting, Nicole C. Brown can adjust the document for you. Simply add responses to those questions that apply and forward the document to <a href="micole.brown@norcocollege.edu">nicole.brown@norcocollege.edu</a> with a request to format it appropriately.

If you cannot identify in which category your requests belong or if you have complex-funding requests, please schedule an appointment with your college's Vice President for Business Services right away. They will assist you with estimating the cost of your requests. For simple requests such as the cost of a staff member, please e-mail your Vice President. It is vital to include cost estimates in your request forms. Each college uses its own prioritization system. Inquiries regarding that process should be directed to your Vice President.

Norco: VP Business Services 951-372-7157

## Mission

Norco College serves our students, our community, and its workforce by providing educational opportunities, celebrating diversity, and promoting collaboration. We encourage an inclusive, innovative approach to learning and the creative application of emerging technologies. We provide foundational skills and pathways to transfer, career and technical education, certificates and degrees.

## Vision

Norco – creating opportunities to transform our students and community for the dynamic challenges of tomorrow.

# Strategic Plan: Goals and Objectives 2013-2018

## **Goal 1: Increase Student Achievement and Success**

#### Objectives:

- 1. Improve transfer preparedness (completes 60 transferable units with a 2.0 GPA or higher).
- 2. Improve transfer rate by 10% over 5 years.
- 3. Increase the percentage of basic skills students who complete the basic skills pipeline by supporting the development of alternatives to traditional basic skills curriculum.
- 4. Improve persistence rates by 5% over 5 years (fall-spring; fall-fall).
- 5. Increase completion rate of degrees and certificates over 6 years.
- 6. Increase success and retention rates.
- 7. Increase percentage of students who complete 15 units, 30 units, 60 units.
- 8. Increase the percentage of students who begin addressing basic skills needs in their first year.
- 9. Decrease the success gap of students in online courses as compared to face-to-face instruction.
- 10. Increase course completion, certificate and degree completion, and transfer rates of underrepresented students.

## **Goal 2: Improve the Quality of Student Life**

#### Objectives:

- 1. Increase student engagement (faculty and student interaction, active learning, student effort, support for learners).
- 2. Increase frequency of student participation in co-curricular activities.
- 3. Increase student satisfaction and importance ratings for student support services.
- 4. Increase the percentage of students who consider the college environment to be inclusive.
- 5. Decrease the percentage of students who experience unfair treatment based on diversity-related characteristics.
- 6. Increase current students' awareness about college resources dedicated to student success.

## **Goal 3: Increase Student Access**

#### Objectives:

- 1. Increase percentage of students who declare an educational goal.
- 2. Increase percentage of new students who develop an educational plan.
- 3. Increase percentage of continuing students who develop an educational plan.
- 4. Ensure the distribution of our student population is reflective of the communities we serve.
- 5. Reduce scheduling conflicts that negatively impact student completion of degrees and programs.

## **Goal 4: Create Effective Community Partnerships**

#### Objectives:

- 1. Increase the number of students who participate in summer bridge programs or boot camps.
- 2. Increase the number of industry partners who participate in industry advisory council activities.
- 3. Increase the number of dollars available through scholarships for Norco College students.
- 4. Increase institutional awareness of partnerships, internships, and job opportunities established with business and industry.
- 5. Continue the success of Kennedy Partnership (percent of students 2.5 GPA+, number of students in co-curricular activities, number of students who are able to access courses; number of college units taken).
- 6. Increase community partnerships.
- 7. Increase institutional awareness of community partnerships.
- 8. Increase external funding sources which support college programs and initiatives.

# **Goal 5: Strengthen Student Learning**

#### Objectives:

- 1. 100% of units (disciplines, Student Support Service areas, administrative units) will conduct systematic program reviews.
- 2. Increase the percentage of student learning and service area outcomes assessments that utilize authentic methods.
- 3. Increase the percentage of programs that conduct program level outcomes assessment that closes the loop.
- 4. Increase assessment of student learning in online courses to ensure that it is consistent with student learning in face-to-face courses.
- 5. Increase the number of faculty development workshops focusing on pedagogy each academic year.

## **Goal 6: Demonstrate Effective Planning Processes**

#### Objectives:

- 1. Increase the use of data to enhance effective enrollment management strategies.
- 2. Systematically assess the effectiveness of strategic planning committees and councils.
- 3. Ensure that resource allocation is tied to planning.
- 4. Institutionalize the current Technology Plan.
- 5. Revise the Facilities Master Plan.

# **Goal 7: Strengthen Our Commitment To Our Employees**

## Objectives:

- 1. Provide professional development activities for all employees.
- 2. Increase the percentage of employees who consider the college environment to be inclusive.
- 3. Decrease the percentage of employees who experience unfair treatment based on diversity-related characteristics.
- 4. Increase participation in events and celebrations related to inclusiveness.
- 5. Implement programs that support the safety, health, and wellness of our college community.

# I. Norco College Annual Instructional Program Review Update

Unit: Sociology

Contact Person: Khalil

Date: 5/27/2017

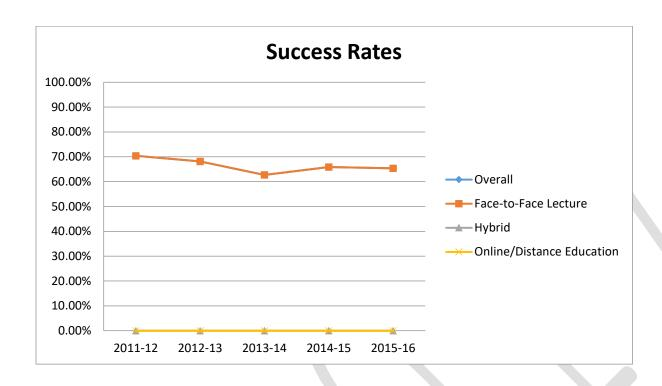
## **Trends and Relevant Data**

- 1. How does your unit support the mission of the College?
- 2. Have there been any changes in the status of your unit? (if not, please indicate with an "N/A")
  - a. Has your unit shifted departments? NO
  - b. Have any new certificates or complete programs been created by your unit? NO
  - c. Have activities in other units impacted your unit? For example, a new Multi Media Grant could cause greater demand for Art courses. NO
- 3. List and discuss your retention and success rates as well as your efficiency. If helpful, please note any differences between instruction delivery format (Online, Hybrid etc.)

  What are the changes or significant trends in the data? To what do you attribute these changes?

What are the changes or significant trends in the data? To what do you attribute these changes?

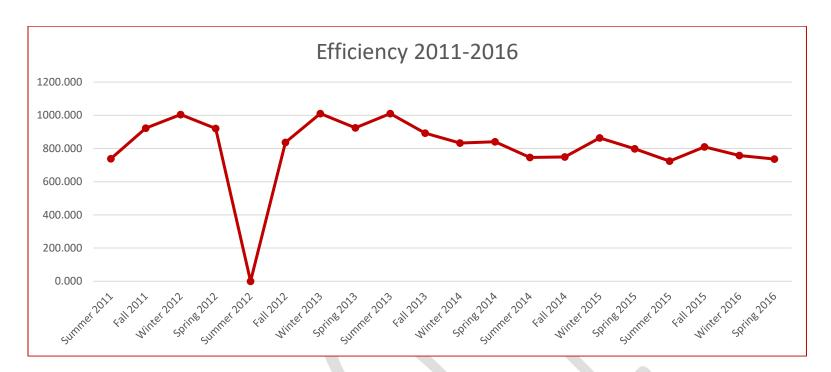
Success Rate NORCO	2011-12	2012-13	2013-14	2014-15	2015-16
Overall	70.40%	68.14%	62.68%	65.84%	65.38%
Face-to-Face Lecture	70.40%	68.14%	62.68%	65.84%	65.38%
Hybrid	0.00%	0.00%	0.00%	0.00%	0.00%
Online/Distance					
Education	0.00%	0.00%	0.00%	0.00%	0.00%



Success rate of sociology has declined almost 5% from 2011. Looking to see the reason why this decline happened, it may have multiple causes. It also was a puzzle to me, then I started looking my syllabus what I have done or what I have changed in my teaching style. All of the variables were contestant in syllabus, except the student project which I changed it from an essay type to a scientific step by step that student should start from Introduction, Review of the literature, Analyzing the findings of articles, Conclusion and bibliography. It was a new proses to students and they used to have essay type of project.

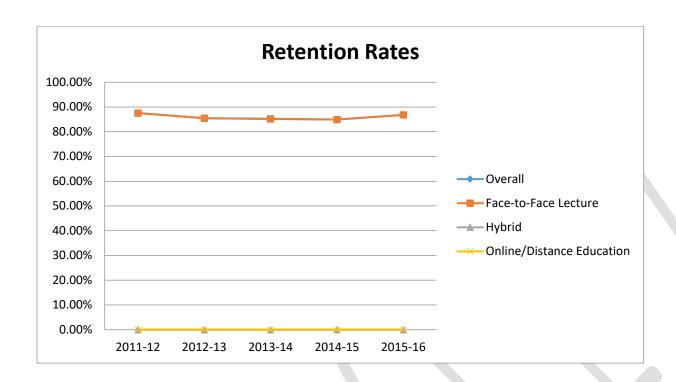
Term	Efficiency
Summer 2011	738.325
Fall 2011	922.250
Winter 2012	1004.756
Spring 2012	920.698
Summer 2012	0.000
Fall 2012	836.417
Winter 2013	1010.450
Spring 2013	924.770
Summer 2013	1009.767
Fall 2013	892.655
Winter 2014	833.050
Spring 2014	840.650
Summer 2014	746.217
Fall 2014	749.272
Winter 2015	863.224
Spring 2015	798.314
Summer 2015	723.650
Fall 2015	809.313
Winter 2016	757.325
Spring 2016	736.678
Total	842.359





As I explained in student success chart, it is very clear that changing of the syllabus and having a new way of doing research method as student project, was the only cause of decline also in efficiency rate.

<b>Retention Rate NORCO</b>	2011-12	2012-13	2013-14	2014-15	2015-16
Overall	87.55%	85.42%	85.22%	84.92%	86.79%
Face-to-Face Lecture	87.55%	85.42%	85.22%	84.92%	86.79%
Hybrid	0.00%	0.00%	0.00%	0.00%	0.00%
Online/Distance					
Education	0.00%	0.00%	0.00%	0.00%	0.00%



Small portion of retention reduction also may be related to change of student's project.

4. List the resources that you received in the last year as a result of program review. How did the resources impact student learning? If you requested resources and did not receive them, how did it impact your unit?

Last year I have received window 10 in my office. Computer which operate in classrooms very old it take long time to open power points.

# 5. What annual goals does your unit have for 2016-2017 (please list the most important first)? Please indicate if a goal is directly linked to goals in your comprehensive. How do your goals support the college mission and the goals of the Strategic Plan/Educational Master Plan?

List the goals of your unit for 2016-2017	Define activity(s) linked to the goal	Briefly explain the relationship of goal to mission and Strategic Plan/Educational Master Plan	Indicate if goal is limited to Distance Education
Primarily goal is that pay more direct attention to student success, retention and efficiency	Sociology almost has a lot of success, retention and efficiency date which comparison of date historically gives discipline more knowledge to move ahead with	(see above) The major mission of sociology discipline matches with college mission which is to prepare students to get skills make the path to transfer stage.	NO
	new adjustment.	pani to tamata orașe.	

<sup>\*</sup>Your unit may need assistance to reach its goals. Financial resources should be listed on the subsequent forms. In addition, you may need help from other units or Administrators. Please list that on the appropriate form below, or on the form for "other needs."

# Norco College Annual Instructional Program Review Update

Unit: \_Sociology\_\_\_\_

Contact Person: Khalil Andacheh\_\_\_\_\_

Teaching Assignment (e.g. Math, English)  Full-time faculty or staff (give number)  One fulltime and one contract instructor for one year.  Year 2017 discipline hired one full time instructor.	f (give number)	Part-time faculty or staff (give num	number)	Teaching Assignment (e.g. Math, English)
One fulltime and one contract instructor for one year.  Year 2017 discipline hired one full time		3		
<u> </u>			2	
				Year 2017 discipline hired one full time
Classified Staff Employed in the Unit		nit	ed Staff Employed in the U	Classifie
Staff Title Full-time staff (give number) Part-time staff (give number)	imber)	Part-time staff (give number)	Full-time staff (give number)	Staff Title

Unit Name:	
------------	--

#### 7. Staff Needs

#### NEW OR REPLACEMENT STAFF (Administrator, Faculty or Classified)<sup>1</sup>

List Staff Positions Needed for Academic Year Please justify and explain each faculty request as they pertain to the goals listed in item #3. Place titles on list in order (rank) or importance. Please state if the request impacts Distance Education.	Indicate (N) = New or (R) = Replacement	Number of years requested	Annual TCP*
1. Justification: NONE			
2. Justification:			
3. Justification:			
4. Justification:			
5. Justification:			
6. Justification:			

<sup>\*</sup> TCP = "Total Cost of Position" for one year is the cost of an average salary plus benefits for an individual. New positions (not replacement positions) also require space and equipment. Please speak with your college Business Officer to obtain accurate cost estimates. Please be sure to add related office space, equipment and other needs for new positions to the appropriate form and mention the link to the position. Please complete this form for "New" Classified Staff only. All replacement staff <u>must</u> be filled per Article I, Section C of the California School Employees Association (CSEA) contract.

Requests for staff and administrators will be sent to the <u>Business and Facilities Planning Council</u>. Requests for faculty will be sent to the <u>Academic Planning Council</u>.

<sup>&</sup>lt;sup>1</sup> If your SLO assessment results make clear that particular resources are needed to more effectively serve students, please be sure to note that in the "reason" section of this form.

Unit Name	

# 8. Equipment & Technology Not Covered by Current Budget<sup>2</sup>

List Equipment, Technology, Software or Equipment Repair Needed for Academic Year	*Indicate whether Equipment is	How many students/Staff/ departments		Use th	is link for	Annual T	<u>'CO</u> *
Please list/summarize the needs of your unit on your college below.  Please be as specific and as brief as possible.  Place items on list in order (rank) or importance. Provide the Asset Tag Number(s) for replacement requests. In the Justification, include how the item addresses the department's goals, and if it assists in remaining competitive with comparable institutions (if applicable).  Please state if the request impacts Distance Education.	for (I) = Instructional or (N) = Non- Instructional purposes	will directly benefit from this equipment/ technology?	Number of years requested	Cost per item	Number Requested	Total Cost of Request	EMP GOALS
1. Justification: NONE							
2. Justification:							
3. Justification:							
4. Justification:							
5. Justification:							

<sup>\*</sup>Instructional Equipment is defined as equipment purchased for instructional activities involving presentation and/or hands-on experience to enhance student learning and skills development (i.e. desk for student or faculty use). Non-Instructional Equipment is defined as tangible district property of a more or less permanent nature that cannot be easily lost, stolen or destroyed; but which replaces, modernizes, or expands an existing instructional program. Furniture and computer software, which is an integral and necessary component for the use of other specific instructional equipment, may be included (i.e. desk for office staff). \*\* Total Cost of Ownership requests are sent to the <a href="Business and Facilities Planning Council">Business and Facilities Planning Council</a>.

<sup>&</sup>lt;sup>2</sup> If your SLO assessment results make clear that particular resources are needed to more effectively serve students, please be sure to note that in the "reason" section of this form.

Unit Name:	
------------	--

# 9. Professional or Organizational Development Needs Not Covered by Current Budget\*3

List Professional Development Needs for Academic  Year Reasons might include in response to assessment findings or		Annı	ıal TCO*	
the need to update skills to comply with state, federal, professional organization requirements or the need to update skills/competencies. Please be as specific and as brief as possible. Some items may not have a cost per se, but reflect the need to spend current staff time differently. Place items on list in order (rank) or importance. Examples include local college workshops, state/national conferences.  Please state if the request impacts Distance Education.	Cost per item	Number Requested	Total Cost of Request	EMP Goals
1. Justification: NONE				
2. Justification:				
3.  Justification:				
4. <u>Justification:</u>				
5. <u>Justification:</u>				
6. Justification:				

<sup>\*</sup>It is recommended that you speak with the Faculty Development Coordinator to see if your request can be met with current budget.

<sup>\*\*</sup> These requests are sent to the <u>Professional Development Committee</u> for review.

<sup>&</sup>lt;sup>3</sup> If your SLO assessment results make clear that particular resources are needed to more effectively serve students, please be sure to note that in the "reason" section of this form.

Unit Name:	

**10. Student Support Services, Library, and Learning Resource Center** (see definition below\*) Services needed by your unit over and above what is currently provided by student services at your college. Requests for Books, Periodicals, DVDs, and Databases must include <a href="mailto:specific">specific</a> titles/authors/ISBNs when applicable. Do not include textbook requests. These needs will be communicated to Student Services at your college<sup>4</sup>

List Student Support Services Needs for Academic Year_ Please list/summarize the needs of your unit on your college below. Please be as specific and as brief as possible. Not all needs will have a cost, but may require a reallocation of current staff time. Please state if the request impacts Distance Education.			
1. Discipline needs year-round tutoring <u>Justification:</u>			
2. <u>Justification:</u>			
3. <u>Justification:</u>			
4.  Justification:			
5. <u>Justification:</u>			
Justification:			

<sup>\*</sup>Student Support Services include for example: tutoring, counseling, international students, EOPS, job placement, admissions and records, student assessment (placement), health services, student activities, college safety and police, food services, student financial aid, and matriculation. \* These requests are sent to the Student Services Planning Council and the Library Advisory Committee.

<sup>&</sup>lt;sup>4</sup> If your SLO assessment results make clear that particular resources are needed to more effectively serve students, please be sure to note that in the "reason" section of this form.

Jnit	Name:	

# 11. OTHER NEEDS AND LONG TERM SAFETY CONCERNS not covered by current budget<sup>5</sup>

\*\* For immediate hazards, contact your supervisor \*\*

List Other Needs that do not fit elsewhere.	Annual TCO*			
Please be as specific and as brief as possible. Not all needs will have a cost, but may require a reallocation of current staff time. Place items on list in order (rank) or importance.	Cost per item	Number Requested	Total Cost of Request	EMP Goals
1. Justification: NONE				
2. <u>Justification:</u>				
3. Justification:				
4. Justification:				
5. Justification:				
6. Justification:				

These requests are sent to the Business and Facilities Planning Council, but are not ranked. They are further reviewed as funding becomes available.

<sup>&</sup>lt;sup>5</sup> If your SLO assessment results make clear that particular resources are needed to more effectively serve students, please be sure to note that in the "reason" section of this form.

# Rubric for Annual Instructional Program Review - Part I only

Contact Person:

Reviewer: Average Score:

Δr	rea of Assessment	0	1	2	3
		No attempt	some attempt	good attempt	outstanding attempt
•	Retention, success, and efficiency rates have been identified and reflected upon.	No attempt to list retention, success, or efficiency data	Limited attempt to identify or discuss identified data	Clear attempt to identify and discuss identified data	Substantial attempt to identify and discuss/interpret identified data
	Previous recourse requests stated and impact discussed.	No resource requests discussed	Limited discussion of resource requests or limited attempt to link to student learning.	Resources discussed and clear attempt to identify student impact	Resources discussed and substantial attempt to identify student impact OR No resources were requested.
	There are annual goals for refining and improving program practices.	No annual goals stated	Limited/generic statement made regarding goal(s), lacks clarity or details	Clear statement made regarding goal(s), includes details	Well-defined statement made regarding goal(s), includes details, reasoning
£	Activities identified that support annual goals; connections made between goals/activities and Retention, Success, Enrollment, and Efficiency data.	No attempt made to identify activities	Limited/generic statement about activities; very limited attempt to connect to data from question 2 (where logical)	Clearly stated activities that support the goal(s); clear connection made to data from question 2 (where logical)	Well-defined activities that logically support the goal(s); definitive connections made to data from question 2 (where logical)
5. 1	The annual goals are linked to the Mission and Educational Master Plan (EMP) of NC.	No link between the annual goals and the Mission or EMP	Limited attempt to link goals to Mission and EMP	Clear attempt to link goals to Mission and EMP	Well defined connection made between goals and Mission and EMP
i i	Resource requests have reasons identified and completed data fields, including estimated dollar amount.	No reasons identified and incomplete data fields; or reasons identified, but incomplete or empty data field	Limited/generic/basic reasons provided, data fields completed	Clear requests for resources, all data fields fully completed	Well defined reasons for resources, all data fields fully completed
1	Linkages made between EMP/Strategic Plan Goals (SPG) with reasons for resource requests.	No linkage made between resource requests and EMP/SPG	Limited/generic/basic connection made between resource requests and EMP/SPG	Clear connection made between resource requests and EMP/SPG	Strong connection made between resource requests and EMP/SPG
	Column scores				

Additional comments:

# II. Norco College - Annual Assessment Update USE ASSESSMENT DATA FROM fall 2015-spr 16

**Purpose** –An annual review provides an opportunity for reflection on all that has been accomplished and learned from your efforts in assessment. The annual review is a time to take stock of which courses and programs have undergone some scrutiny, and subsequently should help with planning for the upcoming years. Things we might learn in one cycle of assessment might actually help us to plan assessments in the next cycle, or might facilitate changes in other courses that weren't even included in the initial assessment. To this end, please complete the following with as much detail as possible. If you have any questions, please contact either Sarah Burnett at sarah.burnett@norcocollege.edu, or Greg Aycock at greg.aycock@norcocollege.edu, or talk to your NAC representative.

1. Identify where you are in the cycle of SLO assessment for each course you assessed in *fall 2015 - spring 2016*. Each response will be individualized; this means each completed column might look a little different. You may have a course in which you are implementing improvements to close the loop on an initial assessment that was completed in a different year. You might also have a course that only has an initial assessment and you haven't yet completed any follow-up or improvement activities. (Add rows to the chart as needed.)

Course	SLO Initial	Semester	Entered	SLOs with Changes	Plan for completing	SLOs not needing Changes	SLOs involved in <b>Loop-</b>
number	Assessments	assessed	into	Made to course	identified Changes	(assumed loop-closed)	Closing assessment
	Indicate which specific SLOs were assessed in the identified course		TracDat fields Yes or No	Identify which SLOs for had Changes Made identified, & simple reasoning	Identify semester & basic plan of action	Provide clear reasoning as to why loop closed	Indicate semester initial assessment was started and semester when loop was closed. Provide rationale for why you consider the assessment loop is closed
Soc.1	All of the five discipline SLOs were assessed	Spring 2016	NO	SLOs are the same and nothing has been changed	There is no changes for discipline's SLOs	To have a logical loop closing the questions to assess SLO they were kept the same last three years to have a good comparison.	All five SLOs of discipline were involved from year 2014 until 2016 to have a good and rational for loop comparison.
				_			

2. a) How many Program Level Outcome **initial** assessments were you involved in **fall 2015 - spring 2016**? Indicate a total number per column. Name the AOE, ADT, GE and/or Certificate program.

To provide you with supportive information for this section, the following GE and AOE assessments were conducted in 2015-16: Initial assessment for GE PLO Information Competency and Technology Literacy

Closing Loop for GE PLO Self-Development and Global Awareness

A Closing the Loop Assessment for AOE in Humanity, Philosophy and The Arts

A Closing the Loop Assessment for AOE in Social and Behavioral Sciences

AOE (Area of Emphasis)	ADT (Associate for Transfer)	GE (General Education)	Certificate

b) How many Program Level Outcome **loop-closing** assessments were you involved in **fall 2015 - spring 2016**? Indicate a total number per column. Name the AOE, ADT, GE and/or Certificate program.

AOE (Area of Emphasis)	ADT (Associate for Transfer)	GE (General Education)	Certificate

3. Please describe any **Changes** you made in a course or a program in response to an assessment. Reflect on the impact you determine the changes may have had on student learning, student engagement, and/or your teaching. (Add rows as needed)

Course	Changes Made	Impact of changes on student learning, engagement,
	Please click on "Choose an item & select from the	and/or teaching
	drop down menu – content can be modified to suit	a and a same <b>g</b>
	your needs. Type in "other" approach taken	

Choose an item.	There is no change
Choose an item.	
Choose an item.	
Choose an item.	

4. Identify any assessments that indicate a modification should be made to the Course Outlines of Record (COR), the Student Learning Outcomes (SLO), or Program Level Outcomes. State the modification.

Identify COR, SLO or PLO to modify	State Suggested Modification	Reasoning	

- 5. Have you shared your assessments, outcomes, improvements etc. with your discipline? How? If not, how do you plan to do so in the future? (For a more complete answer, please include any meeting dates, agenda, and/or minutes, emails between faculty members, conversations captured in college, department, or discipline meetings include these data as an Appendix at the end of this document)
- 6. Did any of your assessments indicate that your discipline or program would benefit from specific resources in order to support student learning, and/or faculty development? If so, please explain.

Resources	Assessment	Reasoning
State the resources identified to support	Name the assessment(s) that	Briefly explain what you learned in the assessment
student learning and/or faculty development	indicated resources are needed	that indicates the resource might be beneficial
	Identify course, SLO &	
	semester	
NONE		

7. What additional support, training, etc. do you need in the coming year regarding assessment?

# **Scoring Rubric for Annual Program Review of Assessment (Part II only)**

<b>Assessment Unit Name:</b>	_Sociology	Average score
------------------------------	------------	---------------

	0	1	2	3	Comments
Initial SLO	No evidence	Limited evidence of	Clear evidence of on-	Clear and robust evidence of	
assessments	provided	on-going SLO	going SLO assessment	on-going SLO assessment	
	•	assessment	(1 complete assessment)	(2 or more complete	
		(1 incomplete	•	assessments)	
		assessment – Plan but		ŕ	
		no results)			
	0	1	2	3	
Loop Closing	No evidence	Limited evidence of	Clear evidence of loop-	Clear and robust evidence of	
Assessments	provided	Loop-closing	closing	loop-closing	
		assessment	(At least 1 Change Made	(Multiple Change Made Plans	
		(Course identified as	plan in place, or clear	in place, or very clear	
		"loop-closed", but no	reasoning of "loop	justification for "loop closed"	
		Change Plan	closed" for at least 1	for multiple initial	
		identified, or	initial assessment)	assessments)	
		reasoning provided)			
	0		2	3	
		1			
Assessment	No assessments in	Assessment completed	Assessments identified	All identified assessments	
input into	TracDat format or	are in word/pdf in	have Assessment Plan,	have a complete report (Plan	
TracDAT	Repository	Document Repository	but not all have Results	and Results) in TracDat data	
				field)	
		1	2	3	
Attempts to	No indication of	No attempts to change	Evidence of an attempt to	Multiple attempts made to	
improve student	any changes made	any courses, teaching	implement a change in a	implement changes to courses	
learning	to any courses, and	approaches, and <b>no</b>	course or teaching	or teaching approaches, or	
	no clarification	clarification or	approach provided, or	clear and supported	
	provided	reasoning as to why	simple clarifying	clarification why no	
		not	statement regarding why	improvement is needed	
			no specific improvement		
			is needed		
	0	1	2	3	
Dialogue across	No dialogue or	Limited demonstration	Clear demonstration of	Robust and systematic	
the discipline	attempt to	of dialogue or	dialogue and sharing of	dialogue and communication	
	communicate	communication within	assessment within	demonstrated within	
	results	the discipline,	discipline, department, or	discipline, department, or	
		department, college	college	college	
	0	1	2	3	
Participation in	U	Engagement in at least	2	3	
PLO assessment		1 initial PLO			
(bonus points		assessment and/or			
averaged into		Engagement in at least			
total score)		1 PLO closing-the-			
total score)	1	loop assessment fall			
		'14-spr '15			
		17-spi 13			
		1			
Total for Each		1			
Column					
Column					1