NORCO COLLEGE ANNUAL INSTRUCTIONAL PROGRAM REVIEW

Discipline/Unit: <u>History</u>

(If applicable) Program or Certificate

Please give the full title of the discipline or department. You may submit as a discipline or department as is easiest for your unit

Contact Person: <u>Stephany Kyriakos</u>

Due: April 20, 2017

Please send an electronic copy in a word document to: programreview@norcocollege.edu



Form Last Revised: November 2016

Norco College

Web Resources:

http://www.rccd.edu/administration/educationalservices/ieffectiveness/Pages/ProgramReview.aspx

Annual Instructional Program Review Update Instructions

*Please retain this information for your discipline's/department's use (or forward to your chair).

The Annual Self-Study is conducted by each unit on each college and consists of an analysis of changes within the unit as well as significant new resource needs for staff, resources, facilities, and equipment. It should be **submitted by April 20** or the first working day following the 20th in anticipation of budget planning for the fiscal year, which begins July 1 of the *following* calendar year.

For Program Review data, please go to the following link:

http://www.norcocollege.edu/about/president/strategic-planning/programreview/Pages/index.aspx

The questions on the subsequent pages are intended to assist you in planning for your unit.

The forms that follow are separated into pages for ease of distribution to relevant subcommittees. **Please keep the pages separated** if possible (though part of the same electronic file), **with the headers as they appear**, and be sure to include your unit, contact person (this may change from topic to topic) and date on each page submitted. Don't let formatting concerns slow you down. If you have difficulty with formatting, Nicole C. Brown can adjust the document for you. Simply add responses to those questions that apply and forward the document to nicole.brown@norcocollege.edu with a request to format it appropriately.

If you cannot identify in which category your requests belong or if you have complex-funding requests, please schedule an appointment with your college's Vice President for Business Services right away. They will assist you with estimating the cost of your requests. For simple requests such as the cost of a staff member, please e-mail your Vice President. It is vital to include cost estimates in your request forms. Each college uses its own prioritization system. Inquiries regarding that process should be directed to your Vice President.

Norco: VP Business Services 951-372-7157

Mission

Norco College serves our students, our community, and its workforce by providing educational opportunities, celebrating diversity, and promoting collaboration. We encourage an inclusive, innovative approach to learning and the creative application of emerging technologies. We provide foundational skills and pathways to transfer, career and technical education, certificates and degrees.

Vision

Norco – creating opportunities to transform our students and community for the dynamic challenges of tomorrow.

Strategic Plan: Goals and Objectives 2013-2018

Goal 1: Increase Student Achievement and Success

Objectives:

- 1. Improve transfer preparedness (completes 60 transferable units with a 2.0 GPA or higher).
- 2. Improve transfer rate by 10% over 5 years.
- 3. Increase the percentage of basic skills students who complete the basic skills pipeline by supporting the development of alternatives to traditional basic skills curriculum.
- 4. Improve persistence rates by 5% over 5 years (fall-spring; fall-fall).
- 5. Increase completion rate of degrees and certificates over 6 years.
- 6. Increase success and retention rates.
- 7. Increase percentage of students who complete 15 units, 30 units, 60 units.
- 8. Increase the percentage of students who begin addressing basic skills needs in their first year.
- 9. Decrease the success gap of students in online courses as compared to face-to-face instruction.
- 10. Increase course completion, certificate and degree completion, and transfer rates of underrepresented students.

Goal 2: Improve the Quality of Student Life

Objectives:

- 1. Increase student engagement (faculty and student interaction, active learning, student effort, support for learners).
- 2. Increase frequency of student participation in co-curricular activities.
- 3. Increase student satisfaction and importance ratings for student support services.
- 4. Increase the percentage of students who consider the college environment to be inclusive.
- 5. Decrease the percentage of students who experience unfair treatment based on diversity-related characteristics.
- 6. Increase current students' awareness about college resources dedicated to student success.

Goal 3: Increase Student Access

Objectives:

- 1. Increase percentage of students who declare an educational goal.
- 2. Increase percentage of new students who develop an educational plan.
- 3. Increase percentage of continuing students who develop an educational plan.
- 4. Ensure the distribution of our student population is reflective of the communities we serve.
- 5. Reduce scheduling conflicts that negatively impact student completion of degrees and programs.

Goal 4: Create Effective Community Partnerships

Objectives:

- 1. Increase the number of students who participate in summer bridge programs or boot camps.
- 2. Increase the number of industry partners who participate in industry advisory council activities.
- 3. Increase the number of dollars available through scholarships for Norco College students.
- 4. Increase institutional awareness of partnerships, internships, and job opportunities established with business and industry.
- 5. Continue the success of Kennedy Partnership (percent of students 2.5 GPA+, number of students in co-curricular activities, number of students who are able to access courses; number of college units taken).
- 6. Increase community partnerships.
- 7. Increase institutional awareness of community partnerships.
- 8. Increase external funding sources which support college programs and initiatives.

Goal 5: Strengthen Student Learning

Objectives:

- 1. 100% of units (disciplines, Student Support Service areas, administrative units) will conduct systematic program reviews.
- 2. Increase the percentage of student learning and service area outcomes assessments that utilize authentic methods.
- 3. Increase the percentage of programs that conduct program level outcomes assessment that closes the loop.
- 4. Increase assessment of student learning in online courses to ensure that it is consistent with student learning in face-to-face courses.
 - 5. Increase the number of faculty development workshops focusing on pedagogy each

Goal 6: Demonstrate Effective Planning Processes

Objectives:

- 1. Increase the use of data to enhance effective enrollment management strategies.
- 2. Systematically assess the effectiveness of strategic planning committees and councils.
- 3. Ensure that resource allocation is tied to planning.
- 4. Institutionalize the current Technology Plan.
- 5. Revise the Facilities Master Plan.

Goal 7: Strengthen Our Commitment To Our Employees

Objectives:

- 1. Provide professional development activities for all employees.
- 2. Increase the percentage of employees who consider the college environment to be inclusive.
- 3. Decrease the percentage of employees who experience unfair treatment based on diversity-related characteristics.
- 4. Increase participation in events and celebrations related to inclusiveness.
- 5. Implement programs that support the safety, health, and wellness of our college community.

I. Norco College Annual Instructional Program Review Update

| | Unit: _ | history | _ |
|---------------|------------|-------------------|---|
| Contact Perso | on: | Stephany Kyriakos | |
| Date: | _April 20, | 2017 | _ |

Trends and Relevant Data

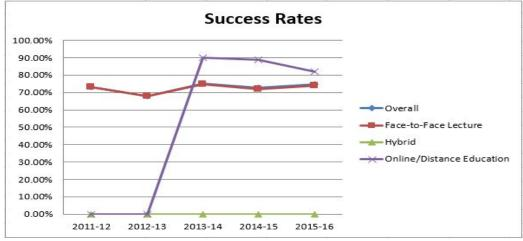
- How does your unit support the <u>mission of the College</u>?
- Have there been any changes in the status of your unit? (if not, please indicate with an "N/A")
 - Has your unit shifted departments? N/A

- Have any new certificates or complete programs been created by your unit? N/A
- Have activities in other units impacted your unit? For example, a new Multi Media Grant could cause greater demand for Art courses. N/A

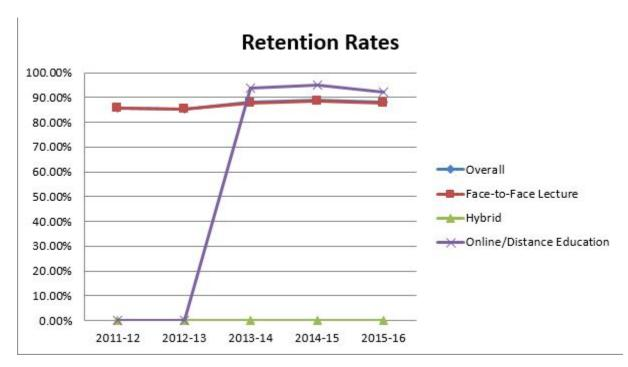
• List and discuss your retention and success rates as well as your efficiency. If helpful, please note any differences between instruction delivery formats (Online, Hybrid etc.)

What are the changes or significant trends in the data? To what do you attribute these changes?

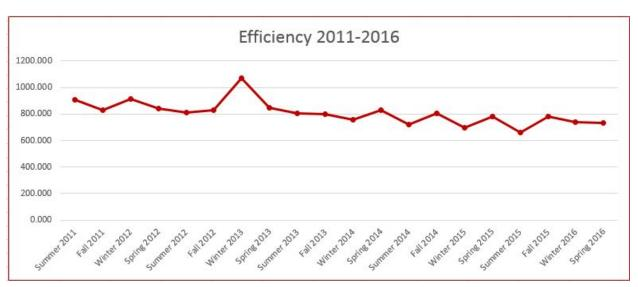
| Success Rate NORCO | 2011-12 | 2012-13 | 2013-14 | 2014-15 | 2015-16 |
|----------------------|---------|---------|---------|---------|---------|
| Overall | 73.16% | 67.81% | 75.22% | 72.64% | 74.60% |
| Face-to-Face Lecture | 73.16% | 67.81% | 74.79% | 71.88% | 73.94% |
| Hybrid | 0.00% | 0.00% | 0.00% | 0.00% | 0.00% |
| Online/Distance | | | | | |
| Education | 0.00% | 0.00% | 89.80% | 88.75% | 82.05% |



| Retention Rate NORCO | 2011-12 | 2012-13 | 2013-14 | 2014-15 | 2015-16 |
|----------------------|---------|---------|---------|---------|---------|
| Overall | 85.62% | 85.17% | 88.09% | 88.74% | 87.98% |
| Face-to-Face Lecture | 85.62% | 85.17% | 87.91% | 88.44% | 87.59% |
| Hybrid | 0.00% | 0.00% | 0.00% | 0.00% | 0.00% |
| Online/Distance | | | | | |
| Education | 0.00% | 0.00% | 93.88% | 95.00% | 92.31% |



| Term | Efficiency |
|----------------|------------|
| Summer 2011 | 908.711 |
| Fall 2011 | 826.610 |
| Winter 2012 | 911.050 |
| Spring 2012 | 839.410 |
| Summer 2012 | 812.750 |
| Fall 2012 | 828.000 |
| Winter 2013 | 1071.900 |
| Spring 2013 | 850.020 |
| Summer 2013 | 806.700 |
| Fall 2013 | 800.000 |
| Winter 2014 | 754.400 |
| Spring 2014 | 827.494 |
| Summer 2014 | 723.650 |
| Fall 2014 | 806.188 |
| Winter 2015 | 694.883 |
| Spring 2015 | 783.713 |
| Summer 2015 | 658.900 |
| Fall 2015 | 783.803 |
| Winter 2016 | 738.113 |
| Spring 2016 | 731.943 |
| Total | 811.572 |



History is consistently a major contributor to efficiency, retention, and success rates at Norco. Retention is high and stable, as is efficiency, with occasional outliers. Success rate is also relatively stable in the low 70 percent, after taking what appears to be a temporary dip of 5.5% in 2013. The success rate of online courses appears to be related to the low number of courses and the greater college experience of the students.

• List the resources that you received in the last year as a result of program review. How did the resources impact student learning? If you requested resources and did not receive them, how did it impact your unit?

We are waiting to see whether we will receive a new computer in Humanities 103 classroom. The current computer does not show all the instructor's pictures in PowerPoint.

• What annual goals does your unit have for 2016-2017 (please list the most important first)? Please indicate if a goal is directly linked to goals in your comprehensive. How do your goals support the college mission and the goals of the Strategic Plan/Educational Master Plan?

| List the goals of your unit for 2016-2017 | Define activity(s) linked to the goal | Briefly explain the relationship of goal to mission and Strategic Plan/Educational Master Plan (see above) | Indicate if goal is limited to Distance Education |
|--|--|--|---|
| Continue to use assessment to identify and improve teaching strategies | Implement changes identified in previous assessments | #1 increase student success #4 enhance academic program Mission: the study of history provides foundational skills and an important pathway to transfer programs | No |
| Assess history ADT program | Develop a plan for assessment | #1 increase student success #4 enhance academic program Mission: the study of history provides foundational skills and an important pathway to transfer programs | No |

^{*}Your unit may need assistance to reach its goals. Financial resources should be listed on the subsequent forms. In addition, you may need help from other units or Administrators. Please list that on the appropriate form below, or on the form for "other needs."

Norco College Annual Instructional Program Review Update

| Unit:History | |
|--------------------------------------|--|
| Contact Person:Stephany Kyriakos | |
| Date:April 20, 2017 | |
| Current Human Resource Status | |

Complete the Faculty and Staff Employment Grid below. Ple

• Complete the Faculty and Staff Employment Grid below. Please list full and part time faculty numbers in separate rows. Please list classified staff who are full and part time separately:

| Faculty Employed in the Unit | | | | |
|--|----------------------------|----------------------------------|--|--|
| Teaching Assignment (e.g. Math, English) | Full-time faculty or staff | Part-time faculty or staff (give | | |
| | (give number) | number) | | |
| History | 2 | 5 | | |
| | | | | |
| | | | | |
| | | | | |
| | | | | |
| | | | | |

| Classified Staff Employed in the Unit | | | |
|---------------------------------------|-------------------------------|-------------------------------|--|
| Staff Title | Full-time staff (give number) | Part-time staff (give number) | |
| IDS (shared) | 1 | | |
| | | | |

| Unit | Name: | History | |
|------|-------|---------|--|
| | | | |

Staff Needs

NEW OR REPLACEMENT STAFF (Administrator, Faculty or Classified)

| List Staff Positions Needed for Academic | Indicate (N) | Number | |
|--|------------------|-----------|----------------|
| Year 2017 | = New or (R) | of years | |
| Please justify and explain each faculty request as they pertain to the goals listed in item #3. Place titles on list | = Replacement | requested | Annual TCP* |
| in order (rank) or importance. Please state if the request impacts Distance Education. | | | |
| 1.Instructional Department Specialist Justification: Workload is too heavy for current number of IDSs. Hiring another IDS will increase student success. | New | 3 | 97,369 |
| 2. Psychologist for Health Services Justification: Psychological counseling is crucial support for our students' academic success. Students must sometimes wait a long time for an appointment. | New | 3 | 123,881 |
| 3. Disabled Student Services Specialist Justification: Increased student demand requires more staff. Hiring another DSS Specialist will increase student success. | New | 3 | 103,570 |
| 4. Justification: | | | |
| 5. Justification: | | | |
| 6. Justification: | | | |

^{*} TCP = "Total Cost of Position" for one year is the cost of an average salary plus benefits for an individual. New positions (not replacement positions) also require space and equipment. Please speak with your college Business Officer to obtain accurate cost estimates. Please be sure to add related office space, equipment and other needs for new positions to the appropriate form and mention the link to the position. Please complete this form for "New" Classified Staff only. All replacement staff <u>must</u> be filled per Article I, Section C of the California School Employees Association (CSEA) contract.

Requests for staff and administrators will be sent to the <u>Business and Facilities Planning Council</u>. Requests for faculty will be sent to the <u>Academic Planning Council</u>.

| Unit | Name: | History | | |
|------|-------|---------|--|--|
| | | | | |

• Equipment & Technology Not Covered by Current Budget

| List Equipment, Technology, Software | *Indicate whether | | Use this link for Annual TCO* | | | | |
|--|---|--|---------------------------------|---------------------|---------------------|-----------------------------|--------------------------------------|
| rechnology, software or Equipment Repair Needed for Academic Year Please list/summarize the needs of your unit on your college below. Please be as specific and as brief as possible. Place items on list in order (rank) or importance. Provide the Asset Tag Number(s) for replacement requests. In the Justification, include how the item addresses the department's goals, and if it assists in remaining competitive with comparable institutions (if applicable). Please state if the request impacts Distance Education. | Equipment is for (I) = Instructional or (N) = Non- Instructional purposes | departments will directly benefit from this equipment/ technology? | Number of years requested | Cost per item | Number Requested | Total Cost of Request | EMP GOALS |
| 1.update office computer Justification: Frequent technical problems may be related to age of computer. 2. | N | One faculty member | 1 | 1,500 | 1 | 1,500 | #4 enhance academic program |
| Justification: Justification: | | | | | | | |
| 4. Justification: | | | | | | | |
| 5. <u>Justification:</u> | | | | | | | |

* Instructional Equipment is defined as equipment purchased for instructional activities involving presentation and/or hands-on experience to enhance student learning and skills development (i.e. desk for student or faculty use). Non-Instructional Equipment is defined as tangible district property of a more or less permanent nature that cannot be easily lost, stolen or destroyed; but which replaces, modernizes, or expands an existing instructional program. Furniture and computer software, which is an integral and necessary component for the use of other specific instructional equipment, may be included (i.e. desk for office staff). ** Total Cost of Ownership requests are sent to the Business and Facilities Planning Council.

| Unit | Name: | History | |
|------|-------|---------|--|
| | | | |

Professional or Organizational Development Needs Not Covered by Current Budget*

| List Professional Development Needs for Academic Year 2017-2018 . | Annual TCO* | | | |
|--|---------------------|---------------------|--------------------------|--------------|
| Reasons might include in response to assessment findings or the need to update skills to comply with state, federal, professional organization requirements or the need to update skills/competencies. Please be as specific and as brief as possible. Some items may not have a cost per se, but reflect the need to spend current staff time differently. Place items on list in order (rank) or importance. Examples include local college workshops, state/national conferences. Please state if the request impacts Distance Education. | Cost per item | Number Requested | Total Cost of Request | EMP Goals |
| 1. <u>Justification:</u> none | | | | |
| 2. Justification: | | | | |
| 3. Justification: | | | | |
| 4. Justification: | | | | |
| 5. Justification: | | | | |
| 6. Justification: | | | | |

^{*}It is recommended that you speak with the Faculty Development Coordinator to see if your request can be met with current budget.

^{**} These requests are sent to the <u>Professional Development Committee</u> for review.

| Unit | Name: | History | |
|------|-------|---------|--|
| | | | |

• Student Support Services, Library, and Learning Resource Center (see definition below*) Services needed by your unit over and above what is currently provided by student services at your college. Requests for Books, Periodicals, DVDs, and Databases must include specific titles/authors/ISBNs when applicable. Do not include textbook requests. These needs will be communicated to Student Services at your college

| EMP GOALS |
|--------------|
| 1,2 |
| |
| |
| |
| |

^{*}Student Support Services include for example: tutoring, counseling, international students, EOPS, job placement, admissions and records, student assessment (placement), health services, student activities, college safety and police, food services, student financial aid, and matriculation. * These requests are sent to the Student Services Planning Council and the Library Advisory Committee.

| Unit I | Name: | History |
|--------|-------|---------|
|--------|-------|---------|

OTHER NEEDS AND LONG TERM SAFETY CONCERNS not covered by current budget

** For immediate hazards, contact your supervisor **

| List Other Needs that do not fit elsewhere. Please be as specific and as brief as possible. Not all needs | Annual TCO* | | | | |
|--|---------------|---------------------|--------------------------|--------------|--|
| will have a cost, but may require a reallocation of current staff time. Place items on list in order (rank) or importance. | Cost per item | Number Requested | Total Cost of Request | EMP Goals | |
| 1. none <u>Justification:</u> | | | | | |
| 2. Justification: | | | | | |
| 3. Justification: | | | | | |
| 4. Justification: | | | | | |
| 5. Justification: | | | | | |
| 6. Justification: | | | | | |

These requests are sent to the <u>Business and Facilities Planning Council</u>, but are not ranked. They are further reviewed as funding becomes available.

Rubric for Annual Instructional Program Review - Part I only

Discipline: Contact Person:

Reviewer:

Average Score:

| Area of Assessment | 0 | 1 | 2 | 3 |
|---|---|--|---|---|
| Retention, success, and efficiency rates have been identified and reflected upon. | No attempt No attempt to list retention, success, or efficiency data | some attempt Limited attempt to identify or discuss identified data | good attempt Clear attempt to identify and discuss identified data | outstanding attempt Substantial attempt to identify and discuss/interpret identified data |
| Previous recourse requests stated and impact discussed. | No resource requests discussed | Limited discussion of resource requests or limited attempt to link to student learning. | Resources discussed and clear attempt to identify student impact | Resources discussed and substantial attempt to identify student impact OR No resources were requested. |
| There are annual goals for refining and improving program practices. | No annual goals stated | Limited/generic statement made regarding goal(s), lacks clarity or details | Clear statement made regarding goal(s), includes details | Well-defined statement made regarding goal(s), includes details, reasoning |
| Activities identified that support annual goals; connections made between goals/activities and Retention, Success, Enrollment, and Efficiency data. | No attempt made to identify activities | Limited/generic statement about activities; very limited attempt to connect to data from question 2 (where logical) | Clearly stated activities that support the goal(s); clear connection made to data from question 2 (where logical) | Well-defined activities that logically support the goal(s); definitive connections made to data from question 2 (where logical) |
| The annual goals are linked to the Mission and Educational Master Plan (EMP) of NC. | No link between the annual goals and the Mission or EMP | Limited attempt to link goals to Mission and EMP | Clear attempt to link goals to Mission and EMP | Well defined connection made between goals and Mission and EMP |
| Resource requests have reasons identified and completed data fields, including estimated dollar amount. | No reasons identified and incomplete data fields; or reasons identified, but incomplete or empty data field | Limited/generic/basic reasons provided, data fields completed | Clear requests for resources, all data fields fully completed | Well defined reasons for resources, all data fields fully completed |

| Linkages made between EMP/Strategic Plan Goals (SPG) with reasons for resource requests. | No linkage made between resource requests and EMP/SPG | Limited/generic/basic connection made between resource requests and EMP/SPG | Clear connection made between resource requests and EMP/SPG | Strong connection made between resource requests and EMP/SPG |
|--|---|--|--|---|
| Column scores | | | | |

Additional comments:

II. Norco College - Annual Assessment Update USE ASSESSMENT DATA FROM fall 2015-spr 2016

Purpose —An annual review provides an opportunity for reflection on all that has been accomplished and learned from your efforts in assessment. The annual review is a time to take stock of which courses and programs have undergone some scrutiny, and subsequently should help with planning for the upcoming years. Things we might learn in one cycle of assessment might actually help us to plan assessments in the next cycle, or might facilitate changes in other courses that weren't even included in the initial assessment. To this end, please complete the following with as much detail as possible. If you have any questions, please contact either Sarah Burnett at sarah.burnett@norcocollege.edu, or Greg Aycock at greg.aycock@norcocollege.edu, or talk to your NAC representative.

Identify where you are in the cycle of SLO assessment for each course you assessed in <u>fall 2015 - spring 2016</u>. Each response will be individualized; this means each completed column might look a little different. You may have a course in which you are implementing improvements to close the loop on an initial assessment that was completed in a different year. You might also have a course that only has an initial assessment and you haven't yet completed any follow-up or improvement activities. (Add rows to the chart as needed.)

| Course | SLO Initial | Semester | Entered | SLOs with | Plan for | SLOs not | SLOs |
|--------|--------------------|----------|---------|-------------|------------|---------------|---------------|
| number | Assessments | assessed | into | Changes | completing | needing | involved in |
| | | | TracDat | Made to | identified | Changes | Loop- |
| | Indicate | | fields | course | Changes | (assumed | Closing |
| | which | | | | | loop-closed) | assessment |
| | specific | | Yes or | Identify | Identify | | |
| | SLOs were | | No | which | semester & | Provide clear | Indicate |
| | assessed in | | | SLOs for | basic plan | reasoning as | semester |
| | the identified | | | had | of action | to why loop | initial |
| | course | | | Changes | | closed | assessment |
| | | | | Made | | | was started |
| | | | | identified, | | | and |
| | | | | & simple | | | semester |
| | | | | reasoning | | | when loop |
| | | | | | | | was closed. |
| | | | | | | | Provide |
| | | | | | | | rationale for |
| | | | | | | | why you |
| | | | | | | | consider the |
| | | | | | | | assessment |
| | | | | | | | loop is |
| | | | | | | | closed |
| | | | | | | | |
| H2 | 1,2,3,6,7,8,9 | Spr 2016 | yes | | | Students | |

| | | | | scored 86%, which met 70% |
|-----|-----------|-----------|-----|---|
| Н6 | 6 | Fall 2015 | yes | benchmark. Students scored 72%, which met 70% |
| Н6Н | All 8 | Spr 2016 | yes | benchmark. Students scored 90%, which met 80% benchmark. |
| H14 | 4,5,6 | Spr 2016 | yes | Students scored 70%, which met 70% benchmark. |
| H26 | 2,3,4,5,6 | Spr 2016 | yes | Students scored 91%, which met 70% benchmark. |

a) How many Program Level Outcome initial assessments were you involved in fall 2015 spring 2016? Indicate a total number per column. Name the AOE, ADT, GE and/or Certificate
program.

To provide you with supportive information for this section, the following GE and AOE assessments were conducted in 2015-16:

Initial assessment for GE PLO Information Competency and Technology Literacy

Closing Loop for GE PLO Self-Development and Global Awareness

A Closing the Loop Assessment for AOE in Humanity, Philosophy and The Arts

A Closing the Loop Assessment for AOE in Social and Behavioral Sciences

| AOE (Area of | ADT (Associate for | GE (General | Certificate |
|--------------|--------------------|-------------|-------------|
| Emphasis) | Transfer) | Education) | |
| 0 | 0 | 0 | 0 |

b) How many Program Level Outcome **loop-closing** assessments were you involved in **fall 2014 - spring 2015**? Indicate a total number per column. Name the AOE, ADT, GE and/or Certificate

program.

| AOE (Area of | ADT (Associate for | GE (General | Certificate |
|--------------|--------------------|-------------|-------------|
| Emphasis) | Transfer) | Education) | |
| 0 | 0 | 0 | 0 |

• Please describe any **Changes** you made in a course or a program in response to an assessment. Reflect on the impact you determine the changes may have had on student learning, student engagement, and/or your teaching. (Add rows as needed)

| Course | Changes Made Please click on "Choose an item & select from the drop down menu – content can be modified to suit your needs. Type in "other" approach taken | Impact of changes on student learning, engagement, and/or teaching |
|--------|---|--|
| | No changes. All benchmarks were met. | |
| | | |

• Identify any assessments that indicate a modification should be made to the Course Outlines of Record (COR), the Student Learning Outcomes (SLO), or Program Level Outcomes. State the modification.

| Identify COR, SLO or PLO to modify | State Suggested Modification | Reasoning |
|------------------------------------|------------------------------|-----------|
| none | | |
| | | |

· Have you shared your assessments, outcomes, improvements etc. with your discipline? How? If

not, how do you plan to do so in the future? (For a more complete answer, please include any meeting dates, agenda, and/or minutes, emails between faculty members, conversations captured in college, department, or discipline meetings – include these data as an Appendix at the end of this document)

We have had multiple fruitful conversations among faculty members sharing the results. We also exchanged ideas on teaching methods.

• Did any of your assessments indicate that your discipline or program would benefit from specific resources in order to support student learning, and/or faculty development? If so, please explain.

| Resources | Assessment | Reasoning | |
|---|---|--|--|
| State the resources identified to support student learning and/or faculty development | Name the assessment(s) that indicated resources are needed Identify course, SLO & semester | Briefly explain what you learned in the assessment that indicates the resource might be beneficial | |
| none | | | |
| | | | |

What additional support, training, etc. do you need in the coming year regarding assessment?
 We would like training on PLO and ADT assessment.

| | 0 | 1 | 2 | 3 | Comments |
|---|---|---|--|---|----------|
| Initial SLO assessments | No evidence provided | Limited evidence of on-going SLO assessment (1 incomplete assessment – Plan but no results) | Clear evidence of on-going SLO assessment (1 complete assessment) | Clear and robust evidence of on-going SLO assessment (2 or more complete assessments) | |
| | 0 | 1 | 2 | 3 | |
| Loop Closing Assessments | No evidence provided | Limited evidence of Loop-closing assessment (Course identified as "loop-closed", but no Change Plan identified, or reasoning | Clear evidence of loop-closing (At least 1 Change Made plan in place, or clear reasoning of "loop closed" for at least 1 initial assessment) | Clear and robust evidence of loop- closing (Multiple Change Made Plans in place, or very clear justification for "loop closed" for multiple initial | |
| | 0 | provided) | 2 | assessments) | |
| Assessment input into TracDAT | No assessments in TracDat format or Repository | Assessment completed are in word/pdf in Document Repository | Assessments identified have Assessment Plan, but not all have Results | All identified assessments have a complete report (Plan and Results) in TracDat data field) 3 | |
| A444 4 | NI- in direction of | 1 | 2 | | |
| Attempts to improve student learning | No indication of any changes made to any courses, and no clarification provided | No attempts to change any courses, teaching approaches, and no clarification or reasoning as to why not | Evidence of an attempt to implement a change in a course or teaching approach provided, or simple clarifying statement regarding why no specific improvement is needed | Multiple attempts made to implement changes to courses or teaching approaches, or clear and supported clarification why no improvement is needed | |
| Dialogue across the discipline | No dialogue or attempt to communicate results | Limited demonstration of dialogue or communication within the discipline, department, college | Clear demonstration of dialogue and sharing of assessment within discipline, department, or college | Robust and systematic dialogue and communication demonstrated within discipline, department, or college | |
| Participation in PLO assessment (bonus points averaged into total score) | | Engagement in at least 1 initial PLO assessment and/or Engagement in at least 1 PLO closing-the-loop assessment fall '14-spr '15 | | | |

| Total for Each | | | |
|----------------|--|--|--|
| Column | | | |
| Column | | | |