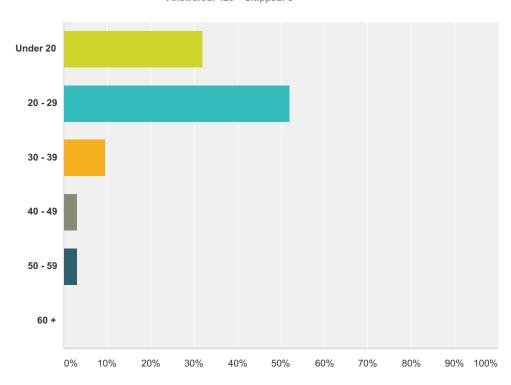
Q1 What is your age?

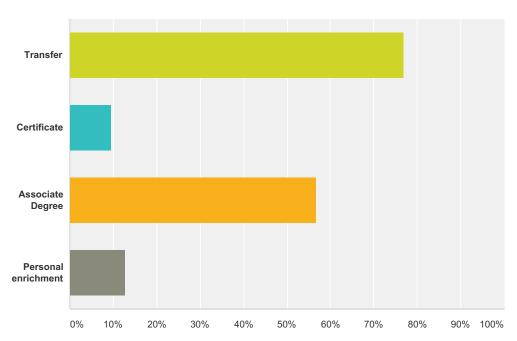
Answered: 125 Skipped: 0



Answer Choices	Responses
Under 20	32.00% 40
20 - 29	52.00% 65
30 - 39	9.60%
40 - 49	3.20%
50 - 59	3.20%
60 +	0.00%
Total Respondents: 125	

Q2 What is your program of study? (Check all that apply.)

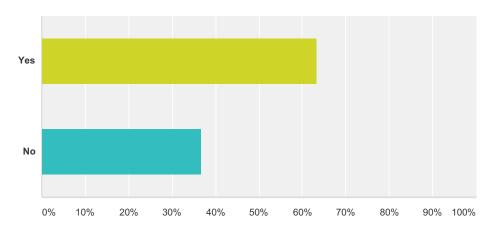
Answered: 125 Skipped: 0



Answer Choices	Responses	
Transfer	76.80%	96
Certificate	9.60%	12
Associate Degree	56.80%	71
Personal enrichment	12.80%	16
Total Respondents: 125		

Q3 Are you a full-time (enrolled in 12 or more units) student?

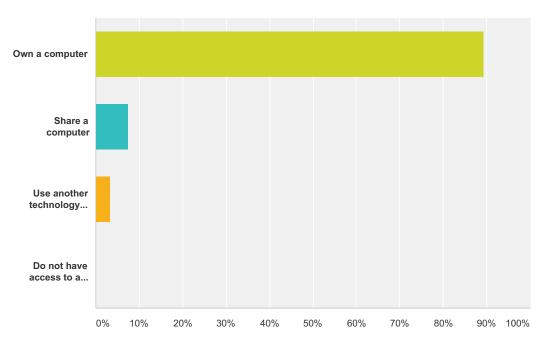
Answered: 125 Skipped: 0



Answer Choices	Responses	
Yes	63.20%	79
No	36.80%	46
Total		125

Q4 What is your access to a computer at home?

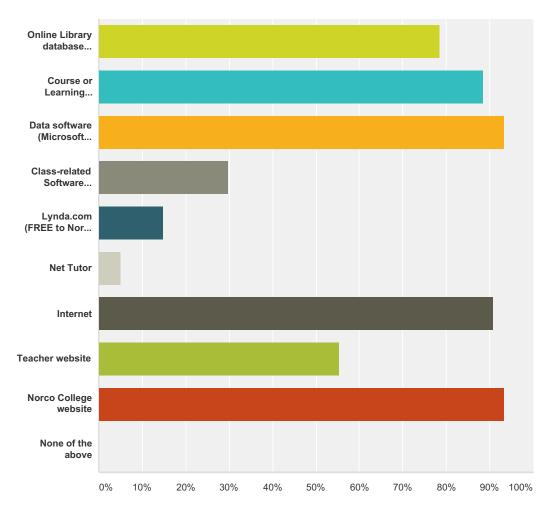
Answered: 121 Skipped: 4



Answer Choices	Responses	
Own a computer	89.26%	108
Share a computer	7.44%	9
Use another technology device such as a tablet	3.31%	4
Do not have access to a computer	0.00%	0
Total		121

Q5 What technology do you use or have used? (Check all that apply.)

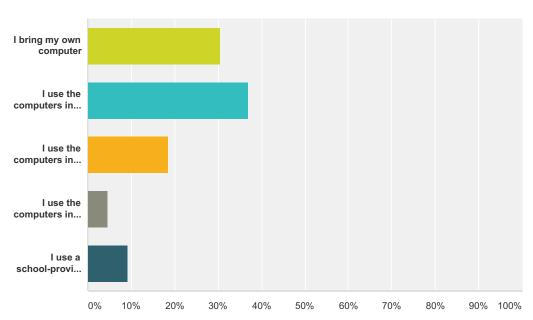
Answered: 121 Skipped: 4



Answer Choices	Responses	
Online Library database (e-books, articles, etc.)	78.51%	95
Course or Learning Management System (Blackboard)	88.43%	107
Data software (Microsoft Office, Google Docs, etc.)	93.39%	113
Class-related Software (Photoshop, AutoCad, ProTools, etc)	29.75%	36
Lynda.com (FREE to Norco College students and employees)	14.88%	18
Net Tutor	4.96%	6
Internet	90.91%	110
Teacher website	55.37%	67
Norco College website	93.39%	113
None of the above	0.00%	0
Total Respondents: 121		

Q6 Which statement best describes your access to a College computer?

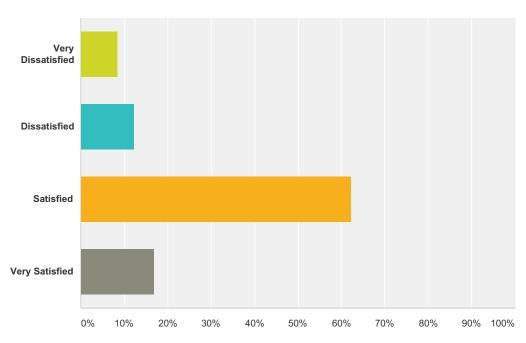
Answered: 108 Skipped: 17



Answer Choices	Responses	
I bring my own computer	30.56%	33
I use the computers in the library	37.04%	40
I use the computers in the lab	18.52%	20
I use the computers in the STEM Center	4.63%	5
I use a school-provided computer in the classroom	9.26%	10
Total		108

Q7 How satisfied are you with the performance of the College's computers?

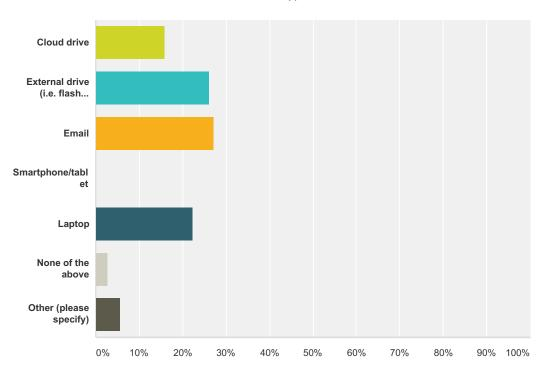
Answered: 106 Skipped: 19



Answer Choices	Responses
Very Dissatisfied	8.49% 9
Dissatisfied	12.26 % 13
Satisfied	62.26% 66
Very Satisfied	16.98% 18
Total	106

Q8 How do you store your assignments?

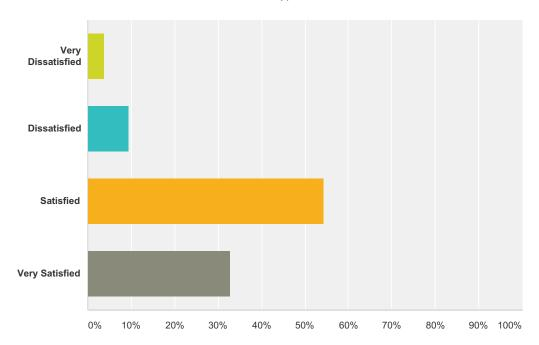
Answered: 107 Skipped: 18



Answer Choices	Responses	
Cloud drive	15.89%	17
External drive (i.e. flash drive)	26.17%	28
Email	27.10%	29
Smartphone/tablet	0.00%	0
Laptop	22.43%	24
None of the above	2.80%	3
Other (please specify)	5.61%	6
Total		107

Q9 How satisfied are you with access to a computer at Norco College? (Student computers are available in the Library, LRC, Student Activities, Career Center, and STEM Center.)

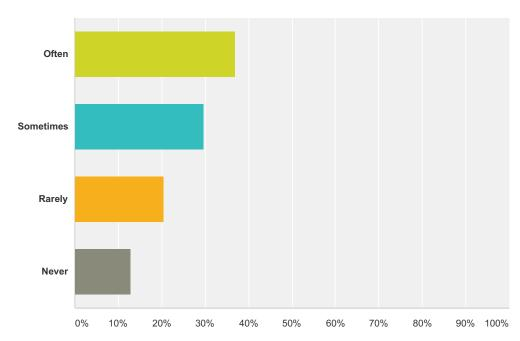
Answered: 107 Skipped: 18



Answer Choices	Responses
Very Dissatisfied	3.74% 4
Dissatisfied	9.35% 10
Satisfied	54.21% 58
Very Satisfied	32.71% 35
Total	107

Q10 How often do you use a college computer in one of the student areas? (Student computers are available in the Library, LRC, Student Activities, Career Center, and STEM Center.)

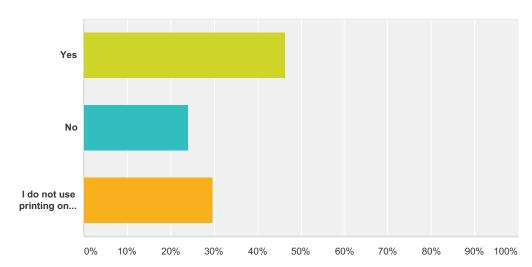




Answer Choices	Responses
Often	37.04% 40
Sometimes	29.63% 32
Rarely	20.37% 22
Never	12.96% 14
Total	108

Q11 In your opinion, are there sufficient printing options available on campus?

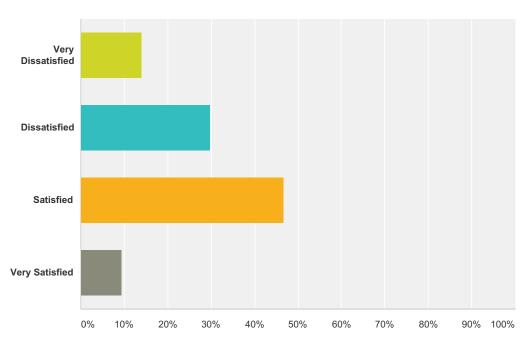
Answered: 108 Skipped: 17



Answer Choices	Responses	
Yes	46.30%	50
No	24.07%	26
I do not use printing on campus	29.63%	32
Total		108

Q12 How satisfied are you with the speed/access to the College Wi-Fi network?

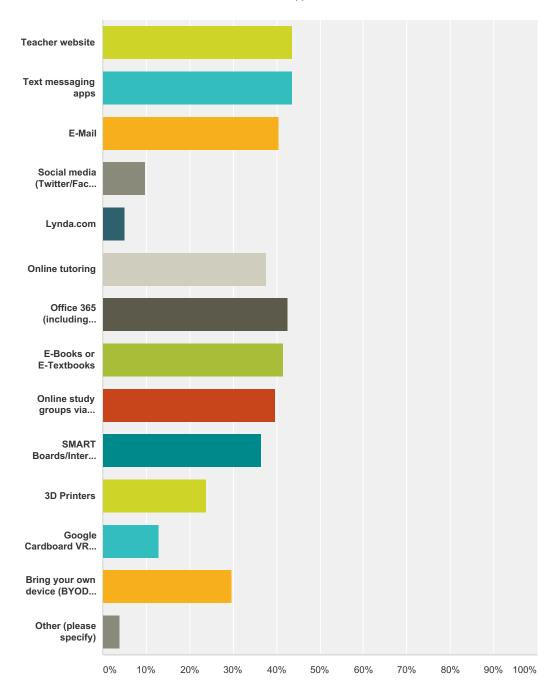
Answered: 107 Skipped: 18



Answer Choices	Res	sponses	
Very Dissatisfied	14.0	.02%	15
Dissatisfied	29.9	91%	32
Satisfied	46.7	.73%	50
Very Satisfied	9.38	35%	10
Total			107

Q13 Which technology would you like to see implemented in the classroom? (Check all that apply.)

Answered: 101 Skipped: 24

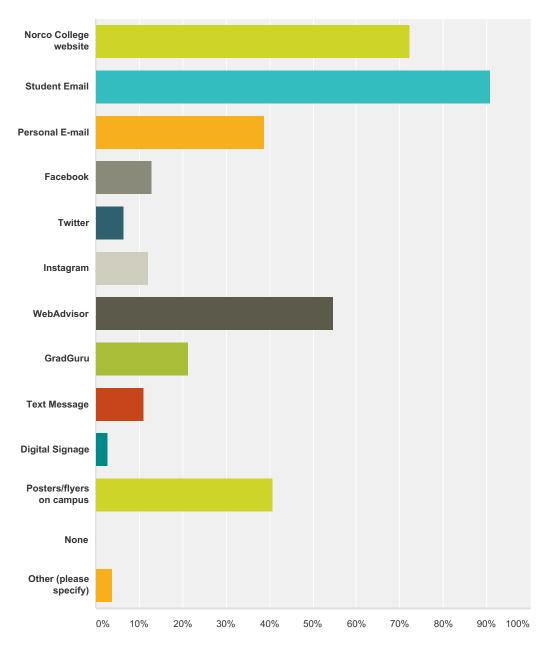


Answer Choices	Responses
Teacher website	43.56 % 44
Text messaging apps	43.56 % 44
E-Mail	40.59% 41

Social media (Twitter/Facebook)	9.90%	1
Lynda.com	4.95%	
Online tutoring	37.62%	3
Office 365 (including Excel, Word, Outlook, PowerPoint, Publisher, OneDrive, Skype, etc.)	42.57%	4
E-Books or E-Textbooks	41.58%	4
Online study groups via social studying sites	39.60%	
SMART Boards/Interactive White Boards	36.63%	;
3D Printers	23.76%	2
Google Cardboard VR Headgear	12.87%	
Bring your own device (BYOD) for sharing ideas	29.70%	
Other (please specify)	3.96%	
Il Respondents: 101		

Q14 Which technology do you use to obtain information/news from Norco College? (Check all that apply.)

Answered: 108 Skipped: 17

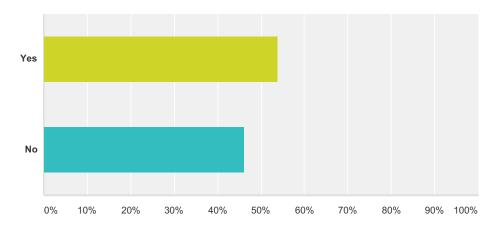


Answer Choices	Responses
Norco College website	72.22% 78
Student Email	90.74% 98
Personal E-mail	38.89% 42
Facebook	12.96% 14
Twitter	6.48% 7

Instagram	12.04%	13
WebAdvisor	54.63%	59
GradGuru	21.30%	23
Text Message	11.11%	12
Digital Signage	2.78%	3
Posters/flyers on campus	40.74%	44
None	0.00%	0
Other (please specify)	3.70%	4
Total Respondents: 108		

Q15 Are you aware that Norco College provides Lynda.com, an online technology tutorial website, FREE to students? (Video tutorials such as Photoshop, Office, ProTools, etc.)

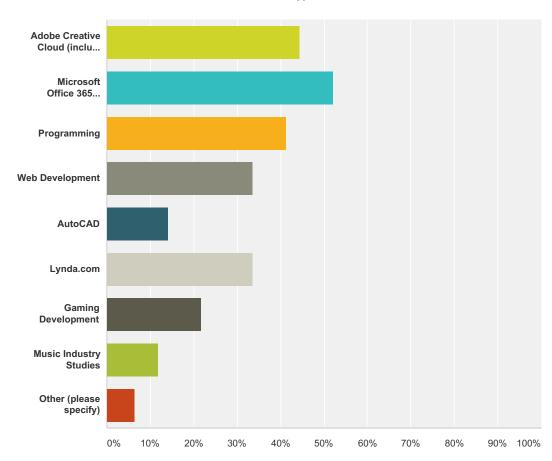
Answered: 106 Skipped: 19



Answer Choices	Responses	
Yes	53.77%	57
No	46.23%	49
Total		106

Q16 Which on-campus technology workshops would you be interested in attending? (Check all that apply.)

Answered: 92 Skipped: 33



Answer Choices		Responses	
Adobe Creative Cloud (includes Illustrator, Photoshop, InDesign, DreamWeaver, etc.)	44.57%	41	
Microsoft Office 365 (includes Excel, Word, Outlook, PowerPoint, Access, Publisher, OneDrive, Skype, etc.)	52.17%	48	
Programming	41.30%	38	
Web Development	33.70%	31	
AutoCAD	14.13%	13	
Lynda.com	33.70%	31	
Gaming Development	21.74%	20	
Music Industry Studies	11.96%	11	
Other (please specify)	6.52%	6	
otal Respondents: 92			

Q17 Any additional comments/questions about technology resources at Norco College?

Answered: 21 Skipped: 104