COMPLETION INITIATIVE 2.0 SUMMIT

.....

NORCO COLLEGE

FRIDAY, FEBRUARY 2, 2018

9AM - 3PM HUM 111

FLEX CREDIT

AVAILABLE




WELCOME ALL

COMPLETION INITIATIVE

✓ Only 9.8% of first time students complete a degree or certificate in four years.

 ✓ African Americans, African American males, Hispanics, parttime students, older students are lowest performing across all metrics.

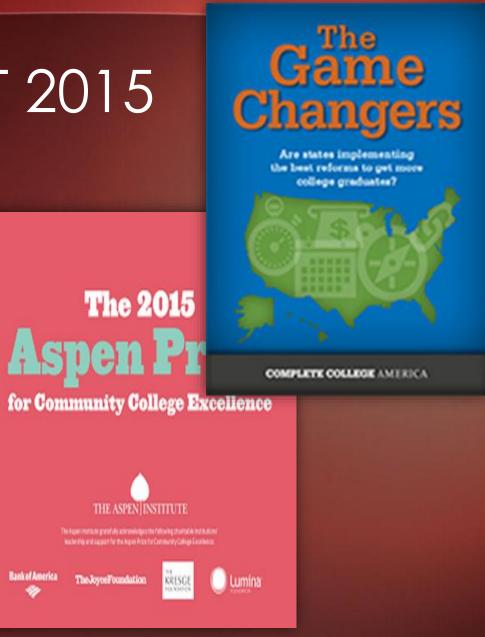


2-DAY SUMMER SUMMIT 2015

Aspen Prize Winning Schools recognize exceptional outcomes in: student learning certificate and degree completion employment and earnings high levels of access and success for minority and low-income students

Game Changers recognized measurable results with:

Performance Funding Corequisite Remediation Full-Time is Fifteen Structured Schedules Guided Pathways to Success



TWO DAYS FIVE TAKE A-WAYS

□ Clear & Directed Pathways Meta Majors Faculty Advisement Models □ Linking College to Careers Student Ambassador/Care



2016-2017 THE WORK BEGINS ON IMPLEMENTATION OF ALL FIVE AREAS

- ✓ Completion Initiative Workgroup
- Awarded a Guided Pathways Grant
- California Guided
 Pathways School

✓ State Chancellor's Office Guided Pathways SCHOOL OF Arts & Humanities

SCHOOL OF Business & Management


SCHOOL OF Social & Behavioral Studies

SCHOOL OF Science, Technology, Engineering & Mathematics

BUILDING PATHWAYS AND STUDENT SUCCESS TEAMS

Each of the Four Schools Has...

- Dedicated Counselors
- Faculty Leads
- Peer Mentors
- Faculty Advisors
- Career-based Infographics
- ADT Pathways
- ✓ AOE Pathways
- CTE Pathways
- ✓ School Trailheads (spring 2018)
- ✓ EduNav (spring 2018)



www.norcocollege.edu/schools

Associate Degree

4.0 3.0 3.0

5.0 3.0

4.0 3.0

3.0 3.0

3.0 Total Units: 16.0

> 3.0 8.0

Units

3.0 4.0

Total Units: 15.0

Total Units: 13.0

ELECTIVE GROUP/LIST B 3.0 ELECTIVE GROUP/LIST A 3.0 HIS 6/7/14/31/34

ADT

Total Units: 16.0 Units

ENGL 14


AREA 82

STATEWIDE ALIGNMENT



2015 Launch





Closing the achievement gap
 Increasing degree &
 certificate completion

 Decreasing time for completion for students

Intentionally designed experience to help <u>all</u> students succeed

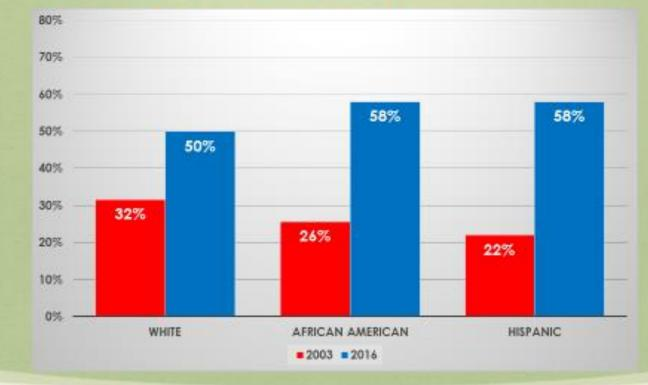




NATIONAL CENTER FOR INQUIRY & IMPROVEMENT

www.inquiry2improvement.com

Graduation Rates by Race/Ethnicity -Georgia State University

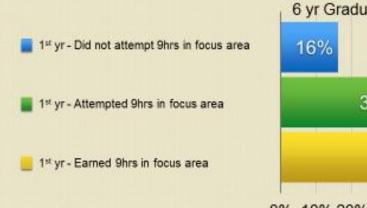




www.inguiry2improvement.com

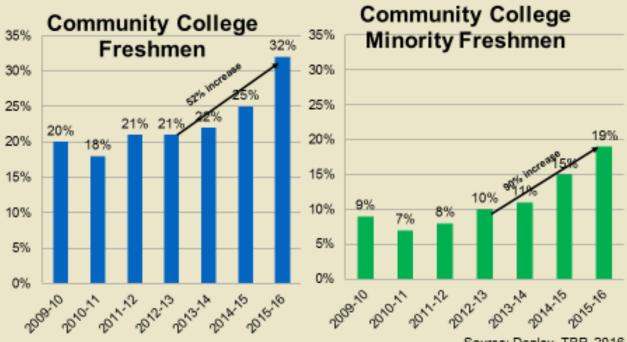
Tennessee Community Colleges GPS

Community College Graduation Rates



6 yr Graduation Rates 34% 40% 0% 10% 20% 30% 40% 50%

Incoming Freshmen Who Successfully Completed at Least 9 hours in Their Focus Area During Their 1st Academic Year



Source: Denley, TBR, 2016

TENNESSEE BOARD OF REGENTS

Since 2013...

Community College 3yr Graduation Rate

142%

www.tn.gov/thec



University

Since 2013...

Community College 3yr Graduation Rate

188%

University 4yr Graduation Rate

151%

Under-represented Minority Students

www.tn.gov/thec



Tennessee Community

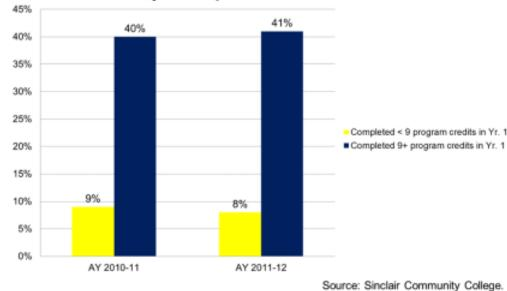
Colleges GPS

Sinclair Community College (Ohio)

COMMUNITY COLLEGE RESEARCH CENTER

Promising Evidence from Ohio

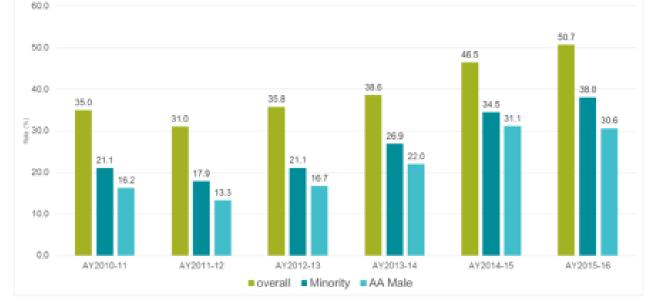
Sinclair CC 6-year Completion Rate: Fall Term New Students




COMMUNITY COLLEGE RESEARCH CENTER.

Promising Evidence from Ohio

Percentage of students who completed at least nine credit hours in a program declared in their first year – Sinclair Community College



Source: Sinclair Community College.



LCCC Before & After Guided Pathways

Cafeteria Model Prior to 2012-13

- Student applies
- Assess & enrolls in upper level DE needs addition term for more DE math
- May meet briefly w/Advisor for registration (not required)
- No major defined declares AA to get Financial Aid
- Struggles in DE math & repeats basic Algebra before enrolling in Intermediate Algebra
- Repeats Intermediate Algebra
- Self-advises & registers for career/technical courses not knowing they will not transfer
- After 2+ years of taking scattered coursework, checks in with Advisor
- Hasn't taken economics or accounting or appropriate math & needs 30 more hours
- More wasted time and money
- Life happens as well as frustration with needing more courses – student drops out before completing

Current Model Incremental after 2012-13

- Student applies
- Student is contacted & given info to prepare for next steps in the process
- Student attends mandatory orientation including completion of College Student Inventory
- · Attends Mandatory meeting with Advisor
- Career discussion (referral if needed)
- Non-cognitive factors from CSI discussed along with assessment results
- Interventions for possible issues are identified early & acted upon
- Advisor & student map out courses together for current term & map out plan for future based on major & transfer institution
- Advisor remains with student throughout career (academic knowledge, support, & encouragement)
- * Frequent advisor check-ins are encouraged & welcomed
- Student places in accelerated DE courses reducing the "leaky pipeline" to completion
- Advisor tools (Inspire for Advisor) informs caseload of student progression or warning when help is needed most
- · Positive nudges from Advisor along the way
- More students progress through DE and complete their program

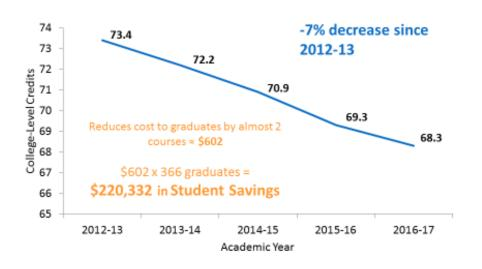
Lorain County Community College (Ohio)



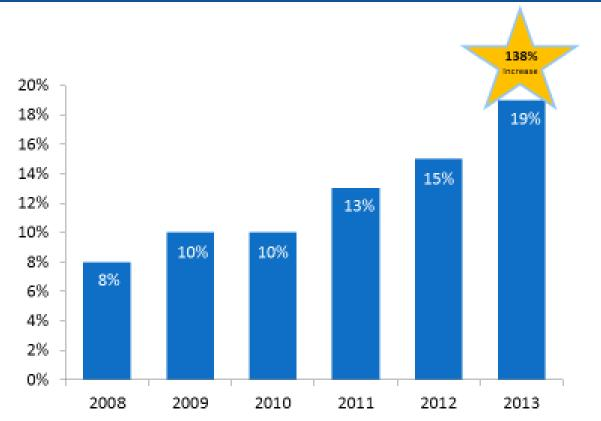
www.inguiry2improvement.com

Lorain County Community College (Ohio)

Decreased Credits to Degree



^{138%} Increase IPEDS First time, Full Time Graduation Rate 2008 to 2013 Cohorts (3 year grad rate)



Note: First Associate degree completers within 4 years with 15 or fewer transfer-in credits

Redesigning America's Community Colleges

A CLEARER PATH TO STUDENT SUCCESS

Thomas R. Bailey Shanna Smith Jangars Davis Jenkins

A Clearer Path to Student Success

ABOUT GUIDED PATHWAYS

The Guided Pathways framework creates a <u>highly structured approach</u> to student success that:



Provides all students with a set of clear coursetaking patterns that promotes better enrollment decisions and prepares students for future success.



Integrates support services in ways that make it easier for students to get the help they need during every step of their community college experience

FOUR PILLARS OF GUIDED PATHWAYS

Clarify the Path

Create Clear Curricular Pathways to Employment and Further Education Help Students Choose and Enter Their Pathway

Enter

the

Path

Stay on the Path

Help Students Stay on Their Path Ensure Learning



Follow Through, and Ensure that Better Practices are Providing Improved Student Results.

SIMULTANEOUS CALIFORNIA EFFORTS

Guided Pathways: AACC Projects

30+ colleges participating nationally

Competitive process

Guided by national leaders with guided pathways efforts CA Guided Pathways: Demonstration Project

20 colleges in California participating

Competitive process

Paid to participate

One year of intensive support


California Community Colleges Guided Pathways

Eligible participation for all 114 colleges

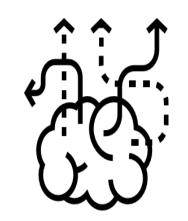
Requirements for participation, regardless of previous GP affiliation

Five years of support by CCCCO and partners

CCC GUIDED PATHWAYS GEARING UP FOR IMPLEMENTATION









Self- IEPI Assessment Workshop

Multi-Year Work Plan

Funding Allocation



CCC GUIDED PATHWAYS OVERVIEW OF FUNDING

- Initial funding in April 2018
- Five years total to spend the allocations
- 25% of total allocation in the first year
- Spending guidelines with allocations in April

CCC GUIDED PATHWAYS NORCO COLLEGE'S 5-YEAR ALLOCATION



*Allocation will increase if not all 114 California Community Colleges participate

GUIDED PATHWAYS

NOT JUST SOMETHING NEW – ORGANIZING WHAT WE DO AROUND A FRAMEWORK

LOOK AT ALL WE HAVE DONE!



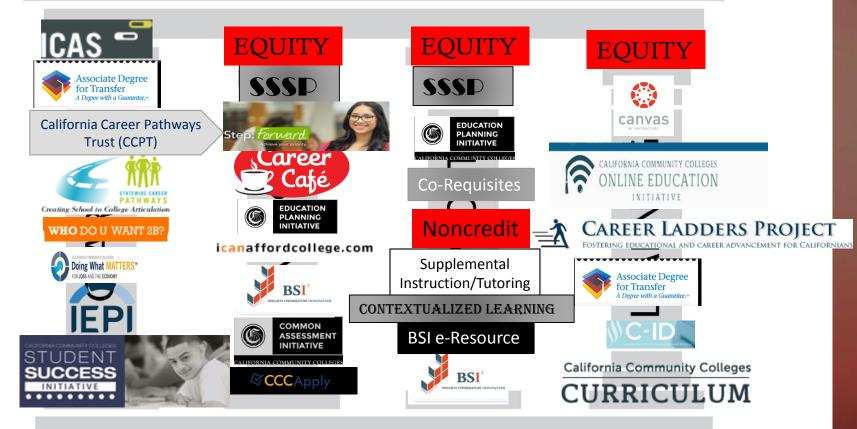
Four Pillars of Pathways

Clarify the Path	Enter the Path	Stay on the Path	Ensure Learning
Ŭ	Ξ	Sto	Ê



Equity, Social Mobility, Economic Health for All Students

Four Pillars of Pathways



Equity, Social Mobility, Economic Health for All Students



COMPLETION INITIATIVE 2.0 SUMMIT GOALS

Participants will be able to:

- Describe Norco College's Completion Initiative (CI) efforts
- Explain the relationship between Norco's CI efforts and state initiatives
- Recognize Norco College's CI accomplishments within the guided pathways framework
- Identify themselves within the guided pathways framework at Norco College
- Create future School-based activities



ERICK TORRES

SCHOOL OF STEM PEER MENTOR BIOCHEMISTRY TRANSFER – FALL 2018 CAL POLY POMONA, SLO, OR CSULB SERVED AS TUTOR AND STEM SCHOLAR

PILLAR ACTIVITY #1

FOUR PILLARS OF GUIDED PATHWAYS

Clarify the Path

Create Clear Curricular Pathways to Employment and Further Education Help Students Choose and Enter Their Pathway

Enter

the

Path

Stay on the Path

Help Students Stay on Their Path Ensure Learning



Follow Through, and Ensure that Better Practices are Providing Improved Student Results.

PILLAR ACTIVITY QUESTIONS



- 1. In your role at Norco College, with what institutional barriers have you seen students struggle?
- 2. In your current role at Norco College, how do you support the Four Pillars of Guided Pathways?
- 3. What are some new ways you might be able to support the Four Pillars of Guided Pathways?

SCHOOL ACTIVITY #2

SCHOOL ACTIVITY QUESTIONS

EGE	SCHOOL OF
COLLI	Arts &
SCO O	
NOI	Humanities

SCHOOL OF Social & Behavioral Studies

SCHOOL OF Business & Management SCHOOL OF Science, Technology, Engineering & Mathematics

- 1. Clarify the path how do we start with the end in mind for transfer and career?
- 2. Enter the path how can we broaden & enhance career exploration to give students the best start?
- 3. Stay on the path how do we support students on the path and/or make their education relevant?
- 4. Ensure learning how can we produce a highly skilled and knowledgeable workforce through enriched student learning?

SCHOOL ACTIVITY #2 REPORT OUT

NEXT STEPS

NORCO COLLEGE

Completion Initiative Workgroup Meetings 2017-2018



All workgroup meetings are the 1st Tuesday in fall and spring in ST107 from 2:00 - 4:00 pm

Fall 2017	Spring 2018	
September 5	March 6	
October 3	April 3	
November 7	May 1	
December 5	June 5	

EVALUATION